MDES

MISSISSIPPI DEPARTMENT of EMPLOYMENT SECURITY

Helping Mississippians Getjobs

Stall and and

2018 Annual Report

STATE FISCAL YEAR 2018 JULY 1, 2017 THROUGH JUNE 30, 2018



MISSISSIPPI DEPARTMENT of EMPLOYMENT SECURITY

Office of the Governor

I have the honor to submit the 2018 annual report for the Mississippi Department of Employment Security (MDES). This report highlights the agency efforts to implement programs and provide services that exceed the expectations for *Helping Mississippians Get Jobs*.

MDES continued to achieve success implementing Workforce Innovation and Opportunity Act (WIOA) strategies this year through partnerships. WIN Job Centers partnered with Local Workforce Areas to reach out to businesses to find skilled Mississippians for their open jobs. Our Office of Job Connections worked with the Mississippi Department of Human Services to help families receiving Temporary Aid to Needy Families (TANF) with training and employment needs.

Last year, MDES continued its efforts on behalf of the Mississippi Apprenticeship Program (MAP). Since its inception, the program has exceeded its goals of increasing the number of registered apprenticeships in the state, increasing the number of businesses engaged in the registered apprenticeship program, and expanding the number of registered apprenticeships available to Mississippians looking for better opportunities.

During the past year, Mississippi recorded historically high numbers of jobs available, and historically low unemployment levels in the state. This past year, 26,316 employers submitted 143,457 job orders to MDES. We served 127,195 people through our WIN Job Centers and 57,414 through our self-serve systems.

MDES continues to be a good steward of the Unemployment Insurance Trust Fund. Mississippi has one of the most solvent UI Trust Funds in the nation.

Mississippi was the first state to deploy a multi-tenant Unemployment Insurance (UI) system to the cloud. Mississippi also launched its UI Tax system and Maine's UI benefits system to the cloud, making it the first consortium to put UI benefits systems into operation for two states. In addition, MDES migrated its outdated mainframe system to an updated cloud solution.

All the programs and services delivered within our WIN Job Centers, through our WIOA partnerships, or through our advanced technology systems are designed to provide Mississippi employers with the tools necessary to find and hire skilled workers or to prepare individuals to enter the workforce.

MDES will continue to advance technology, reduce costs, increase efficiency and keep Helping Mississippians Get Jobs.

Mark Henry Executive Director

MISSISSIPPI DEPARTMENT OF EMPLOYMENT SECURITY 2018 ANNUAL REPORT

STATE FISCAL YEAR 2018

JULY 1, 2017 THROUGH JUNE 30, 2018

CONTENTS

From the Executive Director	

YEAR IN REVIEW

Ξx	ecutive Summary	. 2
20-	18 Highlights of Activities	. 3
	Local Workforce Development Areas and WIN Job Centers	. 3
	Mississippi's Employment Situation FY2018	. 5
	WIOA Implementation Continues in Mississippi	. 8
	Workforce Data Quality Initiative	. 8
	Sector Strategy	. 9
	Mississippi Apprenticeship Program	. 9
	Reemployment Assistance Benefits Program	10
	Job Connections	11
	Services to Veterans	11
	Technology Support and Innovation	12
	ReEmployMS formerly ACCESS MS move to the Cloud Hosted Solution.	12
	Mainframe to Cloud hosted Solution	
	Printing & Mailing process streamlined	12
	Information Technology (IT)	12

ACCOUNTABILITY

Funding and Expenditures	.13
Performance Measures	. 14
Unemployment Insurance	. 15
Core Measures	. 15
Unemployment Insurance Performs Core Measures	. 15
Fraud Prevention	. 16
Unemployment Insurance Activities	. 16
Work Opportunity Tax Credit	. 19
Individual Training Accounts Summary	.20
Local Workforce Development Areas Individual Training Accounts	.25
Individual Training Accounts by Local Workforce Development Area	.31
Delta Individual Training Accounts	.31
MS Partnership Individual Training Accounts	.32
Southcentral Mississippi Works Individual Training Accounts	.34
Twin Districts Individual Training Accounts.	.36
Individual Training Account Types and Participants	.38
Individual Training Account Course Listing	.39
Basic, Individualized, & Training Services by Service Provider	.41
Performance Indicators	.45

©2018 Mississippi Department of Employment Security

EXECUTIVE SUMMARY

This report provides an overview of the Mississippi Department of Employment Security's (MDES) accomplishments for Fiscal Year 2018 and it explains why MDES is an essential agency dedicated to "Helping Mississippians Get Jobs."



AT A GLANCE

NUMBER OF EMPLOYERS Placing Job Orders	26,316
NUMBER OF JOB ORDERS RECEIVED	143,457
JOB OPENINGS Received	274,361

This past year, MDES has contributed to the economic growth and stability of our state by providing vital employment services to Mississippi residents and employers. We are meeting the needs of our workforce through partner services, analyzing and disseminating actionable Labor Market Information and administering Unemployment Insurance programs geared to help participants return to work sooner. As we continue to maximize our technology and innovation resources for more reliable, faster service offerings, the results have shown great reductions of considerable costs.

Also, in this fiscal year, Mississippi experienced historically low unemployment rates, a record number of people employed, and we approached the all-time low for the number of people unemployed. The information below provides a snapshot into the services of MDES. **WIN Job Centers,** the local one-stop offices of the state, partnered with the Local Workforce Areas by reaching out to the business community to match employers with skilled workers. From our employment area, in FY-2018, we received 274,361 new job openings, an increase of 27% over FY-2017, and the number of employers placing job orders totaled 26,316 for FY 2018.

Partner Services: The Workforce Innovative Opportunity Act's partnerships have grown substantially from 2017. Three grants have been provided to MS. The USAGrant for the MS Apprenticeship Program, the Reemployment and System Integration and the Workforce Data Quality Initiative grants have made it possible for the state to create a data hub, aligning partner services for participants, and we have the Workforce Data Quality Initiative (WDQI) supergrant from USDOL that connects the State Longitudinal Data System (SLDS) known as LifeTracks.

MDES Office of ReEmployment Assistance

provides programs to Mississippians. The *NextJob* is one of these programs that provides online job search. It delivers an online series of training modules expanding job search skills and expediting advantages for the formerly incarcerated, taking an intuitive approach by starting the job searches before release. This report highlights the Mississippi Department of Corrections, showing how the MS Works System links from inside the prison. A success story in detail is explained in this report.

MDES' Office of Technology Support and

Innovation continues to pioneer. MDES became the 1st ever consortium system in the nation and has since streamlined Unemployment Insurance via online services with Maine, Rhode Island, and Connecticut. This vision which is now a reality is known as *ReEmployUSA* and is cloud based. Please read in detail about the many services and programs MDES provides to the citizens of the great state, Mississippi. **Delta Workforce**

Southcentral

Mississippi Works

Workforce

Development Area

YEAR IN REVIEW

2018 HIGHLIGHTS OF ACTIVITIES

Job Center

AmericanJobCenter

Local Workforce Development Areas and WIN Job Centers

Combining federal, state, and community workforce programs and services, the Workforce Investment Network (WIN) in Mississippi creates a system that is both convenient and user-friendly. A comprehensive network of WIN Job Centers is located throughout the state.

The centers offer a variety of employment services to ensure all job seekers have the resources and tools needed to secure gainful employment. The services include job placement assistance, referral to training, priority of service for veterans, career counseling, and referrals to many other workforce partner programs. WIN Job Centers reach out to the business community to match employers with the skilled workers they need to compete in the global economy.



Gulfport

*

Hancock

County *

Pascagoula

 \star

Mississippi Partnership Workforce Development Area

Twin Districts Workforce **Development Area**

+ Full-Time WIN Job Centers



YEAR IN REVIEW

Amory

662-256-2618 and 662-256-5617 1619 Highland Drive P.O. Box 415 Amory, MS 38821-0415

Batesville

662-563-7318 103 Woodland Road #16 P.O. Box 1511 Batesville, MS 38606-1511

Brookhaven

601-833-3511 545 Brookway Blvd. P.O. Box 790 Brookhaven, MS 39602-0790

Calhoun County

662-412-3170 237 S. Murphree Street Pittsboro, MS 38951

Carthage

601-267-9282 202 C.O. Brooks St. Carthage, MS 39051-4262

Clarksdale

662-624-9001 236 Sharkey Ave., 3rd floor Federal Building P.O. Box 640 Clarksdale, MS 38614-0640

Cleveland

662-843-2704 119 N. Commerce Ave. P.O. Box 1750 Cleveland, MS 38732-1750

Columbia

601-736-2628 1111 Highway 98 Columbia, MS 39429-3701

Corinth

662-696-2336 2759 S. Harper Road Corinth, MS 38834-2050 **DeSoto County** 662-404-6030 5847 Getwell Road Building B, Suite 3 Southaven, MS 38672

Forest

601-469-2851 536 Deer Field Drive Forest, MS 39074-6005

Greenville 662-332-8101 Delta Plaza Shopping Center 800 Martin Luther King Blvd., Suite C54 P.O. Box 5279 Greenville, MS 38704-5279

Greenwood 662-459-4600 812 W. Park Ave. P.O. Box 554 Greenwood, MS 38935-0554

Grenada 662-226-2911 1229-A Sunset Drive Grenada, MS 38901

Gulfport 228-897-6900 10162 Southpark Drive P.O. Box 2849 Gulfport, MS 39505-2849

Hancock County 228-466-5425 856 Hwy 90 Suite D Bay St Louis, MS 39520

Hattiesburg 601-584-1202 1911 Arcadia Street Hattiesburg, MS 39401-5428

Houston 662-456-1561 210 S. Monroe St. Houston, MS 38851 Indianola 662-887-2502 226 N. Martin Luther King Drive P.O. Box 963 Indianola, MS 38751-0963

luka 662-423-9231 1107 Maria Lane luka, MS 38852-1120

Jackson 601-321-7931 5959 I-55 N, Frontage Road, Suite C Jackson, MS 39213

Laurel 601-399-4000 2139 Highway 15 N, Suite D Laurel, MS 39440

Lexington 662-834-2426 303 Yazoo Street Lexington, MS 39095

Louisville 662-773-5051 790 N. Court Ave. Louisville, MS 39339-2059

Madison County 601-859-7609 152 Watford Parkway Drive P.O. Box 450 Canton, MS 39046-0450

Marshall County 662-838-3805 227 Hwy 309 S Byhalia, MS 38611

Mayhew 662-243-1751 8731 South Frontage Rd Mayhew, MS 39753 McComb 601-684-4421 1002 Warren Krout Road P.O. Box 1306 McComb, MS 39648

Mendenhall 601-847-1322 150 W. Court Ave. Mendenhall, MS 39114-3550

Meridian 601-553-9511 2000 Highway 19 N Meridian, MS 39307-4906

Natchez 601-442-0243 107 Colonel John Pitchford Parkway P.O. Box 810 Natchez, MS 39121-0810

New Albany 662-692-1502 and 662-692-1501 301 North St. New Albany, MS 38652

Newton 601-683-2021 107 Adams St. Newton, MS 39345-2642

Oxford 662-234-3231 204 Colonnade Cove, Suite 1 Oxford, MS 38655-5407

Pascagoula 228-762-4713 1604 Denny Ave. P.O. Box 1058 Pascagoula, MS 39568-1058

Pearl 601-321-5441 212 Saint Paul St. Pearl, MS 39208-5134 Philadelphia 601-389-3431 1016 Saxon Airport Road Philadelphia, MS 39350

Picayune 601-798-3472 2005 Wildwood Road Picayune, MS 39466

Pontotoc 662-407-1226 316 Coffee Street Pontotoc, MS 38863

Tate County 662-562-3351 NW Community College 4975 Highway 51 N Senatobia, MS 38668

Tupelo 662-842-4371 and 662-407-1213 3200 Adams Farm Road, Suite 4 Belden, MS 38826

Tylertown 601-222-2161 200 Ball Ave., Courthouse Tylertown, MS 39667-2170

Vicksburg 601-638-1452 1625 Monroe Street Vicksburg, MS 39180

West Point 662-243-2647 1899 East TVA Rd West Point, MS 39773

WIN Job Center locations are subject to change. Some locations are part-time offices. A complete listing of offices and their hours can be found online at mdes.ms.gov

YEAR IN REVIEW

MISSISSIPPI'S EMPLOYMENT SITUATION FY2018

AUGUST 18, 2017

July Jobs Number Highest Since May 2008.

Mississippi's seasonally adjusted unemployment rate was 5.2% in July.

Mississippi's seasonally adjusted unemployment rate was 5.2% in July, which is twotenths of a percentage point higher than a month earlier in June when the rate was 5.0% but is seven-tenths of a percentage point lower than a year ago in July 2016, when the rate was 5.9%.

The number of people working in Mississippi decreased in July by 9,800 to 1,221,400. For the year since July 2016 employment in our state posted an increase of 16,900.

The number of unemployed Mississippians increased in July by 2,000 to 67,300. Over the year since June 2016, the number of Mississippians without jobs fell by 7,800.

SEPTEMBER 15, 2017

Number of Jobs Remains Steady but Unemployment Rate Rises.

Mississippi's seasonally adjusted unemployment rate was 5.3% in August.

This is one-tenth of a percentage point higher than a month earlier in July and half of a percentage point lower than a year ago in August 2016, when the rate was 5.8%.

The number of people working in Mississippi decreased in August by 6,700 to 1,214,900. For the year since August 2016, employment in our state increased by 8,600.

The number of unemployed Mississippians increased in August by 800 to 68,200. Over the year since August 2016, the number of Mississippians without jobs fell by 6,100.

OCTOBER 20, 2017

Number of Jobs Increases and Unemployment Rate Falls.

Mississippi's seasonally adjusted unemployment rate fell to 5.2% in September.

This is one-tenth of a percentage point lower than a month earlier in August and half of a percentage point lower than a year ago in September 2016, when the rate was 5.7%.

The number of people working in Mississippi decreased in September by 2,500 to 1,212,200. However, for the year since September 2016, employment in our state increased by 3,900.

The number of unemployed Mississippians fell by 2,300 in September to 66,000. Over the year since September 2016, the number of Mississippians without jobs decreased by 7,500.

NOVEMBER 17, 2017

Unemployment Rate Falls and Number of Jobs Increases.

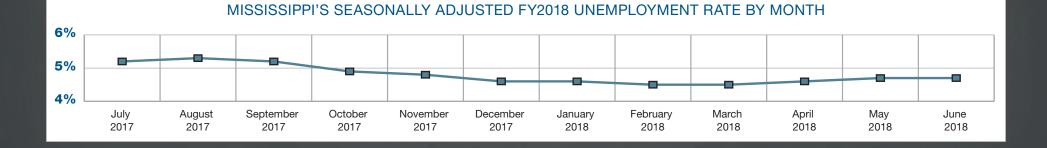
Mississippi's unemployment rate fell in October 2017 to 4.9%.

This number tied with the May 2017 rate as the lowest level of unemployment ever recorded in Mississippi.

The number of people working in Mississippi decreased in October by 2,100 to 1,209,500. For the year since October 2016, employment in our state decreased by 500.

The number of unemployed Mississippians fell by 3,500 in October to 62,500, which is the lowest number of Mississippians without jobs since October 1979.

Over the year since October 2016, the number of unemployed Mississippians decreased by 10,100.



DECEMBER 22, 2017

Unemployment Rate Falls to Historic Low and Number of Jobs Increases.

Mississippi's unemployment rate fell in November 2017 to 4.8%.

This is the lowest level of unemployment ever recorded in Mississippi.

The November rate is one-tenth of a percentage point lower than a month earlier in October and eight-tenths of a percentage point lower than a year ago in November 2016, when the rate was 5.6%.

The number of people working in Mississippi rose in November by 2,100 to 1,211,800. For the year since November 2016, employment in our state increased by 500.

The number of unemployed Mississippians fell by 1,800 in November to 60,800, which is the lowest number of Mississippians without jobs since September 1979.

Over the year since November 2016, the number of unemployed Mississippians decreased by 11,000.

JANUARY 23, 2018

Unemployment Rate Falls to Historic Low and Number of Jobs Rises to Historic High.

Mississippi's unemployment rate fell in December 2017 to 4.6%, which is the lowest level of unemployment ever recorded in Mississippi.

The December rate is twotenths of a percentage point lower than a month earlier in November and nine-tenths of a percentage point lower than a year ago in December 2016, when the rate was 5.5%.

The number of people working in Mississippi rose in December by 1,700 to 1,213,600. For the year since December 2016, employment in our state increased by 1,200.

The number of unemployed Mississippians fell by 2,700 in December to 58,100, which is the lowest number of Mississippians without jobs since August 1979.

Over the year since December 2016, the number of unemployed Mississippians decreased by 13,000.

MARCH 6, 2018

Unemployment Rate Falls to Historic Low and Number of Jobs Rises to Historic High.

Mississippi's unemployment rate fell in January 2018 to 4.6%, which is the lowest level of unemployment ever recorded in Mississippi.

The January rate is two-tenths of a percentage point lower than a month earlier in December 2017 and eight-tenths of a percentage point lower than a year ago in January 2017, when the rate was 5.4%.

The number of people working in Mississippi rose in January by 100 to 1,216,700. For the year since January 2017, employment in our state increased by 3,900.

The number of unemployed Mississippians fell by 2,600 in January to 58,300, which is the lowest number of Mississippians without jobs since August 1979.

Over the year since January 2017, the number of unemployed Mississippians decreased by 11,400.

MARCH 23, 2018

For Second Month in a Row Unemployment Rate Falls to Historic Low and Number of Jobs Rises to Historic High.

Mississippi's unemployment rate fell in February 2018 to 4.5%, which is the lowest level of unemployment ever recorded in Mississippi.

The February rate is one-tenth of a percentage point lower than a month earlier in January 2018 and nine-tenths of a percentage point lower than a year ago in February 2017, when the rate was 5.4%.

The number of people working in Mississippi fell in February by 100 to 1,216,400. For the year since February 2017, employment in our state increased by 2,800.

The number of unemployed Mississippians fell by 600 in February to 57,700, which is the lowest number of Mississippians without jobs since July 1979.

Over the year since February 2017, the number of unemployed Mississippians decreased by 11,300.

APRIL 20, 2018

Unemployment Rate Remains at Historic Low and Number of Jobs Rises to Historic High.

Mississippi's unemployment rate in March 2018 was 4.5%, tying the rate last month in February as the lowest level of unemployment ever recorded in Mississippi.

The March rate is eight-tenths of a percentage point lower than a year ago in March 2017, when the rate was 5.3%.

The number of people working in Mississippi fell slightly in March by 100 to 1,216,400; however, for the year since March 2017, employment in our state increased by 2,200.

The number of unemployed Mississippians fell by 400 in March to 57,300, which is the lowest number of Mississippians without jobs since July 1979.

Over the year since March 2017, the number of unemployed Mississippians decreased by 11.100.

MAY 18, 2018

Unemployment Rate Near Historic Low and Number of Jobs Near Historic High.

Mississippi's unemployment rate in April 2018 was 4.6%, the second lowest level of unemployment ever recorded in Mississippi.

The April rate is one-tenth of a percentage point higher than a month earlier in March 2018, when the rate was 4.5% and seven-tenths of a percentage point lower than a year ago in April 2017, when the rate was 5.3%.

The number of unemployed Mississippians increased by 900 in April to 58,200; however, over the year since April 2017, the number of unemployed Mississippians decreased by 9,700.

Over the year since April 2017, the number of jobs in our state increased by 14,900. These numbers are based on a survey of employers. That employer survey is recognized as the most reliable indicator of job growth.

JUNE 15, 2018

Unemployment Rate Near Historic Low and Number of Jobs Near Historic High.

Mississippi's unemployment rate in May 2018 was 4.7%, the third lowest level of unemployment ever recorded in Mississippi.

The May rate is one-tenth of a percentage point higher than a month earlier in April 2018, when the rate was 4.6% and six-tenths of a percentage point lower than a year ago in May 2017, when the rate was 5.3%.

The number of people working in Mississippi rose in May by 1,600 to 1,218,700. For the year since May 2017, employment in our state increased by 4,300.

The number of unemployed Mississippians increased by 1,300 in May to 59,500; however, over the year since May 2017, the number of unemployed Mississippians decreased by 7,800.

Over the year since May 2017, the number of jobs in our state increased by 15,900. These numbers are based on a survey of employers. That employer survey is recognized as the most reliable indicator of job growth.

JULY 20, 2018

Unemployment Rate Near Historic Low and Number of Jobs at Historic High.

Mississippi's unemployment rate in June 2018 was 4.7%, the third lowest level of unemployment ever recorded in Mississippi.

The June rate is the same as a month earlier in May 2018 and five-tenths of a percentage point lower than a year ago in June 2017, when the rate was 5.2%.

Over the year since June 2017, the number of jobs in our state increased by 17,500. These job numbers are based on a survey of employers. This employer survey is recognized as the most reliable indicator of job growth.

The number of people working in Mississippi rose in June by 2,200 to 1,221,000, which is the highest number of Mississippians with jobs since June 2008.

For the year since June 2017, employment in our state increased by 6,600.

As more individuals entered the labor force, the number of unemployed Mississippians increased by 1,100 in June to 60,600; however, over the year since June 2017, the number of unemployed Mississippians decreased by 5,900.

WIOA IMPLEMENTATION CONTINUES IN MISSISSIPPI

As we continue implementation of the Mississippi Combined State Plan and plan modification, the basic strategy of our plan remains much the same in program year 2017; to meet Mississippi's workforce needs and ensure that all WIOA partner services are harmonized to help Mississippians who want to work find the training necessary to qualify for opportunity occupations that bring self-sufficiency.

A key concern of the original plan was closing the gap between the demand and supply of workers with specialized skills beyond high school. In the time since the plan's approval and implementation, it has become even clearer that filling these openings is the key to changing Mississippi's workforce landscape and keeping the state on a path to long-term, sustainable economic growth. The state's strategy to prepare Mississippians for opportunity occupations has been further developed to include a well-organized registered apprenticeship program. Using DOL's ApprenticeshipUSA grant, MDES works closely with the Mississippi Community College Board on the Mississippi Apprenticeship Program.

The Reemployment and System Integration and the Workforce Data Quality Initiative grants have made it possible for the state to create a data hub aligning partner services for participants. This hub allows WIOA partner systems to communicate to make electronic referrals and share records necessary for case management, federal reporting, and continual performance improvement dashboards.

Workforce Data Quality Initiative

Mississippi received a Workforce Data Quality Initiative (WDQI) supergrant from USDOL to connect the State Longitudinal Data System (SLDS), called LifeTracks, to the Workforce Innovation and Opportunity Act (WIOA) implementation.



The WDQI project consists of five aspects: bringing WIOA data from the multi-agency digital hub into the SLDS for research and data quality validation purposes, building three workforce/ education alignment tools (Supply / Demand Report, Workforce Training Reports, and Pathway Evaluator), building an interagency WIOA federal reporting system, building early warning dashboards that display state and federal workforce measures, and performing original research on the basis of workforce data to determine the market value of workforce credentials.

WIOA Hub: Data for Customer Service, Continuous Improvement, and Reporting

INTERAGENCY LOOKUP TABLES

- Agencies
- Programs
- Partners
- Local Centers
- Service Categories
- Services
- Assessments
- Credentials

"VERSIONED" DATA

- Participant Profile
- Participant Success Plan

WIOA CUSTOMER DATA

- Participant Service Enrollment
- Participant Score
- Participant Earned Credential
- Interagency Referral
- Participant Service Assessment

Sector Strategy

In an effort to align the local workforce development areas with the state's strategic vision for workforce, the four workforce areas in the state were charged with developing sector strategy plans by the State Workforce Investment Board (SWIB). Sector strategies can help align the state's resources with needs of business and industry, career goals of workers, and the economic goals of the state.

Engaging businesses as workforce partners, instead of just workforce system users is a key component of a successful sector strategy. Sector strategies bring together the business community, education, economic development agencies, workforce developers, training providers, and other stakeholders to address the skills needs of critical industries in a region. Sector strategies result in customized solutions to the workforce needs of employers in the industry and are a proven mechanism for meeting the needs of workers for good jobs and the needs of employers for skilled workers. Resources are identified to address the needs and fill the gaps.

The identified sectors for each area are as follows

LOCAL WORKFORCE	IDENTIFIED
DEVELOPMENT AREA	SECTORS
Delta Local Workforce	Manufacturing, Healthcare,
Development Area	and Agribusiness
Mississippi Partnership Local Workforce Development Area	Advanced Manufacturing, Healthcare, Information Technology, and Warehousing, Transportation, and Distribution
Southcentral Mississippi	Manufacturing, Healthcare,
Works Local Workforce	and Transportation /
Development Area	Distribution / Logistics
Twin Districts Local Workforce Development Area	Advanced Manufacturing, Energy and Chemicals, and Healthcare

EACH LOCAL WORKFORCE DEVELOPMENT AREA HELD NUMEROUS SECTOR STRATEGY PLANNING SESSIONS TO DEVELOP A STRATEGY THAT WOULD ACHIEVE THE FOLLOWING:

- Address skills gaps
- Reduce inefficiencies
- Provide a means to engage with industry
- Use braided funding to address needs and gaps
- Better align state programs and resources
- Meet the needs of employers with workforce solutions

Mississippi's WIOA Combined Plan vision is to create a workforce system that acts and functions as an ecosystem. The local areas created plans for their areas that will further develop that vision.

Mississippi Apprenticeship Program

The Mississippi Apprenticeship Program (MAP) is a collaborative effort among government agencies, educational institutions, private employers, and communities to promote and implement Registered Apprenticeship (RA) programs, which have been proven to help businesses grow their own skilled workforce to fill jobs and compete globally, increase the amount of skilled labor in the workforce, and boost local and state economies by helping Mississippians obtain jobs in competitive fields.

Mississippi received just over \$2 million in ApprenticeshipUSA grants from the United States Department of Labor (USDOL) to expand Registered Apprenticeships in the state.



Since receiving the grants from USDOL, Mississippi has added:

- 529 New Registered Apprentices
- 125 New Businesses Engaged Expressing Interest in the RA Program
- 5 New Registered Apprenticeship Programs
- 2 Existing Registered Apprenticeship Programs Expanded

For more information about MAP, visit the website: https://msapprenticeship.works/

REEMPLOYMENT ASSISTANCE BENEFITS PROGRAM

The Reemployment Assistance Benefits Program exists to provide temporary monetary assistance to participants who become unemployed through no fault of their own. In addition to the monetary benefits, the Office of Reemployment Assistance (ORA), in partnership with the Office of Job Connections, provides services for participants who are most likely to exhaust their benefits before becoming reemployed. An individual may collect unemployment benefits for a maximum of 26 weeks. The next few paragraphs below show positive results in assisting individuals for re-entry into the workforce.

ORA conducted a pilot project from July 1, 2017, through June 30, 2018, to compare reemployment assistance programs geared to get participants back into the workforce as soon as possible. The outcome showed participants return to work was sooner, before exhausting their unemployment assistance benefits in one program over another.

The NextJob Online Job Search Training provides an online series of training modules designed to expand job search skills and expedite participants re-entry into the workforce. NextJob provides services to participants **who are least likely** to exhaust their unemployment benefits before they find employment. Their online self-service training includes videos from employers, job seekers, and self-paced audio training modules. The modules include Quick tips, Building a Job Search Plan, Resumes, Career Direction, Visible Jobs, Hidden Jobs, Contacting Employers, the Cover Letter, the Long Resume, Interviewing, and your New Job.

The United States Department of Labor, through their grant funded Reemployment Services and Eligibility Assessments (RESEA) program, provides in-person services to assist eligible participants filing for benefits **who are veterans and non-veterans who are most likely** to exhaust benefits. The RESEA program requires participants to report in-person at a local WIN Job Center for reemployment services activities. Services include developing an individual reemployment plan, providing labor market information, identifying job skills, and the review of participants eligibility for continued receipt of benefits.

The programs will be analyzed to determine if those participants filed for fewer weeks before exhausting benefits. The average number of weeks participants filed for benefits during this period were less than the number of weeks filed during the previous twelve-month period.



= MAXIMUM NUMBER OF WEEKS THAT MAY BE PAID WHILE FILING AN UNEMPLOYMENT CLAIM.





REEMPLOYMENT SERVICES AND ELIGIBILITY ASSESSMENTS (RESEA) PROGRAM

JOB CONNECTIONS

Services to Veterans

The Mississippi Department of Corrections (MDOC) and the Mississippi Department of Employment Security (MDES), both with vested interests in increasing advantages for the formerly incarcerated, have taken an intuitive approach by starting the job searches before release.

Beyond the placement of online employment services in the prison facilities, supportive services, and recruitment of felon-friendly employers, the agencies worked together to create a pilot program by assigning an MDES employee to assist in employment efforts in MDOC's Statewide Incarcerated Veterans Program (IVP) at Central Mississippi Correctional Facility in Pearl. The IVP operates with a grant from the Department of Labor's Veteran Education and Training Program. MDES sends a specialist from the Disabled Veterans' Outreach Program (DVOP) to the IVP to work two days a week at Central Mississippi Correctional Facility providing services directly to veteran offenders to enable them to be competitive in the labor market.

The DVOP works in groups and one-on-one settings, conducts reentry classes and individual interviews to determine the veteran offender's skill levels and needs. Using the MDES MS Works link from inside the prison, the DVOP assists with job searches, tailoring resumes, and makes contact with potential employers on behalf of the veteran offender.

MDES DVOP James Chapman providing employment information to participants in the MDOC Incarcerated Veterans Program at CMCF during a reentry class.





Mr. Eneaus Polk, a disabled veteran, was unemployed and living at a local recovery center in September, 2017.

He had multiple barriers to employment. He was low income, homeless and was an ex-offender. He was looking to upgrade his work skills in order to get back into the job market so he visited the Hattiesburg WIN Job Center, Mr. Polk met with a staff member and discussed the various training classes offered. He expressed interest in taking computer classes. Due to his interest in upgrading his computer skills, he was given a WIOA Smart Start referral to Pearl River Community College (PRCC) to take free computer classes offered at the WIN Job Center. Mr. Polk began the computer classes on September 25, 2017. While in computer classes, the WIN Job Center staff talked to Mr. Polk about taking Forklift classes offered at Pearl River Community College that is funded through a pathway offered in PRCC Adult Education. He was very excited about taking the class and received his certificate for Forklift training on October 21, 2017.

While at the WIN Job Center, he attended an employer job fair and was interviewed, and subsequently hired by Carlisle Enterprises, on October 25th. He also completed his computer training on October 24, 2017. Mr. Polk felt the confidence he gained through the preemployment process and the training he received from the Hattiesburg WIN Job Center and PRCC helped him return to the job market and find stable employment with opportunities to grow. Mr. Polk recently celebrated his one-year anniversary at Carlisle Enterprises.

TECHNOLOGY SUPPORT AND INNOVATION

ReEmployMS, formerly ACCESS MS, moved to the Cloud Hosted Solution

ReEmployUSA, made up of Mississippi, Maine, Rhode Island and Connecticut, deployed the nation's first multi-tenant UI system in the cloud with the launch of Mississippi's Unemployment Insurance (UI) Benefits system online in August 2017 followed by the UI Tax system in September 2017. It also deployed Maine's UI benefits system to the cloud in December 2017 making it the first consortium system to operate a benefits system with two states in production. Plans are to deploy Maine's UI Tax system in November 2018; followed by Rhode Island and Connecticut in the future.

As a result of the consortium work, MDES was able to upgrade the ReEmployMS web component to improve end user experience, the performance of the application, and build in capability for new features as we strive to increase self-service usage.

Mainframe to Cloud hosted Solution

MDES successfully migrated its outdated mainframe services to a newer cloud hosted solution in March 2018. The financial accounting and reporting system is decades old and is in the process of being modernized. This move helped MDES mitigate the risk of being obsolete while reducing operating costs considerably.

Printing & Mailing process streamlined

MDES transferred the printing and mailing of UI benefits and tax correspondence to MPX, a third party company. This resulted in significant savings, including reduced postage, and elimination of equipment costs.

Information Technology (IT)

MDES continues to upgrade hardware and equipment for improved performance and security. The fire wall's upgrade provides more granularity and malicious traffic detection ability, and the load balancer has improved performance and security.





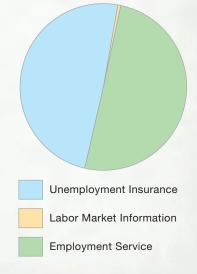
FUNDING AND EXPENDITURES

Total Expenditures by Program

Program	Personal Service	Travel	Contractual Service	Commodities	Capital Outlay other than equipment	Capital Outlay Equipment	Vehicles	Subsidies, Loans, and Grants	Total Expenditure
Employment Service	\$8,962,304.00	\$241,586.00	\$8,326,309.00	\$137,578.00	\$0.00	\$19,127.00	\$0.00	\$30,269,852.00	\$47,956,756.00
Labor Market Information	\$613,344.00	\$7,337.00	\$87,500.00	\$6,220.00	\$0.00	\$2,074.00	\$0.00	\$(10,381.00)	\$706,094.00
Unemployment Insurance	\$14,305,785.00	\$246,387.00	\$18,329,418.00	\$329,488.00	\$0.00	\$33,678.00	\$0.00	\$2,411,435.00	\$35,656,191.00
TOTAL	\$23,881,433.00	\$495,310.00	\$26,743,227.00	\$473,286.00	\$0.00	\$54,879.00	\$0.00	\$32,670,906.00	\$84,319,041.00

Source of Funding by Program

Program	Federal	State	Other	Total
Employment Service	\$47,956,756.00	\$0.00	\$0.00	\$47,956,756.00
Labor Market Information	\$706,094.00	\$0.00	\$0.00	\$706,094.00
Unemployment Insurance	\$32,342,453.00	\$0.00	\$3,313,738.00	\$35,656,191.00
TOTAL	\$81,005,303.00	\$0.00	\$3,313,738.00	\$84,319,041.00



PERFORMANCE MEASURES

NUMBER OF EMPLOYERS PLACING JOB ORDERS		
NUMBER OF CUSTOMERS		-
STAFF ASSISTED REGISTRATIONS 127,195		
SELF SERVICE REGISTRATIONS	236,885	274,361
NUMBER OF JOB ORDERS RECEIVED 143,457 27% JOB OPENINGS RECEIVED 274,361 16%		
	PY2016	PY2017

UNEMPLOYMENT INSURANCE

Core Measures

UI Core Measures	DOL Acceptable Level of Performance	MDES Performance Qtr ending 9/2017	MDES Performance Qtr ending 12/2017	MDES Performance Qtr ending 3/2018	MDES Performance Qtr ending 6/2018
First Payment Promptness	87%	82.6%	86.4%	91.2%	92.3%
Nonmonetary Determinations Time Lapse	80%	71.7%	93.7%	98.8%	98.2%
Nonmonetary Separation Quality	75%	90%	83.3%	96.7%	86.7%
Nonmonetary Nonseparation Quality	75%	96.3%	100%	96.4%	96.3%
New Employer Status Determination Time Lapse	70%	85.3%	85.5%	82.8%	89.5%
Lower Authority Appeals Quality	80%	95%	95%	100%	95%
Average Age of Pending Lower Authority Appeals	<30 days	10.2	10.8	8.2	11.2
Average Age of Pending Higher Authority Appeals	<40days	20	23.6	42.9	2.6

Unemployment Insurance Performs Core Measures

BENEFITS MEASURES

Acceptable Levels of Performance

First Payment Promptness: % of all 1st payments made within 14/21 days after the week ending date of the first compensable week in the benefit year (excludes Workshare, episodic claims such as DUA, and retroactive payments for a compensable waiting period).	>87%
Nonmonetary Determination Time Lapse: % of Nonmonetary Determinations (Separations and Nonseparations) made within 21 days of the date of detection of any nonmonetary issue that had the potential to affect the claimant's benefit rights.	>80%
Nonmonetary Determination Quality - Nonseparations: % of Nonseparation Determinations with Quality Scores equal to or greater than 95 points, based on the evaluation results of quarterly samples selected from the universe of nonseparation determinations.	>75%
Nonmonetary Determination Quality - Separations: % of Separation Determinations with Quality Scores equal to or greater than 95 points, based on the evaluation results of quarterly samples selected from the universe of separation determinations.	>75%

Fraud Prevention

Methods of Detection	#Cases Detected	Overpayment \$ Detected
Wage Crossmatch	4,806	\$2,701,651.00
Interstate Benefits Crossmatch	115	\$90,691.00
National & State Directory of New Hire	2,508	\$864,410.00
TOTAL	7,429	\$3,656,752.00



Unemployment Insurance Activities

# EMPLOYERS PAYI	NG UI TAX			55,955
UI Tax Collec	cted			\$78,528,855.59
Trust Fund B	alance			\$676,095,704.32
Transfer to W	VET Fund			\$25,462,592.40
REGULAR CLAIMS				66,768
Regular Ben	efits Paid			\$73,338,306.00
\$800,000,000 \$700,000,000 \$600,000,000 \$500,000,000 \$400,000,000 \$300,000,000 \$200,000,000 \$100,000,000 0				
0	UI Tax Collected	Trust Fund Balance	Transfer to WET Fund	Regular Benefits Paid

OVERPAYMENT MEASURE	Acceptable

Detection of Overpayments:

% of detectable, recoverable overpayments estimated by the Benefit Accuracy Measurement survey that were established for recovery.

APPEALS MEASURES

Average Age of Pending Lower Authority Appeals: The sum of the ages, in days from filing, of all pending Lower Authority Appeals divided by the number of Lower Authority Appeals.	<30 Days
Average Age of Pending Higher Authority Appeals: The sum of the ages, in days from filing, of all pending Higher Authority Appeals divided by the number of Higher Authority Appeals.	<40 Days
Lower Authority Appeals Quality: % of Lower Authority Appeals with Quality Scores equal to or greater than 85% of potential points, based on the evaluation results of quarterly samples selected from the universe of lower authority benefit appeal hearings.	>80%

TAX MEASURES

Acceptable Levels of Performance

New Employer Status Determinations Time Lapse: % of New Employer Status Determinations made within 90 days of the last day in the quarter in which the business became liable.	>70%
Tax Quality:	No more than 3 tax functions failing TPS in any year
Tax Performance System (TPS) assessment of the accuracy and completeness of the tax program determined by scoring, on a pass/fail basis, samples of the 13 tax functions.	No single tax function failing for 3 consecutive years

Acceptable Levels of Performance

≥50% and <95% of detectable/ recoverable overpayments are established for recovery

Acceptable Levels of Performance

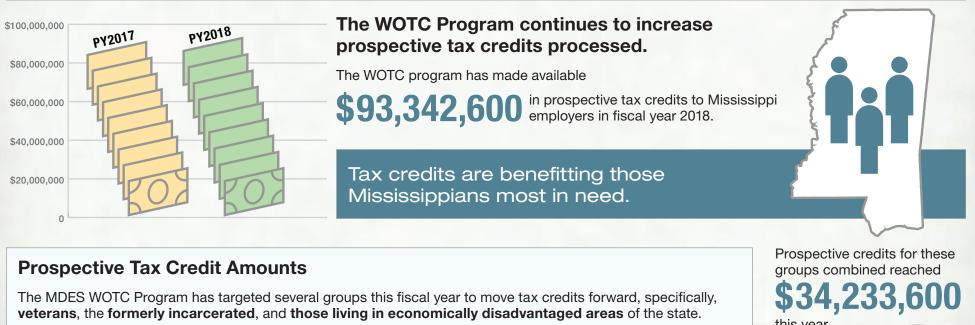
REEMPLOYMENT MEASURE	Acceptable Levels of Performance
Facilitate Reemployment: % of UI claimants who are reemployed within the quarter following the quarter in which they received their first UI payment.	>57.94%

* Mississippi's Acceptable Level of Performance >57.94% for Calendar Year 2014. Note: This is based on the percentage of UI claimants who received a first payment in a calendar quarter who are reemployed in the subsequent quarter.

SECRETARY STANDARDS IN REGULATION	Performance Criteria
First Payment Promptness: % of Intrastate UI 1st Payments (full weeks only) made within 14/21 days after the week ending date of the first compensable week in the benefit year.	>87%
First Payment Promptness: % of Intrastate UI 1st Payments (full weeks only) made within 35 days after the week ending date of the first compensable week in the benefit year.	>93%
First Payment Promptness: % of Interstate UI 1st Payments (full weeks only) made within 14/21 days after the week ending date of the first compensable week in the benefit year.	>70%
First Payment Promptness: % of Interstate UI 1st Payments (full weeks only) made within 35 days after the week ending date of the first compensable week in the benefit year.	>78%
Lower Authority Appeals: % of Lower Authority Appeals decided within 30 days of filing.	>60%
% of Lower Authority Appeals decided within 45 days of filing.	>80%

WORK OPPORTUNITY TAX CREDIT

FY 2018 Statistical Report for July 1, 2017 - June 30, 2018







INDIVIDUAL TRAINING ACCOUNTS SUMMARY

Provider Name	Course/Major Description	Total Participants Trained	Total Budgeted Amount	Total Amount Per Provider	Cost per Participants
Accelerated Dental Assisting Academy	Health Related Occupations	3	\$8,700.00	\$8,700.00	\$2,900.00
Ace Training Center, Inc.	Truck Driving	107	\$381,400.00	\$381,400.00	\$3,564.49
Alcorn State University School of Nursing	Health Related Occupations	12	\$31,620.19	\$31,620.19	\$2,635.02
Bevill State Community College	Health Related Occupations	2	\$6,000.00	\$6,000.00	\$3,000.00
	Health Related Occupations	20	\$40,259.82	¢ 47 750 00	¢0.070.01
Coahoma Community College	Truck Driving	3	\$7,500.00	\$47,759.82	\$2,076.51
	Automotive Occupations	1	\$2,095.00		\$1,525.27
Copiah-Lincoln Community College	Health Related Occupations	21	\$36,602.91	\$50,333.91	
	Truck Driving	1	\$1,686.00		
	Welding Occupations	10	\$9,950.00		
CRW Truck Driving Training School	Truck Driving	41	\$140,200.00	\$140,200.00	\$3,419.51
	Academic Classes	68	\$143,470.82		\$2,129.08
	Business Occupations	24	\$52,772.46		
Delta State University	Computer Occupations	7	\$17,769.24	\$298,071.55	
	Forestry/Park Management	1	\$1,297.15		
	Health Related Occupations	40	\$82,761.88		
	Automotive Occupations	1	\$1,395.00		
East Central Community College	Health Related Occupations	42	\$55,170.86		
	Production Machine Occ.	1	\$987.00	\$93,885.86	\$1,591.29
	Service Occupations	2	\$3,833.00		
	Truck Driving	13	\$32,500.00		

Provider Name	Course/Major Description	Total Participants Trained	Total Budgeted Amount	Total Amount Per Provider	Cost per Participants
	Automotive Occupations	4	\$5,284.00		
	Building & Construction Trades	1	\$360.00		
	Computer Occupations	1	\$3,000.00		
	Electrical Occupations	1	\$1,500.00		
	Health Related Occupations	21	\$20,250.00	¢00.001.55	¢1 100 10
East Mississippi Community College	Maintenance Occupations	3	\$5,725.00	\$80,891.55	\$1,108.10
	Manufacturing	21	\$17,775.00		
	Production Machine Occ.	6	\$8,797.55		
	Truck Driving	10	\$16,200.00		
	Welding Occupations	5	\$2,000.00		
Healing Touch Career College dba Institute of Health and Technology	Health Related Occupations	1	\$5,821.00	\$5,821.00	\$5,821.00
	Automotive Occupations	5	\$5,782.04		
	Business Occupations	3	\$5,179.50		
	Health Related Occupations	24	\$50,856.14		
Hinds Community College	Maintenance Occupations	9	\$17,380.91	\$294,761.82	\$1,593.31
	Miscellaneous Occupations	138	\$206,659.15		
	Service Occupations	4	\$5,683.70		
	Welding Occupations	2	\$3,220.38		
	Electrical Occupations	2	\$2,000.00		
Holmes Community College	Health Related Occupations	26	\$68,269.57	\$74,619.57	\$2,407.08
	Truck Driving	3	\$4,350.00		

INDIVIDUAL TRAINING ACCOUNTS SUMMARY

Provider Name	Course/Major Description	Total Participants Trained	Total Budgeted Amount	Total Amount Per Provider	Cost per Participants
	Academic Classes	2	\$1,458.00		¢1 050 10
Itoward a Community College	Automotive Occupations	1	\$1,000.00	\$91,841.00	
Itawamba Community College	Health Related Occupations	54	\$50,383.00	\$91,041.00	\$1,258.10
	Truck Driving	16	\$39,000.00		
	Building & Construction Trades	1	\$714.00		
	Computer Occupations	1	\$2,545.00		\$1,830.81
	Health Related Occupations	18	\$55,297.00	\$97,033.00	
Jones County Junior College	Miscellaneous Occupations	1	\$3,351.00		
	Service Occupations	1	\$2,100.00		
	Truck Driving	22	\$27,316.00		
	Welding Occupations	9	\$5,710.00		
Medical 2 Career College Inc	Health Related Occupations	4	\$6,050.00	\$6,050.00	\$1,512.50
	Business Occupations	1	\$2,038.10		
	Health Related Occupations	33	\$74,392.79		
Meridian Community College	Truck Driving	16	\$37,644.52	\$114,245.41	\$2,240.11
	Welding Occupations	1	\$170.00		
	Building & Construction Trades	1	\$150.00		
Mississippi Delta Community College	Health Related Occupations	60	\$131,810.26	\$136,265.26	\$2,162.94
	Service Occupations	2	\$4,305.00		

Provider Name	Course/Major Description	Total Participants Trained	Total Budgeted Amount	Total Amount Per Provider	Cost per Participants
	Academic Classes	6	\$17,431.00		A
	Business Occupations	9	\$27,973.50		
Mississippi Cult Coast Community College	Computer Occupations	2	\$2,699.25	¢160,700,40	
Mississippi Gulf Coast Community College	Health Related Occupations	36	\$105,669.23	\$160,789.48	\$2,923.45
	Service Occupations	1	\$1,016.50		
	Welding Occupations	1	\$6,000.00		
Mississippi Truck Driving School, LLC	Truck Driving	50	\$82,200.00	\$82,200.00	\$1,644.00
Mississippi Vallay State Linivareity	Academic Classes	8	\$21,000.00	\$20,000,00	\$2,500.00
Mississippi Valley State University	Business Occupations	4	\$9,000.00	\$30,000.00	
	Academic Classes	2	\$1,752.00	\$67,366.60	\$1,403.47
Northeast Mississippi Community College	Health Related Occupations	34	\$47,614.60		
	Truck Driving	12	\$18,000.00		
	Computer Occupations	1	\$3,750.00		\$2,022.94
	Health Related Occupations	46	\$98,337.56		
Northwest Mississippi Community College	Maintenance Occupations	2	\$2,250.00	\$107,215.81	
	Truck Driving	3	\$2,500.00		
	Welding Occupations	1	\$378.25		
	Academic Classes	3	\$6,731.00		
	Building & Construction Trades	1	\$100.00		
Pearl River Community College	Electrical Occupations	4	\$13,250.00	\$139,910.51	\$2,976.82
	Health Related Occupations	38	\$115,579.51		
	Welding Occupations	1	\$4,250.00		
Phillips Community College UA-Helena Campus	Health Related Occupations	10	\$20,785.33	\$20,785.33	\$2,078.53
SouthEastern Career Training Centers, Inc.	Truck Driving	5	\$12,280.00	\$12,280.00	\$2,456.00

Provider Name	Course/Major Description	Total Participants Trained	Total Budgeted Amount	Total Amount Per Provider	Cost per Participants
	Academic Classes	1	\$555.00		
Southwest Mississippi Community College	Health Related Occupations	12	\$35,910.00	\$39,533.00	\$2,635.53
	Welding Occupations	2	\$3,068.00		
Stepping Stones Career and Community Center	Health Related Occupations	1	\$1,000.00	\$1,000.00	\$1,000.00
Taylor Dental Assisting School	Health Related Occupations	16	\$74,560.00	\$74,560.00	\$4,660.00
Truck Driver Institute, Inc.	Truck Driving	15	\$46,039.00	\$46,039.00	\$3,069.27
University of Mississippi	Academic Classes	7	\$6,860.00	\$6,860.00	\$980.00
Liniterrity of Countherry Mississiani	Health Related Occupations	1	\$1,708.50	* • • - • • - •	* • • • • • •
University of Southern Mississippi	Service Occupations	7	\$23,000.00	\$24,708.50	\$3,088.56
Waldrip Center for Therapeutic Massage, Inc.	Massage Therapy	1	\$3,000.00	\$3,000.00	\$3,000.00
TOTAL		1297	\$2,775,748.17	\$2,775,748.17	\$2,140.13

LOCAL WORKFORCE DEVELOPMENT AREAS INDIVIDUAL TRAINING ACCOUNTS

Local Area	Provider Name	Course Major	# of Participants	Total Amount
Delta	Ace Training Center, Inc.	Truck Driving	36	\$129,600.00
Delta	Alcorn State University School of Nursing	Health Related Occupations	4	\$8,726.66
Delta	Coahoma Community College	Health Related Occupations	20	\$40,259.82
Delta	Coahoma Community College	Truck Driving	3	\$7,500.00
Delta	CRW Truck Driving Training School	Truck Driving	8	\$28,800.00
Delta	Delta State University	Academic Classes	65	\$138,091.82
Delta	Delta State University	Business Occupations	24	\$52,772.46
Delta	Delta State University	Computer Occupations	7	\$17,769.24
Delta	Delta State University	Forestry/Park Management	1	\$1,297.15
Delta	Delta State University	Health Related Occupations	39	\$79,761.88
Delta	Hinds Community College	Health Related Occupations	6	\$10,643.51
Delta	Holmes Community College	Electrical Occupations	1	\$1,000.00
Delta	Holmes Community College	Health Related Occupations	12	\$35,315.11
Delta	Mississippi Delta Community College	Building & Construction Trades	1	\$150.00
Delta	Mississippi Delta Community College	Health Related Occupations	60	\$131,810.26
Delta	Mississippi Delta Community College	Service Occupations	2	\$4,305.00
Delta	Mississippi Truck Driving School, LLC	Truck Driving	2	\$7,200.00
Delta	Mississippi Valley State University	Academic Classes	7	\$18,000.00
Delta	Mississippi Valley State University	Business Occupations	3	\$6,000.00
Delta	Northwest Mississippi Community College	Health Related Occupations	14	\$22,777.56
Delta	Northwest Mississippi Community College	Welding Occupations	1	\$378.25

Local Area	Provider Name	Course Major	# of Participants	Total Amount
Delta	Phillips Community College UA-Helena Campus	Health Related Occupations	10	\$20,785.33
Delta	Truck Driver Institute, Inc.	Truck Driving	11	\$39,600.00
MS Partnership	Alcorn State University School of Nursing	Health Related Occupations	1	\$1,500.00
MS Partnership	Bevill State Community College	Health Related Occupations	2	\$6,000.00
MS Partnership	CRW Truck Driving Training School	Truck Driving	6	\$15,000.00
MS Partnership	Delta State University	Health Related Occupations	1	\$3,000.00
MS Partnership	East Central Community College	Health Related Occupations	15	\$15,116.00
MS Partnership	East Mississippi Community College	Automotive Occupations	4	\$5,284.00
MS Partnership	East Mississippi Community College	Building & Construction Trades	1	\$360.00
MS Partnership	East Mississippi Community College	Computer Occupations	1	\$3,000.00
MS Partnership	East Mississippi Community College	Electrical Occupations	1	\$1,500.00
MS Partnership	East Mississippi Community College	Health Related Occupations	21	\$20,250.00
MS Partnership	East Mississippi Community College	Maintenance Occupations	3	\$5,725.00
MS Partnership	East Mississippi Community College	Manufacturing	21	\$17,775.00
MS Partnership	East Mississippi Community College	Production Machine Occ.	6	\$8,797.55
MS Partnership	East Mississippi Community College	Truck Driving	10	\$16,200.00
MS Partnership	East Mississippi Community College	Welding Occupations	5	\$2,000.00
MS Partnership	Holmes Community College	Electrical Occupations	1	\$1,000.00
MS Partnership	Holmes Community College	Health Related Occupations	12	\$26,257.47
MS Partnership	Holmes Community College	Truck Driving	3	\$4,350.00
MS Partnership	Itawamba Community College	Academic Classes	2	\$1,458.00
MS Partnership	Itawamba Community College	Automotive Occupations	1	\$1,000.00
MS Partnership	Itawamba Community College	Health Related Occupations	54	\$50,383.00

Local Area	Provider Name	Course Major	# of Participants	Total Amount
MS Partnership	Itawamba Community College	Truck Driving	16	\$39,000.00
MS Partnership	Medical 2 Career College Inc	Health Related Occupations	4	\$6,050.00
MS Partnership	Meridian Community College	Health Related Occupations	4	\$8,805.04
MS Partnership	Mississippi Truck Driving School, LLC	Truck Driving	48	\$75,000.00
MS Partnership	Mississippi Valley State University	Academic Classes	1	\$3,000.00
MS Partnership	Mississippi Valley State University	Business Occupations	1	\$3,000.00
MS Partnership	Northeast Mississippi Community College	Academic Classes	2	\$1,752.00
MS Partnership	Northeast Mississippi Community College	Health Related Occupations	34	\$47,614.60
MS Partnership	Northeast Mississippi Community College	Truck Driving	12	\$18,000.00
MS Partnership	Northwest Mississippi Community College	Computer Occupations	1	\$3,750.00
MS Partnership	Northwest Mississippi Community College	Health Related Occupations	32	\$75,560.00
MS Partnership	Northwest Mississippi Community College	Maintenance Occupations	2	\$2,250.00
MS Partnership	Northwest Mississippi Community College	Truck Driving	3	\$2,500.00
MS Partnership	Pearl River Community College	Health Related Occupations	1	\$3,000.00
MS Partnership	SouthEastern Career Training Centers, Inc.	Truck Driving	3	\$5,080.00
MS Partnership	Stepping Stones Career and Community Center	Health Related Occupations	1	\$1,000.00
MS Partnership	Truck Driver Institute, Inc.	Truck Driving	4	\$6,439.00
MS Partnership	University of Mississippi	Academic Classes	6	\$5,860.00
MS Partnership	University of Southern Mississippi	Service Occupations	2	\$1,500.00
MS Partnership	Waldrip Center for Therapeutic Massage, Inc.	Massage Therapy	1	\$3,000.00
Southcentral MS Works	Accelerated Dental Assisting Academy	Health Related Occupations	3	\$8,700.00
Southcentral MS Works	Ace Training Center, Inc.	Truck Driving	51	\$181,800.00
Southcentral MS Works	Alcorn State University School of Nursing	Health Related Occupations	7	\$21,393.53

Local Area	Provider Name	Course Major	# of Participants	Total Amount
Southcentral MS Works	Copiah-Lincoln Community College	Automotive Occupations	1	\$2,095.00
Southcentral MS Works	Copiah-Lincoln Community College	Health Related Occupations	21	\$36,602.91
Southcentral MS Works	Copiah-Lincoln Community College	Truck Driving	1	\$1,686.00
Southcentral MS Works	Copiah-Lincoln Community College	Welding Occupations	10	\$9,950.00
Southcentral MS Works	CRW Truck Driving Training School	Truck Driving	19	\$68,400.00
Southcentral MS Works	Delta State University	Academic Classes	3	\$5,379.00
Southcentral MS Works	Hinds Community College	Automotive Occupations	5	\$5,782.04
Southcentral MS Works	Hinds Community College	Business Occupations	3	\$5,179.50
Southcentral MS Works	Hinds Community College	Health Related Occupations	17	\$37,772.63
Southcentral MS Works	Hinds Community College	Maintenance Occupations	9	\$17,380.91
Southcentral MS Works	Hinds Community College	Miscellaneous Occupations	138	\$206,659.15
Southcentral MS Works	Hinds Community College	Service Occupations	4	\$5,683.70
Southcentral MS Works	Hinds Community College	Welding Occupations	2	\$3,220.38
Southcentral MS Works	Holmes Community College	Health Related Occupations	2	\$6,696.99
Southcentral MS Works	Jones County Junior College	Health Related Occupations	3	\$8,086.00
Southcentral MS Works	Meridian Community College	Health Related Occupations	5	\$10,183.89
Southcentral MS Works	Pearl River Community College	Electrical Occupations	1	\$4,465.00
Southcentral MS Works	Pearl River Community College	Health Related Occupations	2	\$6,139.00
Southcentral MS Works	SouthEastern Career Training Centers, Inc.	Truck Driving	2	\$7,200.00
Southcentral MS Works	Southwest Mississippi Community College	Academic Classes	1	\$555.00
Southcentral MS Works	Southwest Mississippi Community College	Health Related Occupations	12	\$35,910.00
Southcentral MS Works	Southwest Mississippi Community College	Welding Occupations	2	\$3,068.00
Southcentral MS Works	University of Mississippi	Academic Classes	1	\$1,000.00

Local Area	Provider Name	Course Major	# of Participants	Total Amount
Southcentral MS Works	University of Southern Mississippi	Service Occupations	1	\$2,500.00
Twin Districts	Ace Training Center, Inc.	Truck Driving	20	\$70,000.00
Twin Districts	CRW Truck Driving Training School	Truck Driving	8	\$28,000.00
Twin Districts	East Central Community College	Automotive Occupations	1	\$1,395.00
Twin Districts	East Central Community College	Health Related Occupations	27	\$40,054.86
Twin Districts	East Central Community College	Production Machine Occ.	1	\$987.00
Twin Districts	East Central Community College	Service Occupations	2	\$3,833.00
Twin Districts	East Central Community College	Truck Driving	13	\$32,500.00
Twin Districts	Healing Touch Career College dba Institute of Health and Technology	Health Related Occupations	1	\$5,821.00
Twin Districts	Hinds Community College	Health Related Occupations	1	\$2,440.00
Twin Districts	Jones County Junior College	Building & Construction Trades	1	\$714.00
Twin Districts	Jones County Junior College	Computer Occupations	1	\$2,545.00
Twin Districts	Jones County Junior College	Health Related Occupations	15	\$47,211.00
Twin Districts	Jones County Junior College	Miscellaneous Occupations	1	\$3,351.00
Twin Districts	Jones County Junior College	Service Occupations	1	\$2,100.00
Twin Districts	Jones County Junior College	Truck Driving	22	\$27,316.00
Twin Districts	Jones County Junior College	Welding Occupations	9	\$5,710.00
Twin Districts	Meridian Community College	Business Occupations	1	\$2,038.10
Twin Districts	Meridian Community College	Health Related Occupations	24	\$55,403.86
Twin Districts	Meridian Community College	Truck Driving	16	\$37,644.52
Twin Districts	Meridian Community College	Welding Occupations	1	\$170.00
Twin Districts	Mississippi Gulf Coast Community College	Academic Classes	6	\$17,431.00

Local Area	Provider Name	Course Major	# of Participants	Total Amount
Twin Districts	Mississippi Gulf Coast Community College	Business Occupations	9	\$27,973.50
Twin Districts	Mississippi Gulf Coast Community College	Computer Occupations	2	\$2,699.25
Twin Districts	Mississippi Gulf Coast Community College	Health Related Occupations	36	\$105,669.23
Twin Districts	Mississippi Gulf Coast Community College	Service Occupations	1	\$1,016.50
Twin Districts	Mississippi Gulf Coast Community College	Welding Occupations	1	\$6,000.00
Twin Districts	Pearl River Community College	Academic Classes	3	\$6,731.00
Twin Districts	Pearl River Community College	Building & Construction Trades	1	\$100.00
Twin Districts	Pearl River Community College	Electrical Occupations	3	\$8,785.00
Twin Districts	Pearl River Community College	Health Related Occupations	35	\$106,440.51
Twin Districts	Pearl River Community College	Welding Occupations	1	\$4,250.00
Twin Districts	Taylor Dental Assisting School	Health Related Occupations	16	\$74,560.00
Twin Districts	University of Southern Mississippi	Health Related Occupations	1	\$1,708.50
Twin Districts	University of Southern Mississippi	Service Occupations	4	\$19,000.00
	TOTAL			

INDIVIDUAL TRAINING ACCOUNTS BY LOCAL WORKFORCE DEVELOPMENT AREA

Delta Individual Training Accounts

Provider Name	Course/Major	Total Participants Trained	Total Budgeted Amount	Total Amount Per Provider	Cost per Participants
Ace Training Center, Inc.	Truck Driving	36	\$129,600.00	\$129,600.00	\$3,600.00
Alcorn State University School of Nursing	Health Related Occupations	4	\$8,726.66	\$8,726.66	\$2,181.67
Coshama Community College	Health Related Occupations	20	\$40,259.82	\$47,759.82	¢0.076.51
Coahoma Community College	Truck Driving	3	\$7,500.00		\$2,076.51
CRW Truck Driving Training School	Truck Driving	8	\$28,800.00	\$28,800.00	\$3,600.00
Delta State University	Academic Classes	65	\$138,091.82		
	Business Occupations	24	\$52,772.46	\$289,692.55	\$2,130.09
	Computer Occupations	7	\$17,769.24		
	Forestry/Park Management	1	\$1,297.15		
	Health Related Occupations	39	\$79,761.88		
Hinds Community College	Health Related Occupations	6	\$10,643.51	\$10,643.51	\$1,773.92
	Electrical Occupations	1	\$1,000.00	¢00 015 11	\$2,793.47
Holmes Community College	Health Related Occupations	12	\$35,315.11	\$36,315.11	
	Building & Construction Trades	1	\$150.00		
Mississippi Delta Community College	Health Related Occupations	60	\$131,810.26	\$136,265.26	\$2,162.94
	Service Occupations	2	\$4,305.00		
Mississippi Truck Driving School, LLC	Truck Driving	2	\$7,200.00	\$7,200.00	\$3,600.00
Minericainni Vallay State University	Academic Classes	7	\$18,000.00	¢04.000.00	¢0.400.00
Mississippi Valley State University	Business Occupations	3	\$6,000.00	\$24,000.00	\$2,400.00
Northwest Mississippi Community College	Health Related Occupations	14	\$22,777.56	¢00 155 01	¢1 с 10 70
Northwest Mississippi Community College	Welding Occupations	1	\$378.25	\$23,155.81	\$1,543.72

Delta Individual Training Accounts

Provider Name	Course/Major	Total Participants Trained	Total Budgeted Amount	Total Amount Per Provider	Cost per Participants
Phillips Community College UA-Helena Campus	Health Related Occupations	10	\$20,785.33	\$20,785.33	\$2,078.53
Truck Driver Institute, Inc.	Truck Driving	11	\$39,600.00	\$39,600.00	\$3,600.00
TOTAL		337	\$802,544.05	\$802,544.05	\$2,381.44

MS Partnership Individual Training Accounts

Provider Name	Course/Major Description	Total Participants Trained	Total Budgeted Amount	Total Amount Per Provider	Cost Per Participants
Alcorn State University School of Nursing	Health Related Occupations	1	\$1,500.00	\$1,500.00	\$1,500.00
Bevill State Community College	Health Related Occupations	2	\$6,000.00	\$6,000.00	\$3,000.00
CRW Truck Driving Training School	Truck Driving	6	\$15,000.00	\$15,000.00	\$2,500.00
Delta State University	Health Related Occupations	1	\$3,000.00	\$3,000.00	\$3,000.00
East Central Community College	Health Related Occupations	15	\$15,116.00	\$15,116.00	\$1,007.73
	Automotive Occupations	4	\$5,284.00		\$1,108.10
	Building & Construction Trades	1	\$360.00		
	Computer Occupations	1	\$3,000.00		
	Electrical Occupations	1	\$1,500.00		
	Health Related Occupations	21	\$20,250.00	\$00.001.55	
East Mississippi Community College	Maintenance Occupations	3	\$5,725.00	\$80,891.55	
	Manufacturing	21	\$17,775.00		
	Production Machine Occ.	6	\$8,797.55		
	Truck Driving	10	\$16,200.00		
	Welding Occupations	5	\$2,000.00		

MS Partnership Individual Training Accounts

Provider Name	Course/Major Description	Total Participants Trained	Total Budgeted Amount	Total Amount Per Provider	Cost Per Participants
	Electrical Occupations	1	\$1,000.00		\$1,975.47
Holmes Community College	Health Related Occupations	12	\$26,257.47	\$31,607.47	
	Truck Driving	3	\$4,350.00		
	Academic Classes	2	\$1,458.00		
Itowarda Community College	Automotive Occupations	1	\$1,000.00	¢01 041 00	\$1,258.10
Itawamba Community College	Health Related Occupations	54	\$50,383.00	\$91,841.00	\$1,258.10
	Truck Driving	16	\$39,000.00		
Medical 2 Career College Inc	Health Related Occupations	4	\$6,050.00	\$6,050.00	\$1,512.50
Meridian Community College	Health Related Occupations	4	\$8,805.04	\$8,805.04	\$2,201.26
Mississippi Truck Driving School, LLC	Truck Driving	48	\$75,000.00	\$75,000.00	\$1,562.50
Mississippi Valley State University	Academic Classes	1	\$3,000.00	\$6,000.00	\$3,000.00
Nississippi valley State Oniversity	Business Occupations	1	\$3,000.00		
	Academic Classes	2	\$1,752.00		\$1,403.47
Northeast Mississippi Community College	Health Related Occupations	34	\$47,614.60	\$67,366.60	
	Truck Driving	12	\$18,000.00		
	Computer Occupations	1	\$3,750.00		
Northwest Mississippi Community College	Health Related Occupations	32	\$75,560.00	¢84.060.00	¢0.010.11
Northwest Mississippi Community College	Maintenance Occupations	2	\$2,250.00	\$84,060.00	\$2,212.11
	Truck Driving	3	\$2,500.00		
Pearl River Community College	Health Related Occupations	1	\$3,000.00	\$3,000.00	\$3,000.00
SouthEastern Career Training Centers, Inc.	Truck Driving	3	\$5,080.00	\$5,080.00	\$1,693.33
Stepping Stones Career and Community Center	Health Related Occupations	1	\$1,000.00	\$1,000.00	\$1,000.00
Truck Driver Institute, Inc.	Truck Driving	4	\$6,439.00	\$6,439.00	\$1,609.75

MS Partnership Individual Training Accounts

Provider Name	Course/Major Description	Total Participants Trained	Total Budgeted Amount	Total Amount Per Provider	Cost Per Participants
University of Mississippi	Academic Classes	6	\$5,860.00	\$5,860.00	\$976.67
University of Southern Mississippi	Service Occupations	2	\$1,500.00	\$1,500.00	\$750.00
Waldrip Center for Therapeutic Massage, Inc.	Massage Therapy	1	\$3,000.00	\$3,000.00	\$3,000.00
TOTAL		349	\$518,116.66	\$518,116.66	\$1,484.57

Southcentral Mississippi Works Individual Training Accounts

Provider Name	Course/Major Description	Total Participants Trained	Total Budgeted Amount	Total Amount Per Provider	Cost per Participants
Accelerated Dental Assisting Academy	Health Related Occupations	3	\$8,700.00	\$8,700.00	\$2,900.00
Ace Training Center, Inc.	Truck Driving	51	\$181,800.00	\$181,800.00	\$3,564.71
Alcorn State University School of Nursing	Health Related Occupations	7	\$21,393.53	\$21,393.53	\$3,056.22
	Automotive Occupations	1	\$2,095.00	\$50,333.91	\$1,525.27
Conside Lingale Construction Callege	Health Related Occupations	21	\$36,602.91		
Copiah-Lincoln Community College	Truck Driving	1	\$1,686.00		
	Welding Occupations	10	\$9,950.00		
CRW Truck Driving Training School	Truck Driving	19	\$68,400.00	\$68,400.00	\$3,600.00
Delta State University	Academic Classes	3	\$5,379.00	\$5,379.00	\$1,793.00

Southcentral Mississippi Works Individual Training Accounts

Provider Name	Course/Major Description	Total Participants Trained	Total Budgeted Amount	Total Amount Per Provider	Cost per Participants
	Automotive Occupations	5	\$5,782.04		
	Business Occupations	InternationInternationutomotive Occupations5\$5,782.04usiness Occupations3\$5,179.50ealth Related Occupations17\$37,772.63laintenance Occupations9\$17,380.91liscellaneous Occupations138\$206,659.15ervice Occupations4\$5,683.70/elding Occupations2\$3,220.38ealth Related Occupations2\$6,696.99ealth Related Occupations3\$8,086.00ealth Related Occupations5\$10,183.89ectrical Occupations1\$4,465.00ealth Related Occupations2\$6,139.00uck Driving2\$7,200.00cademic Classes1\$555.00ealth Related Occupations12\$33,068.00			
	Health Related Occupations	17	\$37,772.63		
Hinds Community College	Maintenance Occupations	9	\$17,380.91	\$281,678.31	\$1,582.46
	Miscellaneous Occupations	138	\$206,659.15		
	Service Occupations	4	\$5,683.70		
	Welding Occupations	2	\$3,220.38		
Holmes Community College	Health Related Occupations	2	\$6,696.99	\$6,696.99	\$3,348.50
Jones County Junior College	Health Related Occupations	3	\$8,086.00	\$8,086.00	\$2,695.33
Meridian Community College	Health Related Occupations	5	\$10,183.89	\$10,183.89	\$2,036.78
Poort Divor Community College	Electrical Occupations	1	\$4,465.00	¢10.604.00	¢0 604 67
Pearl River Community College	Health Related Occupations	2	\$6,139.00	\$10,604.00	\$3,534.67
SouthEastern Career Training Centers, Inc.	Truck Driving	2	\$7,200.00	\$7,200.00	\$3,600.00
	Academic Classes	1	\$555.00		
Southwest Mississippi Community College	Health Related Occupations	12	\$35,910.00	\$39,533.00	\$2,635.53
	Welding Occupations	2	\$3,068.00		
University of Mississippi	Academic Classes	1	\$1,000.00	\$1,000.00	\$1,000.00
University of Southern Mississippi	Service Occupations	1	\$2,500.00	\$2,500.00	\$2,500.00
TOTAL		326	\$703,488.63	\$703,488.63	\$2,157.94

Twin Districts Individual Training Accounts

Provider Name	Course/Major	Total Participants Trained	Total Budgeted Amount	Total Amount Per Provider	Cost Per Participants
Ace Training Center, Inc.	Truck Driving	20	\$70,000.00	\$70,000.00	\$3,500.00
CRW Truck Driving Training School	Truck Driving	8	\$28,000.00	\$28,000.00	\$3,500.00
	Automotive Occupations	1	\$1,395.00		
	Health Related Occupations	27	\$40,054.86		
East Central Community College	Production Machine Occ.	1	\$987.00	\$78,769.86	\$1,790.22
	Service Occupations	2	\$3,833.00		
	Truck Driving	13	\$32,500.00		
Healing Touch Career College dba Institute of Health and Technology	Health Related Occupations	1	\$5,821.00	\$5,821.00	\$5,821.00
Hinds Community College	Health Related Occupations	1	\$2,440.00	\$2,440.00	\$2,440.00
	Building & Construction Trades	1	\$714.00		
	Computer Occupations	1	\$2,545.00		
	Health Related Occupations	15	\$47,211.00		
Jones County Junior College	Miscellaneous Occupations	1	\$3,351.00	\$88,947.00	\$1,778.94
	Service Occupations	1	\$2,100.00		
	Truck Driving	22	\$27,316.00		
	Welding Occupations	9	\$5,710.00		
	Business Occupations	1	\$2,038.10		
Maridian Computity College	Health Related Occupations	24	\$55,403.86	¢05.056.40	¢0.060.01
Meridian Community College	Truck Driving	16	\$37,644.52	\$95,256.48	\$2,268.01
	Welding Occupations	1	\$170.00		

Twin Districts Individual Training Accounts

Provider Name	Course/Major	Total Participants Trained	Total Budgeted Amount	Total Amount Per Provider	Cost Per Participants
	Academic Classes	6	\$17,431.00		
	Business Occupations	9	\$27,973.50		
Mississippi Cult Coast Community College	Computer Occupations	2	\$2,699.25	¢160.790.49	¢0,002,45
Mississippi Gulf Coast Community College	Health Related Occupations	36	\$105,669.23	\$160,789.48	\$2,923.45
	Service Occupations	1	\$1,016.50		
	Welding Occupations	1	\$6,000.00		
	Academic Classes	3	\$6,731.00		
	Building & Construction Trades	1	\$100.00		
Pearl River Community College	Electrical Occupations	3	\$8,785.00	\$126,306.51	\$2,937.36
	Health Related Occupations	35	\$106,440.51		
	Welding Occupations	1	\$4,250.00		
Taylor Dental Assisting School	Health Related Occupations	16	\$74,560.00	\$74,560.00	\$4,660.00
	Health Related Occupations	1	\$1,708.50	¢00.700.50	¢ 4 1 41 70
University of Southern Mississippi	Service Occupations	4	\$19,000.00	\$20,708.50	\$4,141.70
TOTAL		285	\$751,598.83	\$751,598.83	\$2,637.19

INDIVIDUAL TRAINING ACCOUNT TYPES AND PARTICIPANTS

ITA by Fund Source

	Funding Source Type & Description	Number of Participants
A	Adult	994
D	Dislocated Worker	188
Y	Out of School Youth	115
	TOTAL	1297

Local Workforce Development Area	Number of Students Trained	Total Amount Spent
1. Delta	337	\$802,544.05
2. MS Partnership	349	\$518,116.66
3. Southcentral Mississippi Works	326	\$703,488.63
4. Twin Districts	285	\$751,598.83
TOTAL	1297	\$2,775,748.17

ITA Training Types and Participants

Occupation Training Types Summary	Total Number of Participants Who Received Training	Total Expenditure Amount
Academic Classes	97	\$199,257.82
Automotive Occupations	12	\$15,556.04
Building & Construction Trades	4	\$1,324.00
Business Occupations	41	\$96,963.56
Computer Occupations	12	\$29,763.49
Electrical Occupations	7	\$16,750.00
Forestry/Park Management	1	\$1,297.15
Health Related Occupations	575	\$1,225,410.15
Maintenance Occupations	14	\$25,355.91
Manufacturing	21	\$17,775.00
Massage Therapy	1	\$3,000.00
Miscellaneous Occupations	139	\$210,010.15
Production Machine Occupations	7	\$9,784.55
Service Occupations	17	\$39,938.20
Truck Driving	317	\$848,815.52
Welding Occupations	32	\$34,746.63
TOTAL	1297	\$2,775,748.17

INDIVIDUAL TRAINING ACCOUNT COURSE LISTING

ACADEMIC CLASSES

ALTERNATE ROUTE TO TEACHER'S LICENSE **BACHELOR OF ARTS - ENGLISH** BACHELOR OF BUSINESS ADMINISTRATION - GENERAL **BACHELOR OF SCIENCE - CHILD DEVELOPMENT BACHELOR OF SCIENCE IN AUDIOLOGY & SPEECH PATHOLOGY** BACHELOR OF SCIENCE IN BIOLOGY BACHELOR OF SCIENCE IN CHEMISTRY BACHELOR OF SCIENCE INTERDISCIPLINARY STUDIES(K-8) BACHELOR OF SCIENCE SOCIAL SCIENCE EDU SECONDARY BACHELOR'S OF FINE ART BACHELOR'S OF SCIENCE - HEALTH, PHYS EDU, & REC BACHELOR'S OF SCIENCE IN APPLIED TECHNOLOGY BACHELOR'S OF SCIENCE IN MATHEMATICS BACHELOR'S OF SCIENCE IN NUTRITION AND DIETETICS BASIC LAW ENFORCEMENT **ELEMENTARY EDUCATION - ASSOCIATES DEGREE EMERGENCY MEDICAL TECH - BASIC** ENTERTAINMENT INDUSTRY - BACHELOR OF SCIENCE INSTRUMENTATION TECHNOLOGY INTEGRATED MASTER'S OF BUSINESS ADMINISTRATION SOCIAL WORK - BACHELOR OF SOCIAL WORK

AUTOMOTIVE OCCUPATIONS

AUTOMOTIVE SERVICE TECH. - CERTIFICATE AUTOMOTIVE SERVICES TECH. - ASSOCIATE COLLISION REPAIR TECHNOLOGY - ASSOCIATE DEGREE DIESEL EQUIP TECH - ASSOCIATE DEGREE INDUSTRIAL MAINTENANCE - ASSOCIATE DEGREE

BUILDING & CONSTRUCTION TRADES

DRAFTING AND DESIGN - ASSOCIATE DEGREE HEAVY EQUIPMENT & MAINTENANCE OPERATIONS COMBO SHIPFITTING / SHIPBUILDING - ENTRY LEVEL WELDING NCCER APPRENTICESHIP LEVELS 1 - 4

BUSINESS OCCUPATIONS

ACCOUNTING TECH BACHELOR OF BUSINESS ADMIN - ACCOUNTING BACHELOR OF BUSINESS ADMINISTRATION - MARKETING BACHELOR OF SCIENCE - INTERDISCIPLINARY STUDIES BACHELOR OF SCIENCE IN COMMERCIAL AVIATION BACHELOR OF SCIENCE IN MATHEMATIC EDUCATION BANKING-TECHNICAL CERTIFICATE BUSINESS ADMINISTRATION BUSINESS ADMINISTRATION IN FINANCE - BACHELOR'S MARKETING MANAGEMENT OFFICE SYSTEM TECH - CERTIFICATE PROCESS OPERATIONS - 2 YEAR

COMPUTER OCCUPATIONS

BACHELOR OF BUSINESS ADMINISTRATION - COMPUTER INFORMATION SYSTEMS COMPUTER INFORMATION SYSTEMS CLUSTER COMPUTER INFORMATION SYSTEMS TECH (LAN) COMPUTER PROGRAMMING (ASSOCIATE DEGREE) INFORMATION SYSTEMS TECHNOLOGY - ASSOCIATES DEGREE

ELECTRICAL OCCUPATIONS

ELECTRICAL LINEMAN ELECTRICAL LINEMAN - ASSOCIATES DEGREE ELECTRICAL TECH - ASSOCIATE ELECTRONICS TECHNOLOGY -ASSOCIATE DEGREE

FORESTRY/PARK MANAGEMENT

BACHELOR'S IN ENVIRONMENTAL SCIENCE & WILDLIFE

CONTINUED NEXT PAGE.

HEALTH RELATED OCCUPATIONS

BACHELOR'S IN BUSINESS - HEALTHCARE ADMINISTRATION DENTAL ASSISTING TECHNOLOGY - CERTIFICATE DENTAL HYGIENE EMERGENCY MED TECHNOLOGY / PARAMEDIC HEALTH CARE ASSISTANT HEALTH INFORMATION TECH MEDICAL ASSISTANT - ASSOCIATE DEGREE MEDICAL ASSISTANT - CERTIFICATE MEDICAL CLERICAL/BILLING CLERK MEDICAL INSURANCE BILLING AND CODING MEDICAL LAB MEDICAL OFFICE TECHNOLOGY MEDICAL OFFICE TECHNOLOGY - HEALTH CARE DATA NURSING - ACCELERATED TRACK LPN TO RN NURSING - ASSOCIATE DEGREE (RN) NURSING - BACHELOR OF SCIENCE (BSN) NURSING - CERTIFIED NURSING ASSISTANT (CNA) NURSING - LICENSED PRACTICAL NURSE (LPN) OCCUPATIONAL THERAPY PHARMACY TECH PHLEBOTOMY (CLINICAL) PHYSICAL THERAPIST ASSIST TECH **RADIOGRAPHY TECH - ASSOCIATE DEGREE** RESPIRATORY CARE SUBGICAL TECH - 1 YEAR CERTIFICATE SURGICAL TECH - ASSOCIATE DEGREE

MAINTENANCE OCCUPATIONS

AUTOMATION AND CONTROL TECHNOLOGY ELECTROMECHANICAL TECHNICIAN HEATING & AIR CONDITIONING - CERTIFICATE INDUSTRIAL MAINTENANCE - CAREER CERTIFICATE INDUSTRIAL MAINTENANCE - TECHNICAL CERTIFICATE MANUFACTURING TECH. - ASSOCIATE DEGREE MANUFACTURING - BASIC SKILLS

MASSAGE THERAPY MASSAGE THERAPIST

MISCELLANEOUS OCCUPATIONS

ENTERTAINMENT INDUSTRY MECHANICS MI-BEST BASIC ESSENTIAL SKILLS PETROLEUM TECH - CERTIFICATE

PRODUCTION MACHINE OCCUPATIONS

AVIONICS - CABLING MACHINE SHOP- ASSOCIATE DEGREE MILLWRIGHT

SERVICE OCCUPATIONS

BASIC LAW ENFORCEMENT TRAINING CHILD CARE WORKER/CHILD DEV TECH CULINARY ARTS (CHEF & RELATED OCCUPATIONS) -ASSOCIATE DEGREE CULINARY ARTS (CHEF & RELATED OCCUPATIONS) -CERTIFICATE HOSPITALITY & TOURISM MGMT - ASSOCIATE -TRAVEL & TOURISM

TRUCK DRIVING

CDL TRAINING TRUCK DRIVER TRUCK DRIVER - EVENING PROGRAM

WELDING OCCUPATIONS

WELDER - ASSOCIATES DEGREE WELDING - CAREER CERTIFICATE WELDING & CUTTING WELDING BASIC WELDING/PIPEFITTING

BASIC, INDIVIDUALIZED, & TRAINING SERVICES BY SERVICE PROVIDER

Basic Career Services - Basic career services are universally accessible and must be made available to all individuals seeking employment and training services. Generally, these services include services such as: eligibility determinations, initial skill assessments, labor exchange services, provision of information on programs and services, and program referrals.

Individualized Career Services - Individualized career services must be provided to participants after WIN Job Center staff determine that such services are required to retain or obtain employment, consistent with any applicable statutory priorities. Generally, these services involve significant staff time and customization to each individual's need. Individualized career services include services such as: specialized assessments, developing an individual employment plan, counseling, work experiences (including transitional jobs), etc.

Delta Local Workforce Development Area

Service Center	BASIC	INDIVIDUALIZED	TRAINING
Batesville WIN Job Center	396	269	71
Bolivar County CCA	0	469	22
Clarksdale WIN Job Center	727	753	122
Cleveland WIN Job Center	474	836	170
Coahoma Community College	0	356	21
Greenville WIN Job Center	1319	648	148
Greenwood WIN Job Center	536	417	88
Indianola WIN Job Center	379	516	65
Lexington WIN Job Center	119	96	22
Mid State Opportunity Inc	0	259	6
North Central Planning and Development District - (DELTA)	0	353	0
South Delta PDD	1	0	2
Sunflower Humphreys County Progress	0	871	62
Vocational Rehabilitation	0	7	0
WWISCCA (Delta)	0	607	0
DELTA LOCAL WORKFORCE DEVELOPMENT AREA TOTAL	3,951	6,457	799

Mississippi Partnership Local Workforce Development Area

Service Center	BASIC	INDIVIDUALIZED	TRAINING
Amory WIN Job Center	150	21	11
Calhoun County WIN Job Center	3	1	0
Corinth WIN Job Center	981	621	173
DeSoto County WIN Job Center	916	1154	237
East Mississippi Community College - (MP)	116	1175	3
Golden Triangle Planning and Development District	75	879	0
Grenada WIN Job Center	556	76	16
Houston WIN Job Center	56	55	28
Itawamba Community College	77	933	2
luka WIN Job Center	297	226	118
Louisville WIN Job Center	156	143	54
Marshall County WIN Job Center	86	186	26
Mayhew WIN Job Center	610	2598	125
New Albany WIN Job Center	323	164	56
North Central Planning and Development District - (MP)	52	548	0
Northeast Mississippi Community College - (MP)	96	967	2
Northwest Mississippi Community College	110	1012	2
Oxford WIN Job Center	740	507	148
Pontotoc WIN Job Center	203	154	70
Senatobia WIN Job Center	102	456	52
Three Rivers PDD	43	291	0
Tupelo WIN Job Center	142	459	189
West Point WIN Job Center	118	170	11
MISSISSIPPI PARTNERSHIP LOCAL WORKFORCE DEVELOPMENT AREA TOTAL	6,008	12,796	1,323

South Central MS Works Local Workforce Development Area

Service Center	BASIC	INDIVIDUALIZED	TRAINING
Adams County Board of Supervisors	0	2	0
Brookhaven WIN Job Center	347	466	43
Central MS PDD	48	126	45
Copiah Lincoln Community College	0	21	0
Hinds Community College	154	620	203
Jackson	0	0	2
Jackson WIN Job Center	653	762	16
Madison County Canton WIN Job Center	190	165	4
Madison County Youth Court Jobs4 Youth	0	55	0
McComb WIN Job Center	322	232	15
Mendenhall WIN Job Center	28	12	0
Mississippi Roadmap To Health Equity	0	7	0
Natchez WIN Job Center	201	159	59
Northeast Mississippi Community College - (SC)	0	1	0
Pearl WIN Job Center	567	445	32
Pike County Board of Supervisors	5	13	0
Tylertown WIN Job Center	2	0	0
Vicksburg WIN Job Center	1093	703	8
Vocational Rehabilitation	0	4	0
WCARC	0	5	0
Yazoo City Mississippi	0	12	0
Yazoo County dba Yazoo County Economic Development District	0	20	0
SOUTH CENTRAL MS WORKS LOCAL WORKFORCE DEVELOPMENT AREA TOTAL	3,610	3,830	427

Twin Districts Local Workforce Development Area

Service Center	BASIC	INDIVIDUALIZED	TRAINING
Biloxi WIN Job Center	11	31	0
CARES OF MISSISSIPPI	22	185	0
Carthage WIN Job Center	6	207	10
Climb CDC	30	285	0
Columbia WIN Job Center	242	379	36
East Mississippi Community College - (TD)	39	358	0
Educational and Training Institute - (TD)	0	3	0
Forest WIN Job Center	95	566	28
Gulfport WIN Job Center	1091	1157	37
Hancock County WIN Job Center	21	76	15
Hattiesburg WIN Job Center	300	1061	28
Jones County Junior College	7	79	0
Laurel WIN Job Center	77	472	64
Meridian WIN Job Center	230	957	45
Meridian Community College	0	1	0
Mississippi Gulf Coast Community College	73	480	0
Newton WIN Job Center	3	49	0
Pascagoula WIN Job Center	207	724	99
Philadelphia WIN Job Center	0	80	0
Picayune WIN Job Center	303	1177	14
SMPDD	107	984	0
TWIN DISTRICTS LOCAL WORKFORCE DEVELOPMENT AREA TOTAL	2,864	9,311	376

PERFORMANCE INDICATORS

The following tables show attainment rates on each performance measure for the state as a whole and for each of the four local workforce areas. Each year, Mississippi negotiates attainment rates on each common performance measure with the U. S. Department of Labor. All of the data in Mississippi's WIOA performance reports is uniformly reported and validated in accordance with federal requirements.

Mississippi Statewide Performance

Statewide Reported Information	Negotiated Level	Actual Level
Adult Employment Rate 2nd Quarter After Exit	71.0%	85.0%
Adult Employment Rate 4th Quarter After Exit	68.0%	84.6%
Adult Median Earnings 2nd Quarter After Exit	\$4,894	\$5,982
Adult Credential Attainment Rate 4th Quarter After Exit	44.7%	65.4%
Adult Measurable Skill Gain	Baseline	37.2%
Dislocated Worker Employment Rate 2nd Quarter After Exit	70.5%	74.7%
Dislocated Worker Employment Rate 4th Quarter After Exit	66.9%	76.5%
Dislocated Worker Median Earnings 2nd Quarter After Exit	\$4,873	\$5,734
Dislocated Worker Credential Attainment Rate 4th Quarter After Exit	46.1%	60.0%
Dislocated Worker Measurable Skill Gain	Baseline	40.4%
Youth Employment Rate 2nd Quarter After Exit	70.0%	78.6%
Youth Employment Rate 4th Quarter Exit	70.0%	84.7%
Youth Credential Attainment Rate 4th Quarter After Exit	76.0%	40.0%
Youth Measurable Skill Gain	Baseline	48.1%
Youth Median Earnings 2nd Quarter After Exit	Baseline	\$2,600

BASIC, INDIVIDUALIZED, & TRAINING SERVICES BY TYPE

- Adult Education (basic skills and/or literacy skills)
- Adult Follow-up
- Adult Mentoring
- Apprenticeship [OJT]
- Basic Skills Assessment Youth
- Basic Skills Youth Goal
- Career Planning
- Case Management Contact
- Comprehensive and Specialized Assessments
- Comprehensive Guidance
 and Counseling
- Coordination of Activities with Other Programs and Services
- Customized Training
- Delta WIOA Nursing Externship Program (ONW)
- Diagnostic Testing
- Dropout Recovery Services
- Education
- Educational Achievement

 Youth
- Eligibility and Assistance for Non-WIOA Programs

- Financial Literacy Education
- Followup Services
- Group Counseling
- Individual Counseling
- Individual Employment Plan
- Individual Service Strategy Development - Youth
- Initial Assessment
- Internships
- Internships and Work Experience
- Job Development Contacts
- Job Search Ready Skills/ Short Term Prevocational
- Job Search Applicant Initiated
- Job Search Resource Center (WINGS or Job Central)
- Job Search Specific Labor Market Assistance (Does Not Reset Participation Period)
- Job Search Staff Initiated
- Labor Exchange Services
- Labor Market
- Labor Market and Employment Information
- Leadership Development

- Microsoft Software/Computer Skills Training/Local Office
- MPWDA CAMT Program
- MPWDA Sector Strategy Service
- Nursing Externship MS Hospital Association
- OJT Readiness
- On-the-Job Training
- Other Basic Skills Training (TAA & WIOA Youth Programs Only)
- Other Occupational Skills Training
- Outreach, Intake/Orientation
- Other/ Placement Services/ Assessment
- Provision of ETPL Performance Information
- Provision of Local and One-Stop Performance Information
- Referrals to Other Programs and Services
- Referral to Supportive Service
- Referral to Supportive Service (Trade)
- Referral to WIOA Onthe-Job Training

- Referred to GED
- Referred to Pre-Employment Training
- Short-term Prevocational Services
- Skill Upgrading and Retraining
- Supportive Service
- TABE Post-Test
- TABE Pre-Test
- Transportation
- Transition to Postsecondary Education and Training
- Tutoring
- UI Claim Information
 and Assistance
- Work Experience Paid
- Work Experience Unpaid
- Work Readiness
- Workforce Preparation
- Work Readiness Skills Youth Goal
- WorkKeys Post-Test
- WorkKeys Pre-Test



MISSISSIPPI DEPARTMENT of EMPLOYMENT SECURITY Helping Mississippians Get Jobs

888-844-3577 | mdes.ms.gov

An equal opportunity employer and program, MDES has auxiliary aids and services available upon request to those with disabilities. Those needing TTY assistance may call 800-582-2233. Funded by the U.S. Department of Labor through the Mississippi Department of Employment Security.