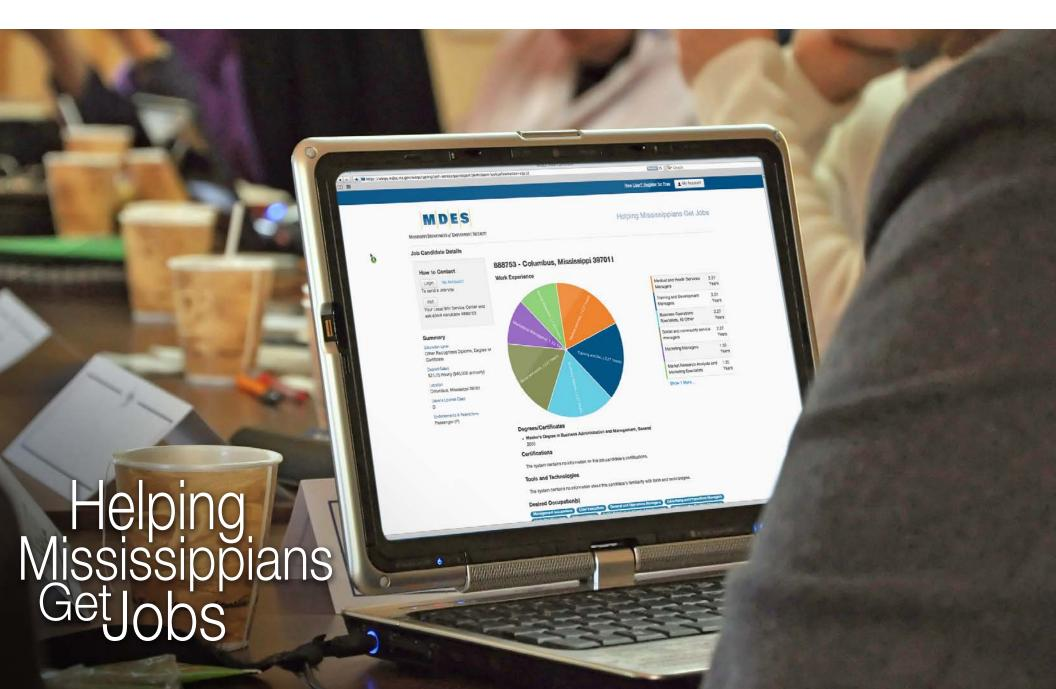


MISSISSIPPI DEPARTMENT of EMPLOYMENT SECURITY

2014 Annual Report

STATE FISCAL YEAR 2014 JULY 1, 2013 THROUGH JUNE 30, 2014





MISSISSIPPI DEPARTMENT of EMPLOYMENT SECURITY

O FFICE OF THE GOVERNOR
MARK HENRY
EXECUTIVE DIRECTOR

I have the honor to submit the Mississippi Department of Employment Security's annual report again this year. This report provides information about our programs and services, and the operations, performance, and accountability measures for those programs and services during Fiscal Year 2014.

Despite uncertain federal funding, MDES continued to meet our primary mission of helping Mississippians get jobs. We achieved that goal by assisting our state's citizens in obtaining job training to sharpen their work skills so they will be more competitive in the labor market and by matching qualified candidates for jobs with employers who were looking for good employees.

In fact, during the past year, MDES helped more than 32,000 Mississippians get jobs and assisted more than 220,000 Mississippians get job training, unemployment benefits, or other services. To make finding a job more convenient, MDES launched the Mississippi Works mobile app that empowers Mississippians to look for jobs anytime, anywhere. MDES also created MSGRADJOBS.com to link college students and recent graduates with appropriate jobs in Mississippi, thus making it easier for Mississippians to stay in our state after graduation.

To make job training available to more Mississippians, MDES worked with Governor Bryant and the Legislature to obtain an additional \$8 million for the Workforce Enhancement Training Fund during Calendar Year 2013 and \$4 million more during Calendar Year 2014 – all with no net tax increase for employers.

In addition, Mississippi continued to maintain one of the most solvent unemployment insurance trust funds in the country. During FY 2014, MDES paid over \$216 million in regular, emergency and federal unemployment benefits. At the same time, the agency recovered more than \$10 million in overpayments by intercepting federal and state income tax refunds.

To help Mississippians get back to work as quickly as possible and to protect the integrity of our unemployment insurance trust fund, MDES started an innovative initiative, called *Keep Mississippi Working*, to provide intensive job match services to individuals as soon as they start receiving unemployment benefits.

In recognition of that outstanding record of achievement, the United States Department of Labor awarded MDES grants to enhance our success in reconnecting the unemployed with jobs. The agency also distributed USDOL Disaster Unemployment Assistance to Mississippians in counties devastated by natural disasters.

The Mississippi Department of Employment Security continues to assist employers with their hiring needs through job postings, candidate referrals, On-the-Job Training assistance, and tax credits. As we work to meet the challenges of the next year, this agency will help more Mississippians get jobs, assist more employers, and improve the lives of the people of the state.

Mark Henry

Executive Director

MISSISSIPPI DEPARTMENT of EMPLOYMENT SECURITY 2014 Annual Report

STATE FISCAL YEAR 2014

JULY 1, 2013 THROUGH JUNE 30, 2014

©2014 Mississippi Department of Employment Security

To download a PDF of this report, click here.

From the Executive Director	ii
YEAR IN REVIEW	
Executive Summary	2
At a Glance	2
Technology Updates	3
Workforce Technology	
Unemployment Insurance (UI) Technology	_
National Vision for Re-employment of the Unemployed	
Tax Bill Transferred Millions into WET Fund	
The Veterans Internship Program (VIP)	
Keep Mississippi Working Program	
WIN Job Center Staff Continue to Provide Intensive Services	_
Clarksdale WIN Job Center	
Workforce Investment Area (WIA) Training Participant	
Truck Driving Success in Brookhaven	
Shipfitter Boot Camp Program Participant	
Thanks Biloxi WIN Job Center	7

WIN JOB CENTERS

Local Workforce investment Areas and Wiln Job Centers	0
ACCOUNTABILITY	
Funding and Expenditures	10
Performance Measures	
Wagner-Peyser Common Measures	11
Workforce Investment Act (WIA) Quarterly Reports	
Overall State at a Glance	
Youth	
WIA Common Measures Definitions	
Unemployment Insurance	
Fraud Prevention	
Unemployment Insurance Activities	
UI Performs Core Measures	
Work Opportunity Tax Credit	
Program Year 2014 Individual Training Accounts Summary	
Local Workforce Investment Areas	
PY2014 Individual Training Accounts	23
All Local Workforce Investment Areas	23
Delta Individual Training Accounts	29
Mississippi Partnership Individual Training Accounts	30
Southcentral Individual Training Accounts	32
Twin Districts Individual Training Accounts	33
Individual Training Account Counts, Types and Participants	36
ITA Counts by Fund Source	36
ITA Training Types and Participants	36
PY2014 Individual Training Account Course Listing	37
Core and Intensive Services – In WIN Job Centers	30

Executive Summary

The Mississippi Department of Employment Security is committed to improving life in the state by helping Mississippians get jobs. The agency strives to help employers fill open positions with qualified candidates, further improving the state's overall economy. This year's annual report shows how the agency has worked to fulfill its commitments.

The primary responsibility of MDES is to connect workers with employers who have jobs. MDES accomplishes this task through a comprehensive network of WIN Job Centers throughout the state combined with the most advanced workforce technology in the country. Through this combination, MDES has assisted more than 32,000 people in getting jobs this year. The second major role of MDES is to administer the unemployment insurance program, making payments to thousands of Mississippians each year, by helping to bridge the financial gap between jobs.

While MDES has the most advanced technology in the country, it has not rested. Mississippi has launched the only successful integrated workforce and unemployment insurance integrated application in the country. It falls under the United States Department of Labor (USDOL) initiative Reemployment Connectivity. The agency worked with Mississippi State University's National Strategic Planning and Research Center (nSPARC) team to reengineer business processes. At an accelerating speed, our online system leaped the traditional cycle of change.

Today, MDES continues to expand its Online Service enhancements to the user experience for employers and people looking for a job or a better job. Revolutionary Applications launched include: MSGRADJOBS. com, Mississippi Works - the most comprehensive data base of jobs for Mississippi in existence, and The Mississippi Works mobile application which allows its customers to access job availability information from almost anywhere around the globe. These current Online Systems for Unemployment Insurance and Workforce Services are indeed a seamless option for unemployed people trying to get back into the workforce.

AT A GI ANCE

YEAR IN REVIEW2
WIN JOB CENTERS8
ACCOUNTABILITY 10

MDES and Mississippi Department of Corrections (MDOC) have entered into a project to allow people in prison, but scheduled to be released, to pre-register for employment before they are released. Upon release, these individuals will be entered into the workforce system and available for employment. This agreement originated from work associated with the Prisoner Reentry Program.

The agency supported 2013 legislation that authorized a one-year tax procedure for Mississippi employers that put \$8 million more into the state's Workforce Enhancement Training (WET) Fund allowing community colleges to train residents for high-paying jobs in the state. In an additional amendment the infusion of funds was continued in 2014 in the amount of approximately \$4 million.

The Accountability section of the Annual Report identifies the performance measures on which the agency is judged by the United States Department of Labor and identifies how MDES allocated the funds it received. In 2014, MDES received \$83.7 million dollars in federal funding across all fund sources.

Total work search registrations	219,931
Number of employers placing job orders	15,224
Total number of customers placed in jobs	32,487

Finally, the Accountability section includes a breakdown of the dollars spent for Individual Training Accounts (ITA), along with a listing of every course offered that is paid for with ITA funds.

Technology Updates

The Mississippi Department of Employment Security has become the leader in innovation for workforce and unemployment insurance technology among states. Our technology developments have broken down the barriers between programs and created an integrated system for placement, training and unemployment insurance functions. Although these systems were separate developments, they have been designed in such a manner that streamline and reduce customer efforts and yield greater results than through the manual processes we previously used.

Workforce Technology

Partnering with nSPARC, at Mississippi State University, MDES has created a state-of-the-art selfservice technology system. The system allows business customers to list their available jobs and allows workers to apply for the jobs listed and review training programs that may improve their skills to qualify for the jobs. In January 2014, these abilities were leveraged with the release of a new version of this technology that includes an analysis of gaps in skills and education that may exist between the customer looking for a job and jobs available. MDES also launched a mobile app for iPhone and Android devices to serve that rapidly growing segment of our market. Other states are currently considering Mississippi's system, and have expressed interest in partnering with Mississippi to leverage the workforce technology.

During 2013 MDES launched MSGRADJOBS.com, a web site focused on marketing the students who are graduating from Mississippi's universities and colleges to Mississippi employers in an effort to provide more Mississippi graduates with opportunities for jobs in Mississippi. Negotiations are continuing with the universities that have not already joined this effort, to bring those institutions on board to provide this excellent service to their graduates.



Unemployment Insurance (UI) Technology

A decade long project of a state-of-the-art technology system for the Mississippi Unemployment Insurance program made the final installment in spring – 2014.

MDES' new system merits all areas of unemployment including:

- Collecting wages and taxes.
- Establishing and funding UI claims,
- · Establishing actual claims, and
- Decision processes for payments and processing

As a result of the huge success of this development in Mississippi, the USDOL granted to Mississippi, Maine and Rhode Island, funds adequate to transition the Mississippi development from a single state system to a multi-state system. Initial work began on this project in December 2012, and is expected to continue into 2018. With much of the work completed, the first phase of the multistate system will be deployed in Mississippi in the second half of 2015. Following the Mississippi deployment, the next phases will deploy components in Rhode Island and Maine in 2016. With the final phases being deployed in early 2018, this partnership of states is now looking to longterm sustainability factors and will discuss accepting additional states into this partnership at the appropriate time. The country now looks to Mississippi as the leader in technology development and deployments. Successes in the transition from the single state environment to a multi-state environment will bring additional opportunities to Mississippi. Each additional state joining these partnerships will reduce MDES' operating costs for technology.

National Vision for Re-employment of the Unemployed

As a benefit of MDES' national recognition as a leader in unemployment insurance and workforce technology development, MDES was chosen by USDOL to participate in a pilot project to connect the two systems and enhance our efforts in reconnecting our unemployed to jobs. The pilot is a two-year development that will produce a seamless technology pathway for individuals who are filing a claim for unemployment benefits to get back into the workforce. From an advanced job matching system to a skills gap analysis process, the system will look at the customer holistically and work proactively toward assisting the worker in returning to work in an occupation of their choice. And, if there are deficiencies in skills and experience, the system will provide information online to help the customer prepare for the job of their choice. Mississippi is joined in this project by New York and Oregon. Mississippi had six of our 44 offices using this tool in 2014 and will increase that number in 2015.



Tax Bill Transferred Millions into WET Fund

MDES supported House Bill (HB) 932 in the 2013 session of the Mississippi Legislature, which authorized a one-year tax procedure for Mississippi employers that put \$8 million more into the state's WET Fund allowing community and junior colleges to train residents for high-paying jobs in the state.

Governor Bryant signed the bill into law in March 2013. The legislation reduced the amount employers paid in one tax and increased, by the same amount, the WET Fund taxes per employee. The one-year boost in training tax dollars meant the state's community and junior colleges could prepare more Mississippians with skills to meet the needs of employers who provide high-demand, higher-paying jobs. In 2014 a similar effort through Senate Bill (SB) 2958 was slated to produce an additional \$4 million using the same processes for the same purpose.

Although the net effect for employers was zero increase in taxes in 2013 and actually a reduction in taxes in 2014, the impact for Mississippians looking for better jobs is profound. The resulting training will positively impact Mississippi's economy for years to come.



FY2013 \$15.2 Million

FY2014 \$23.8 Million

Warehouse Supervisor

(#1238723)



Education This job requires an Associate's Degree and you indicated Associate's Degree 100% Update Education Profile Experience This job requires a minimum of 6 years of experience in First-Line Supervisors of

Helpers, Laborers, and Material Movers, Hand positions. You have 0 years of experience.

Update Work History

Skills



You have 0 of the 3 skills preferred by the employer for this job.

Update Skills in Work History

Gap Analysis when viewing a job for which one is not qualified. The aggregate percentage (33%) is calculated by the average of education, experience, and skills. Notice, the employer would like someone with 6 years of experience in this occupation and has specific skills he or she is targeting.

Warehouse Supervisor

(#1238723)



Education

This job requires an

Experience

Associate's Degree and you

indicated Associate's Degree

Update Education Profile

This job requires a minimum

of 6 years of experience in

First-Line Supervisors of

Helpers, Laborers, and

Material Movers, Hand

years of experience.

Update Work History

positions. You have 5.48

You have 2 of the 3 skills

preferred by the employer for

Update Skills in Work History



Perhaps the job seeker simply neglected to list a job on his or her resume and specify skills. After clicking "Update Work History" and adding relevant positions and skills, the picture improves immensely, and the over 50% comparison turns to green and the job seeker is told "Go For It!" This not only gives the job seeker relevant information, it serves as a stimulus to keep one's profile updated.

Keep Mississippi Working Program

Keep Mississippi Working is an initiative of Governor Bryant and MDES to continue and improve statewide early intervention to reconnect UI beneficiaries with work as quickly as possible. MDES currently operates a program that serves those most likely to exhaust their UI benefits. Keep Mississippi Working targets UI customers who are less likely to exhaust their benefits. The program offers one-on-one job coaching and soft skills training to address skills needed to re-enter the workforce. The goal of the program is to increase claimant engagement and preparedness and decrease the average weeks of duration in claims filing.




Helping Mississippians Get Jobs: Success Stories

The Veterans Internship Program (VIP)

The Veterans Internship Program (VIP), covering Clarke, Kemper, Lauderdale, and Neshoba counties, launched in May 2014. VIP is designed to connect businesses seeking qualified job candidates with military veterans seeking to transition to the civilian workplace. The Twin Districts Workforce Area (TDWA) designed the pilot program with funding from the U.S. Department of Labor. Through the program, eligible veterans receive resume preparation assistance, soft skills training and paid work experience in high demand occupations. Worksites are chosen based on current hiring opportunities, appropriate compensation rates, and available occupations. Employers' willingness to train and mentor veterans through planned, structured, and meaningful learning experiences is critical to their participation.

The pilot VIP program began at the Columbia WIN Job Center, providing ten veterans with enhanced job skills and new skills to help them compete in the current job market. Businesses were given an opportunity to learn how valuable military skills translate to civilian jobs. The 12 week internship includes between 20 to 40 hours per week of paid experience.

Of the eight veterans hired permanently, two are disabled veterans. TDWA is currently recruiting for the next VIP training session.



WIN Job Center Staff Continue to Provide Intensive Services

Clarksdale WIN Job Center

Joseph Campbell, laid off two years ago from his security job, which he held for more than three years, had been looking for work while his wife supported the family. Due to his prior criminal record, Joseph could not find another job in the security field. Realizing that he needed to make a vocational change to re-enter the workforce, Joseph visited the Clarksdale WIN Job Center.

After the initial assessment and the Career Readiness Certificate test, Joseph was referred to Metso as an assembler, but he was not hired for that position. WIN Job Center Staff continued to provide intensive services and suggested that he attend a pre-employment training class. Joseph completed the pre-employment training and was referred to Metso again. This time, Metso hired Joseph through the On-the-Job Training (OJT) program in February 2014, as an inspector trainee. After two months in the OJT program, his supervisors gave him an excellent rating on his evaluation. Joseph completed his training on June 26, 2014. He was very thankful to the staff of the Clarksdale WIN Job Center for the career guidance and assistance which led him to employment at Metso.



Workforce Investment Act (WIA) Training Participant

As a single mother of three rapidly growing teenagers, Brandi Carter was very aware of the need for a better career. For thirteen years, she dreamed of becoming a Nurse and finally decided to make her dream a reality. She applied online to the Licensed Practical Nursing program at Meridian Community College (MCC), was accepted, and began classes in January 2014. She was fortunate to have her Program Advisor at MCC direct her to the local WIN Job Center for financial assistance, where the staff helped her enroll in WIA. She received ITA funds that helped pay for books, tuition, lab fees, and other costs not covered by her Pell Grant.

Brandi was able to attend both spring and summer semesters without the stress of worrying about how to pay for school, and finished the summer semester with a 3.6 GPA. Brandy says, "Thank you for allowing me to focus on what was important, and not worrying about my inability to pay out of my pocket. I could not have begun this journey ... without the help of my WIN Job Center, WIA, and my case worker, Nancy Eichelberger. I want to make a difference in the world. I WILL be the nurse that brightens someone's day."

Brandi completed her final semester of the LPN program and graduated December 12, 2014.



Truck Driving Success in Brookhaven

Fredrick Barlow came into the WIN Job Center seeking help to obtain the skills and training necessary to find employment as a truck driver. Mr. Barlow had barriers to overcome before he could find employment as a truck driver. Disability had been his only source of income since 1986. Prior to his disability, he had very little work experience and no specific trade which made it difficult to find work. After several attempts to find work, he came in to the WIN Job Center to apply for assistance to pay for truck driver training. He stated that he always wanted to be able to drive a truck and at the same time travel the United States.

Mr. Barlow began his truck driver training at Ace Training Center in March 2014. After successfully completing his training and obtaining his Commercial Driver's License, he obtained a job with US Express in April 2014. During a follow up phone conversation in November 2014, Mr. Barlow stated that he loved his job and was making self-sufficient wages that enabled him to support himself. He is now living the dream of driving a truck and seeing the United States.

Shipfitter Boot Camp Program Participant Thanks Biloxi WIN Job Center

My name is Darren Clark and I had been unemployed for the past two years. In December 2013, I visited the Biloxi WIN Job Center and spoke with an employment interviewer. I was desperate for some type of work or training.

Today, I am writing to convey my gratitude for accepting me in the Shipfitter Boot Camp program. The program changed my life. Every aspect of the program was beneficial. The instructor explained the program and the different industries associated with the program. Based on the instructor's presentation, I believed that this training would be a great opportunity for me to enter the workforce. I am very happy that I made the right choice to attend the ten week boot camp program. Upon completion, I had several job offers. I am now employed with Huntington Ingalls in Pascagoula, MS.

This training changed my life and lifestyle. I am a proud parent of one son. I can now provide for my son while prospering spiritually, mentally, physically, and financially as a shipfitter. Thank you!

Darren Clark

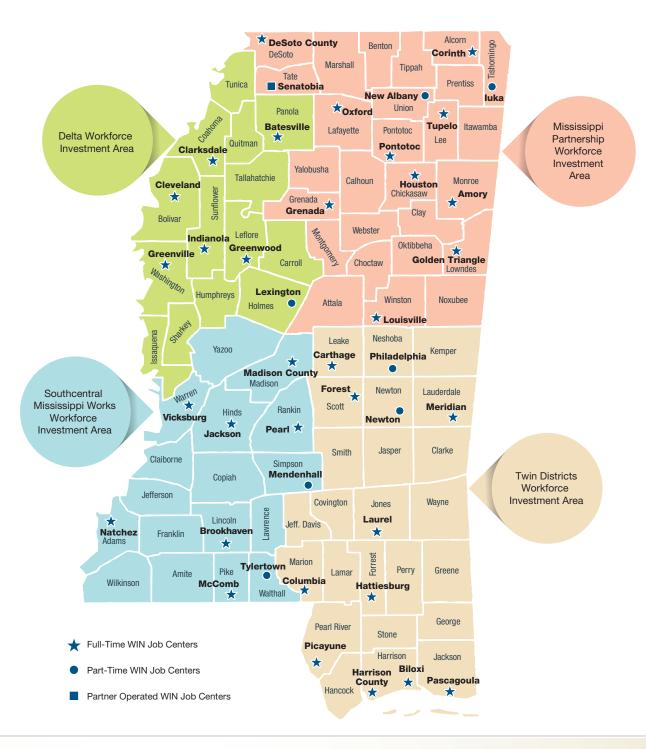


Local Workforce Investment Areas and WIN Job Centers

WIN Job Centers provide easy access to a variety of services — employment, education, training, human resource services and assistance to community leaders working on economic development projects.

The WIN Job Centers provide vast and comprehensive services. As the state's workforce broker, WIN Job Centers connect people with jobs.





Amory

662-256-2618 1619 Highway 25 P.O. Box 415 Amory, MS 38821-0415

Batesville

662-563-7318 103-16 Woodland Road P.O. Box 1511 Batesville, MS 38606-1511

Biloxi

228-388-7997 2306 Pass Road P.O. Box 4647 Biloxi, MS 39535-4647

Brookhaven

601-833-3511 545 Brookway Blvd. P.O. Box 790 Brookhaven, MS 39602-0790

Carthage

601-267-9282 202 C.O. Brooks St. Carthage, MS 39051-4262

Clarksdale

662-624-9001 236 Sharkey Ave., 3rd floor Federal Building P.O. Box 640 Clarksdale, MS 38614-0640

Cleveland

662-843-2704 119 N. Commerce Ave. P.O. Box 1750 Cleveland, MS 38732-1750

Columbia

601-736-2628 1111 Highway 98 Columbia, MS 39429-3701 **Columbus** (Golden Triangle) 662-328-6876 5000 N. Frontage Road Columbus, MS 39701-9412

Corinth

662-696-2336 2759 S. Harper Road Corinth, MS 38834-2050

DeSoto County

662-342-4002 7320 Highway 51 N P.O. Box 186 Southaven, MS 38671

Forest

601-469-2851 536 Deerfield Drive Forest, MS 39074-6005

Greenville

662-332-8101 Delta Plaza Shopping Center 800 Martin Luther King Blvd., Suite C54 P.O. Box 5279 Greenville, MS 38704-5279

Greenwood

662-459-4600 812 W. Park Ave. P.O. Box 554 Greenwood, MS 38935-0554

Grenada

662-226-2911 1229-A Sunset Drive Grenada, MS 38901

Harrison County

228-897-6900 10162 Southpark Drive P.O. Box 2849 Gulfport, MS 39505-2849 Hattiesburg

601-584-1202 1911 Arcadia Street Hattiesburg, MS 39401-5428

Houston

662-456-1561 210 S. Monroe St. Houston, MS 38851

Indianola

662-887-2502 226 N. Martin Luther King Drive P.O. Box 963 Indianola, MS 38751-0963

luka

662-423-9231 1107 Maria Lane luka, MS 38852-1120

Jackson

601-321-7931 5959 I-55 N. Frontage Road. Suite C Jackson, MS 39213

Laurel

601-399-4000 2139 Highway 15 N, Suite D Laurel, MS 39440

Lexington

662-834-2426 303 Yazoo Street Lexington, MS 39095

Louisville

662-773-5051 600 N. Court Ave., Suite B Louisville, MS 39339-2023

Madison County

601-859-7609 152 Watford Parkway Drive P.O. Box 450 Canton, MS 39046-0450

McComb

601-684-4421 416 Marion Ave. P.O. Box 1306 McComb. MS 39649-1306

Mendenhall

601-847-1322 150 W. Court Ave. Mendenhall, MS 39114-3550

Meridian

601-553-9511 2000 Highway 19 N Meridian, MS 39307-4906

Natchez

601-442-0243 107 Colonel John Pitchford Pkwy. P.O. Box 810 Natchez, MS 39121-0810

New Albany

662-692-1502 301 North St. New Albany, MS 38652

Newton

601-683-2021 107 Adams St. Newton, MS 39345-2642

662-234-3231 204 Colonnade Cove. Suite 1 Oxford, MS 38655-5407

Pascagoula

228-762-4713 1604 Denny Ave. P.O. Box 1058

601-321-5441 212 Saint Paul St. Pearl, MS 39208-5134 **Philadelphia**

601-389-3431 1016 Saxon Airport Road Philadelphia, MS 39350

Picavune

601-798-3472 2005 Wildwood Road Picayune, MS 39466

Pontotoc

662-489-3956 182 Highway 15 N

Senatobia

662-562-3351 **NW Community College** 4975 Highway 51 N Senatobia, MS 38668

Tupelo

662-842-4371 Belden, MS 38826

601-222-2161 200 Ball Ave., Courthouse

Oxford

Pascagoula, MS 39568-1058

Pearl

Pontotoc, MS 38863-2923

3200 Adams Farm Road, Suite 4

Tylertown

Tylertown, MS 39667-2170

Vicksburg

601-638-1452 1625 Monroe Street Vicksburg, MS 39180

WIN Job Center locations are subject to change. Some locations are parttime offices. A complete listing of offices and their hours can be found online at mdes.ms.gov

R-062014

Funding and Expenditures

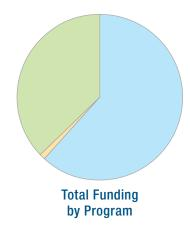
TOTAL EXPENDITURES BY PROGRAM

Program	Personal Services	Travel	Contractual Service	Commodities	Capital Outlay other than equipment	Capital Outlay Equipment	Subsidies, Loans, and Grants	Total Expenditure
Employment Service	\$10,861,328.00	\$202,410.00	\$9,736,282.00	\$178,652.00	\$0.00	\$121,940.00	\$30,733,906.00	\$51,834,518.00
Labor Market Information	\$625,838.00	\$4,726.00	\$92,011.00	\$5,186.00	\$0.00	\$0.00	\$1,343.00	\$729,104.00
Unemployment Insurance	\$15,597,098.00	\$213,992.00	\$14,390,998.00	\$274,880.00	\$0.00	\$629,516.00	\$34,726.00	\$31,141,210.00
TOTAL	\$27,084,264.00	\$421,128.00	\$24,219,291.00	\$458,718.00	\$0.00	\$751,456.00	\$30,769,975.00	\$83,704,832.00

SOURCE OF FUNDING BY PROGRAM

Program	Federal	State	Other	Total
Employment Service	\$51,834,518.00	\$0.00	\$0.00	\$51,834,518.00
Labor Market Information	\$729,104.00	\$0.00	\$0.00	\$729,104.00
Unemployment Insurance	\$28,816,492.00	\$0.00	\$2,324,718.00	\$31,141,210.00
TOTAL	\$81,279,114.00	\$0.00	\$2,324,718.00	\$83,704,832.00

The Mississippi Department of Employment Security is included in the state of Mississippi's Comprehensive Annual Financial Report (CAFR). The CAFR can be found at www.dfa.state.ms.us under Direct Links, State Financial Information, 2014 CAFR/Supplement to CAFR.



Performance Measures

REGISTRATIONS

Staff-Assisted Registrations	152,240
Self-Service Registrations	67,691
Total Job Seeker Registrations	219,931
On-the-Job Training Enrollments	1,253
ITA Enrollments	1,311

JOB PLACEMENTS BY EMPLOYERS

Number of Employers Placing Job Orders	15,224
Number of Job Orders Placed	23,868
Number of Job Openings	108,796
Customers Placed in Jobs	32,487

Wagner-Peyser Common Measures

			PY 2013					
Wagner-Peyser	Approved Levels	80% Negotiated	Actuals 1st QTR	Actuals 2nd QTR	Actuals 3rd QTR	Actuals 4th QTR		
Entered Employment Rate	51%	40.8%	58%	58%	51%	60%		
Employment Retention Rate	77%	61.6%	83%	84%	77%	84%		
Average Earnings	\$10,000	\$8,000	\$10,192	\$10,105	\$10,361	\$11,341		

Workforce Investment Act (WIA) Quarterly Reports Overall State at a Glance

ADULT

WIA Common Measure	Negotiated	80%	1st Qtr.	2nd Qtr.	3rd Qtr.	4th Qtr.	Cumulative 4-qtr.
Entered Employment	60.2%	48.1%	71.1%	75.5%	73.4%	76.8%	74.2%
Retention Rate	82.3%	65.8%	81.6%	87.3%	89.8%	91.4%	87.1%
Average Earnings	\$12,097	\$9,677.6	\$11,215.2	\$11,387	\$12,679.5	\$11,891.7	\$11,690.4

DISLOCATED WORKER

WIA Common Measures	Negotiated	80%	1st Qtr.	2nd Qtr.	3rd Qtr.	4th Qtr.	Cumulative 4-qtr.
Entered Employment	60.3%	48.2%	61.9%	65.7%	62.3%	76.9%	67.5%
Employment Retention Rate	82.2%	65.7%	79.7%	84.4%	89.2%	87.0%	84.9%
Average Earnings	\$13,348	\$10,678.4	\$11,484.0	\$11,023	\$12,749.5	\$12,777.2	\$11,840

YOUTH

WIA Common Measures	Negotiated	80%	1st Qtr.	2nd Qtr.	3rd Qtr.	4th Qtr.	Cumulative 4-qtr.
Placement in Employment or Education	71.5%	57.2%	72.2%	77.8%	77.3%	72.3%	76.7%
Attainment of Degree or Certification	78.7%	62.9%	86.9%	97.1%	97.0%	93.9%	96.1%
Literacy or Numeracy Gains	71.1%	56.8%	85.0%	88.2%	85.1%	70.9%	84.5%

KEY FOR THE TABLE ABOVE

Green indicates within 80% of negotiated Gold indicates less than 80% of negotiated Cyan indicates at or above negotiated

WIA Common Measures Definitions

ADULT - ENTERED EMPLOYMENT RATE

Of those who are not employed at the date of participation: # of adult participants who are employed in the first quarter after the exit quarter / # of adult participants who exit during the quarter

ADULT - ENTERED RETENTION RATE

Of those who are employed in the first quarter after the exit quarter: # of adult participants who are employed in both the second and third quarters after the exit quarter / # of adult participants who exit during the quarter

ADULT - AVERAGE EARNINGS

Of those adult participants who are employed in the first, second, and third quarters after the exit quarter: Total earnings in the second plus the total earnings in the third quarters after the exit quarter / # of adult participants who exit during the quarter

DISLOCATED WORKER - ENTERED EMPLOYMENT RATE

Of those who are not employed at the date of participation: # of dislocated worker participants who are employed in the first quarter after the exit quarter / # of dislocated worker participants who exit during the quarter

DISLOCATED WORKER - ENTERED RETENTION RATE

Of those who are employed in the first quarter after the exit quarter: # of dislocated worker participants who are employed in both the second and third quarters after the exit quarter / # of dislocated worker participants who exit during the quarter

DISLOCATED WORKER – AVERAGE EARNINGS

Of those dislocated worker participants who are employed in the first, second, and third quarters after the exit quarter: Total earnings in the second plus the total earnings in the third quarters after the exit quarter / # of dislocated worker participants who exit during the quarter

YOUTH PLACED IN EMPLOYMENT OR EDUCATION

Of those who are not in post-secondary education or employment (including the military) at the date of participation: # of youth participants who are in employment (including the military) or enrolled in post-secondary education and/or advanced training/occupational skills training in the first quarter after the exit quarter / # of youth participants who exit during the quarter

YOUTH WHO ATTAINED A DEGREE OR CERTIFICATE

Of those enrolled in education (at the date of participation or at any point during the program): # of youth participants who attain a diploma, GED, or certificate by the end of the third quarter after the exit quarter / # of youth participants who exit during the quarter

YOUTH WITH LITERACY AND NUMERACY GAINS

Of those out-of-school youth who are basic skills deficient: # of youth participants who increase one or more educational functioning levels / # of youth participants who have completed a year in the program (i.e., one year from the date of first youth program service) plus the # of youth participants who exit before completing a year in the youth program

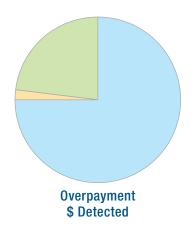
Unemployment Insurance

CORE MEASURES

UI Core Measures	DOL Acceptable Level of Performance (greater than)	DOL AcceptLP (less than)	MDES Performance Qtr ending 9/2013	MDES Performance Qtr ending 12/2013	MDES Performance Qtr ending 3/2014	MDES Performance Qtr ending 6/2014
First Payment Promptness	87%		89.2%	89.9%	87.6%	90%
Nonmonetary Determination Time Lapse	80%		81.1%	90%	79.8%	81.6%
Nonmonetary Determination Quality Separations	75%		61.3%	58.6%	53.3%	83.3%
Nonmonetary Determination Quality Nonseparations	75%		100%	93.3%	93.1%	100%
New Employer Status Determinations Time Lapse	70%		85.1%	83.3%	80.1%	88.5%
Lower Authority Appeals Quality %	80%		95%	85%	95%	95%
Average Age of Pending Lower Authority Appeals		30 days	21.6	29.3	15.7	9.8
Average Age of Pending Higher Authority Appeals		40 days	22.5	30.3	21.5	34.3

FRAUD PREVENTION

Methods of Detection	# Cases Detected	Overpayment \$ Detected	
Wage Crossmatch	5,410	\$5,752,714.00	
Interstate Benefits Crossmatch	192	\$148,652.00	
National & State Directory of New Hire	4,775	\$1,750,571.00	
TOTAL	10,377	\$7,651,937.00	



UNEMPLOYMENT INSURANCE ACTIVITIES

Employers Paying UI Tax	52,062
UI Tax Collected	\$168,876,090.94
Trust Fund Balance	\$541,890,781.69
Transfer to WET Fund	\$20,657,321.44
Regular Claims	127,636
Regular Benefits Paid	\$158,289,853.00
Emergency Unemployment Compensation (EUC): Payments for July - December 2013	\$58,701,606

UI PERFORMS CORE MEASURES

BENEFITS MEASURES ACCEPTABLE LEVELS OF PERFORMANCE

First Payment Promptness: % of all 1st payments made within 14/21 days after the week ending date of the first compensable week in the benefit year (excludes Workshare, episodic claims such as DUA, and retroactive payments for a compensable waiting period).	>87%
Nonmonetary Determination Time Lapse: % of Nonmonetary Determinations (Separations and Nonseparations) made within 21 days of the date of detection of any nonmonetary issue that had the potential to affect the claimant's benefit rights.	>80%
Nonmonetary Determination Quality- Nonseparations: % of Nonseparation Determinations with Quality Scores equal to or greater than 95 points, based on the evaluation results of quarterly samples selected from the universe of nonseparation determinations.	>75%
Nonmonetary Determination Quality- Separations: % of Separation Determinations with Quality Scores equal to or greater than 95 points, based on the evaluation results of quarterly samples selected from the universe of separation determinations.	>75%

Detection of Overpayments:	≥50% and <95% of detectable/
% of detectable, recoverable overpayments estimated by the Benefit Accuracy Measurement survey that were established for recovery.	recoverable overpayments are established for recovery

APPEALS MEASURES Acceptable Levels of Performance

Average Age of Pending Lower Authority Appeals: The sum of the ages, in days from filing, of all pending Lower Authority Appeals divided by the number of Lower Authority Appeals.	<30 Days
Average Age of Pending Higher Authority Appeals: The sum of the ages, in days from filing, of all pending Higher Authority Appeals divided by the number of Higher Authority Appeals.	<40 Days
Lower Authority Appeals Quality: % of Lower Authority Appeals with Quality Scores equal to or greater than 85% of potential points, based on the evaluation results of quarterly samples selected from the universe of lower authority benefit appeal hearings.	>80%

TAX MEASURES Acceptable Levels of Performance

New Employer Status Determinations Time Lapse: % of New Employer Status Determinations made within 90 days of the last day in the quarter in which the business became liable.	>70%
Tax Quality:	No more than 3 tax functions failing TPS in any year
Tax Performance System (TPS) assessment of the accuracy and completeness of the tax program determined by scoring, on a pass/fail basis, samples of the 13 tax functions.	No single tax function failing for 3 consecutive years

REEMPLOYMENT MEASURE Acceptable Levels of Performance

Facilitate Reemployment:	>61%*
% of UI claimants who are reemployed within the quarter following the quarter in which they received their first UI payment.	>0170

^{*} Mississippi's Acceptable Level of Performance: >61% for Calender Year 2011. Note: This is based on the percentage of UI claimants who received a first payment in a calendar quarter who are reemployed in the subsequent quarter.

First Payment Promptness: % of Intrastate UI 1st Payments (full weeks only) made within 14/21 days after the week ending date of the first compensable week in the benefit year.	>87%
First Payment Promptness:	
% of Intrastate UI 1st Payments (full weeks only) made within 35 days after the week ending date of the first compensable week in the benefit year.	>93%
First Payment Promptness:	
% of Interstate UI 1st Payments (full weeks only) made within 14/21 days after the week ending date of the first compensable week in the benefit year.	>70%
First Payment Promptness:	
% of Interstate UI 1st Payments (full weeks only) made within 35 days after the week ending date of the first compensable week in the benefit year.	>78%
Lower Authority Appeals:	500/
% of Lower Authority Appeals decided within 30 days of filing.	>60%
4% of Lower Authority Appeals decided within 45 days of filing.	>80%

Work Opportunity Tax Credit

FY2014 Statistical Report for July 1, 2013 - June 30, 2014

Total number of applications received	39,342
Total number of certifications issued	13,276
Total number of denials issued	3,123
Total number of applications pending	34,528
Total number of employers submitting applications, receiving certifications, or receiving denials	4,709
TOTAL OF POTENTIAL TAX CREDITS	\$33,787,800.00

Program Year 2014 Individual Training Accounts Summary

Provider Name	Course/Major Description	Total Participants Trained	Total Budgeted Amount	Total Amount Per Provider	Cost per Participants
Access Training Incorporated	Health Related Occupations	5	\$11,900.00	\$11,900.00	\$2,380.00
Ace Training Center, Inc.	Truck Driving	101	\$343,850.00	\$343,850.00	\$3,404.46
Alcorn State University School of Nursing	Health Related Occupations	16	\$42,000.00	\$42,000.00	\$2,625.00
Bevill State Community College	Health Related Occupations	5	\$5,863.45	\$5,863.45	\$1,172.69
Central Louisiana Technical Community College - Ferriday Campus	Health Related Occupations	7	\$16,156.40	\$16,156.40	\$2,308.06
CNA Training Center, Inc.	Health Related Occupations	58	\$145,000.00	\$145,000.00	\$2,500.00
Cook area Cooperation to Callege	Academic Classes	1	\$1,100.00	\$18,785.06	\$1,341.79
Coahoma Community College	Health Related Occupations	13	\$17,685.06		
Compusystems, Incorporated	Health Related Occupations	5	\$5,000.00	\$5,000.00	\$1,000.00
	Health Related Occupations	60	\$79,911.01	\$118,697.01	\$1,541.52
Copiah-Lincoln Community College	Truck Driving	11	\$35,216.00		
	Welding Occupations	6	\$3,570.00		
Corinth Academy of Cosmetology	Cosmetology/Barbering	1	\$706.00	\$706.00	\$706.00
CRW Truck Driving Training School	Truck Driving	13	\$45,900.00	\$45,900.00	\$3,530.77
	Academic Classes	25	\$53,434.45		
Delta State University	Computer Occupations	3	\$5,563.25	\$66,471.70	\$2,077.24
	Health Related Occupations	4	\$7,474.00	.00	

Provider Name	Course/Major Description	Total Participants Trained	Total Budgeted Amount	Total Amount Per Provider	Cost per Participants
	Automotive Occupations	3	\$4,826.01	\$47,117.46	\$2,141.70
	Health Related Occupations	11	\$22,191.00		
East Central Community College	Service Occupations	1	\$2,600.45		
	Truck Driving	7	\$17,500.00		
	Academic Classes	5	\$3,903.10		
	Building & Construction Trades	1	\$240.00		\$885.09
East Mississippi Community College	Health Related Occupations	17	\$16,373.22	\$27,437.72	
	Manufacturing	4	\$480.00		
	Truck Driving	4	\$6,441.40		
Healing Touch Career College	Health Related Occupations	1	\$6,000.00	\$6,000.00	\$6,000.00
	Business Occupations	2	\$5,349.70	\$73,859.14	\$1,758.55
	Computer Occupations	1	\$1,184.00		
Llindo Community Callana	Electrical Occupations	1	\$1,338.70		
Hinds Community College	Health Related Occupations	35	\$61,929.39		
	Service Occupations	2	\$2,927.35		
	Welding Occupations	1	\$1,130.00		
	Business Occupations	1	\$1,000.00		
Holmes Community College	Electrical Occupations	4	\$3,500.00	\$49,335.72	\$1,591.47
	Health Related Occupations	25	\$43,620.72		
	Maintenance Occupations	1	\$1,215.00		

Provider Name	Course/Major Description	Total Participants Trained	Total Budgeted Amount	Total Amount Per Provider	Cost per Participants
	Health Related Occupations	123	\$70,120.60		
Harvanah a Carrayan ha Callana	Production Machine Occ.	1	\$1,000.00	Фол 400 00	# 077.00
Itawamba Community College	Truck Driving	16	\$24,000.00	\$95,489.60	\$677.23
	Welding Occupations	1	\$369.00		
	Building & Construction Trades	4	\$2,856.00		
Jones County Junior College	Health Related Occupations	28	\$55,838.74	\$62,758.74	\$1,845.85
	Truck Driving	2	\$4,064.00		
Louisiana Delta Community College	Health Related Occupations	1	\$2,421.34	\$2,421.34	\$2,421.34
	Academic Classes	1	\$323.00		\$2,018.83
	Health Related Occupations	54	\$113,810.38		
Marialian Camarayaity Callana	Production Machine Occ.	1	\$1,238.00	\$10710C F0	
Meridian Community College	Service Occupations	1	\$2,819.95	\$127,186.58	
	Truck Driving	3	\$6,833.25		
	Welding Occupations	3	\$2,162.00		
Midwest Technical Institute dba Delta Technical College	Truck Driving	3	\$7,500.00	\$7,500.00	\$2,500.00
Mississippi College	Health Related Occupations	1	\$999.00	\$999.00	\$999.00
Mississippi Community College Foundation	Academic Classes	4	\$7,000.00	\$7,000.00	\$1,750.00
Mississippi Construction Education Foundation	Building & Construction Trades	1	\$875.00	\$875.00	\$875.00
Missipainni Dolta Community Callaga	Health Related Occupations	58	\$129,031.26	¢121 102 01	\$2,185.05
Mississippi Delta Community College	Truck Driving	2	\$2,071.95	\$131,103.21	

Provider Name	Course/Major Description	Total Participants Trained	Total Budgeted Amount	Total Amount Per Provider	Cost per Participants
	Academic Classes	6	\$18,205.07		
	Business Occupations	8	\$16,495.25		
	Health Related Occupations	78	\$102,233.12		
Mississippi Gulf Coast Community College	Maintenance Occupations	1	\$2,513.90	\$159,215.61	\$1,545.78
	Production Machine Occ.	1	\$1,310.00		
	Service Occupations	8	\$16,728.27		
	Welding Occupations	1	\$1,730.00		
NAC - i - i - i - i - i - i - i - i - i -	Academic Classes	3	\$6,000.00	\$12,000.00	\$2,400.00
Mississippi University for Women	Health Related Occupations	2	\$6,000.00		
Mississippi Valley State University	Academic Classes	4	\$8,000.00	\$8,000.00	\$2,000.00
	Academic Classes	2	\$1,180.00		\$1,094.67
North cost Michigainni Community Callaga	Computer Occupations	1	\$1,500.00	\$07.40F.F1	
Northeast Mississippi Community College	Health Related Occupations	85	\$93,495.51	\$97,425.51	
	Maintenance Occupations	1	\$1,250.00		
	Electrical Occupations	1	\$777.00		
	Health Related Occupations	60	\$77,131.53		
Nauthorest Missississis (Community College	Maintenance Occupations	1	\$1,625.00	\$00.017.50	Φ1 007 0 4
Northwest Mississippi Community College	Production Machine Occ.	4	\$2,925.00	\$89,617.53	\$1,227.64
	Truck Driving	6	\$6,764.00		
	Welding Occupations	1	\$395.00		

Provider Name	Course/Major Description	Total Participants Trained	Total Budgeted Amount	Total Amount Per Provider	Cost per Participants
	Academic Classes	2	\$3,868.00		
	Building & Construction Trades	1	\$300.00		
	Business Occupations	2	\$3,456.00		
Doord Divor Commonwith College	Electrical Occupations	5	\$9,475.00	¢405 004 00	¢4.040.00
Pearl River Community College	Health Related Occupations	85	\$159,891.68	\$195,901.68	\$1,813.90
	Maintenance Occupations	3	\$7,566.00		
	Truck Driving	4	\$7,370.00		
	Welding Occupations	6	\$3,975.00		
Phillips Community College UA-Helena Campus	Health Related Occupations	1	\$1,395.10	\$1,395.10	\$1,395.10
SouthEastern Career Training Centers, Inc.	Truck Driving	56	\$174,575.00	\$174,575.00	\$3,117.41
	Health Related Occupations	21	\$47,806.43	\$61,240.43	\$2,355.40
Southwest Mississippi Community College	Service Occupations	1	\$1,713.00		
	Truck Driving	4	\$11,721.00		
Stepping Stones Career and Community Center	Health Related Occupations	14	\$13,490.00	\$13,490.00	\$963.57
Systems IT, Inc.	Computer Occupations	3	\$7,500.00	\$7,500.00	\$2,500.00
Truck Driver Institute, Inc.	Truck Driving	33	\$112,500.00	\$112,500.00	\$3,409.09
University of Mississippi	Academic Classes	14	\$18,265.00	\$18,265.00	\$1,304.64
University of Mississippi Medical Center-Student Affairs	Health Related Occupations	5	\$15,000.00	\$15,000.00	\$3,000.00
Liniversity of Courthern Mississippi	Health Related Occupations	2	\$5,500.00	\$25,854.64	\$3,693.52
University of Southern Mississippi	Service Occupations	5	\$20,354.64	Ψ20,004.04	φა,0 9 ა.32
Waldrip Center for Therapeutic Massage, Inc.	Massage Therapy	1	\$500.00	\$500.00	\$500.00
TOTAL		1311	\$2,451,893.63	\$2,451,893.63	\$1,870.25

Local Workforce Investment Areas PY2014 Individual Training Accounts

Local Area	Provider Name	Course major	# of participants	Total Amount
Delta	Ace Training Center, Inc.	Truck Driving	8	\$24,000.00
Delta	Coahoma Community College	Health Related Occupations	13	\$17,685.06
Delta	Compusystems, Incorporated	Health Related Occupations	5	\$5,000.00
Delta	CRW Truck Driving Training School	Truck Driving	1	\$3,000.00
Delta	Delta State University	Academic Classes	22	\$47,634.45
Delta	Delta State University	Computer Occupations	3	\$5,563.25
Delta	Delta State University	Health Related Occupations	4	\$7,474.00
Delta	Hinds Community College	Health Related Occupations	2	\$4,089.00
Delta	Hinds Community College	Welding Occupations	1	\$1,130.00
Delta	Holmes Community College	Electrical Occupations	3	\$3,000.00
Delta	Holmes Community College	Health Related Occupations	13	\$23,062.59
Delta	Holmes Community College	Maintenance Occupations	1	\$1,215.00
Delta	Mississippi Delta Community College	Health Related Occupations	57	\$127,531.26
Delta	Mississippi Delta Community College	Truck Driving	2	\$2,071.95
Delta	Mississippi Valley State University	Academic Classes	4	\$8,000.00
Delta	Northwest Mississippi Community College	Health Related Occupations	17	\$23,787.78
Delta	Phillips Community College UA-Helena Campus	Health Related Occupations	1	\$1,395.10
Delta	SouthEastern Career Training Centers, Inc.	Truck Driving	24	\$69,075.00
Delta	University of Mississippi	Academic Classes	2	\$4,000.00
Mississippi Partnership	Ace Training Center, Inc.	Truck Driving	4	\$10,000.00
Mississippi Partnership	Bevill State Community College	Health Related Occupations	5	\$5,863.45

Local Area	Provider Name	Course major	# of participants	Total Amount
Mississippi Partnership	Coahoma Community College	Academic Classes	1	\$1,100.00
Mississippi Partnership	Corinth Academy of Cosmetology	Cosmetology/Barbering	1	\$706.00
Mississippi Partnership	Delta State University	Academic Classes	2	\$2,800.00
Mississippi Partnership	East Central Community College	Health Related Occupations	3	\$2,298.00
Mississippi Partnership	East Mississippi Community College	Academic Classes	5	\$3,903.10
Mississippi Partnership	East Mississippi Community College	Building & Construction Trades	1	\$240.00
Mississippi Partnership	East Mississippi Community College	Health Related Occupations	17	\$16,373.22
Mississippi Partnership	East Mississippi Community College	Manufacturing	4	\$480.00
Mississippi Partnership	East Mississippi Community College	Truck Driving	4	\$6,441.40
Mississippi Partnership	Holmes Community College	Business Occupations	1	\$1,000.00
Mississippi Partnership	Holmes Community College	Electrical Occupations	1	\$500.00
Mississippi Partnership	Holmes Community College	Health Related Occupations	7	\$9,710.00
Mississippi Partnership	Itawamba Community College	Health Related Occupations	123	\$70,120.60
Mississippi Partnership	Itawamba Community College	Production Machine Occ.	1	\$1,000.00
Mississippi Partnership	Itawamba Community College	Truck Driving	16	\$24,000.00
Mississippi Partnership	Itawamba Community College	Welding Occupations	1	\$369.00
Mississippi Partnership	Meridian Community College	Health Related Occupations	5	\$7,768.25
Mississippi Partnership	Midwest Technical Institute dba Delta Technical College	Truck Driving	3	\$7,500.00
Mississippi Partnership	Mississippi Community College Foundation	Academic Classes	2	\$3,000.00
Mississippi Partnership	Mississippi Delta Community College	Health Related Occupations	1	\$1,500.00
Mississippi Partnership	Mississippi University for Women	Academic Classes	3	\$6,000.00
Mississippi Partnership	Mississippi University for Women	Health Related Occupations	2	\$6,000.00

Local Area	Provider Name	Course major	# of participants	Total Amount
Mississippi Partnership	Northeast Mississippi Community College	Academic Classes	2	\$1,180.00
Mississippi Partnership	Northeast Mississippi Community College	Computer Occupations	1	\$1,500.00
Mississippi Partnership	Northeast Mississippi Community College	Health Related Occupations	85	\$93,495.51
Mississippi Partnership	Northeast Mississippi Community College	Maintenance Occupations	1	\$1,250.00
Mississippi Partnership	Northwest Mississippi Community College	Electrical Occupations	1	\$777.00
Mississippi Partnership	Northwest Mississippi Community College	Health Related Occupations	41	\$49,969.11
Mississippi Partnership	Northwest Mississippi Community College	Maintenance Occupations	1	\$1,625.00
Mississippi Partnership	Northwest Mississippi Community College	Production Machine Occ.	4	\$2,925.00
Mississippi Partnership	Northwest Mississippi Community College	Truck Driving	6	\$6,764.00
Mississippi Partnership	Northwest Mississippi Community College	Welding Occupations	1	\$395.00
Mississippi Partnership	SouthEastern Career Training Centers, Inc.	Truck Driving	6	\$13,000.00
Mississippi Partnership	Stepping Stones Career and Community Center	Health Related Occupations	14	\$13,490.00
Mississippi Partnership	Truck Driver Institute, Inc.	Truck Driving	3	\$7,500.00
Mississippi Partnership	University of Mississippi	Academic Classes	7	\$7,580.00
Mississippi Partnership	University of Mississippi Medical Center-Student Affairs	Health Related Occupations	2	\$4,500.00
Mississippi Partnership	Waldrip Center for Therapeutic Massage, Inc.	Massage Therapy	1	\$500.00
Southcentral Miss. Works	Access Training Incorporated	Health Related Occupations	5	\$11,900.00
Southcentral Miss. Works	Ace Training Center, Inc.	Truck Driving	71	\$249,550.00
Southcentral Miss. Works	Alcorn State University School of Nursing	Health Related Occupations	16	\$42,000.00
Southcentral Miss. Works	Central Louisiana Technical Community College - Ferriday Campus	Health Related Occupations	7	\$16,156.40
Southcentral Miss. Works	CNA Training Center, Inc.	Health Related Occupations	58	\$145,000.00
Southcentral Miss. Works	Copiah-Lincoln Community College	Health Related Occupations	60	\$79,911.01

Local Area	Provider Name	Course major	# of participants	Total Amount
Southcentral Miss. Works	Copiah-Lincoln Community College	Truck Driving	11	\$35,216.00
Southcentral Miss. Works	Copiah-Lincoln Community College	Welding Occupations	6	\$3,570.00
Southcentral Miss. Works	CRW Truck Driving Training School	Truck Driving	9	\$32,400.00
Southcentral Miss. Works	Delta State University	Academic Classes	1	\$3,000.00
Southcentral Miss. Works	Hinds Community College	Business Occupations	2	\$5,349.70
Southcentral Miss. Works	Hinds Community College	Computer Occupations	1	\$1,184.00
Southcentral Miss. Works	Hinds Community College	Electrical Occupations	1	\$1,338.70
Southcentral Miss. Works	Hinds Community College	Health Related Occupations	33	\$57,840.39
Southcentral Miss. Works	Hinds Community College	Service Occupations	2	\$2,927.35
Southcentral Miss. Works	Holmes Community College	Health Related Occupations	4	\$8,965.85
Southcentral Miss. Works	Louisiana Delta Community College	Health Related Occupations	1	\$2,421.34
Southcentral Miss. Works	Meridian Community College	Health Related Occupations	1	\$2,250.00
Southcentral Miss. Works	Mississippi College	Health Related Occupations	1	\$999.00
Southcentral Miss. Works	Mississippi Community College Foundation	Academic Classes	2	\$4,000.00
Southcentral Miss. Works	Northwest Mississippi Community College	Health Related Occupations	1	\$32.00
Southcentral Miss. Works	Pearl River Community College	Health Related Occupations	1	\$2,500.00
Southcentral Miss. Works	SouthEastern Career Training Centers, Inc.	Truck Driving	15	\$54,000.00
Southcentral Miss. Works	Southwest Mississippi Community College	Health Related Occupations	20	\$45,329.43
Southcentral Miss. Works	Southwest Mississippi Community College	Service Occupations	1	\$1,713.00
Southcentral Miss. Works	Southwest Mississippi Community College	Truck Driving	4	\$11,721.00
Southcentral Miss. Works	Systems IT, Inc.	Computer Occupations	2	\$5,000.00
Southcentral Miss. Works	University of Mississippi	Academic Classes	3	\$4,325.00

Local Area	Provider Name	Course major	# of participants	Total Amount
Southcentral Miss. Works	University of Mississippi Medical Center-Student Affairs	Health Related Occupations	3	\$10,500.00
Southcentral Miss. Works	University of Southern Mississippi	Health Related Occupations	1	\$2,500.00
Twin Districts	Ace Training Center, Inc.	Truck Driving	18	\$60,300.00
Twin Districts	CRW Truck Driving Training School	Truck Driving	3	\$10,500.00
Twin Districts	East Central Community College	Automotive Occupations	3	\$4,826.01
Twin Districts	East Central Community College	Health Related Occupations	8	\$19,893.00
Twin Districts	East Central Community College	Service Occupations	1	\$2,600.45
Twin Districts	East Central Community College	Truck Driving	7	\$17,500.00
Twin Districts	Healing Touch Career College	Health Related Occupations	1	\$6,000.00
Twin Districts	Holmes Community College	Health Related Occupations	1	\$1,882.28
Twin Districts	Jones County Junior College	Building & Construction Trades	4	\$2,856.00
Twin Districts	Jones County Junior College	Health Related Occupations	28	\$55,838.74
Twin Districts	Jones County Junior College	Truck Driving	2	\$4,064.00
Twin Districts	Meridian Community College	Academic Classes	1	\$323.00
Twin Districts	Meridian Community College	Health Related Occupations	48	\$103,792.13
Twin Districts	Meridian Community College	Production Machine Occ.	1	\$1,238.00
Twin Districts	Meridian Community College	Service Occupations	1	\$2,819.95
Twin Districts	Meridian Community College	Truck Driving	3	\$6,833.25
Twin Districts	Meridian Community College	Welding Occupations	3	\$2,162.00
Twin Districts	Mississippi Construction Education Foundation	Building & Construction Trades	1	\$875.00
Twin Districts	Mississippi Gulf Coast Community College	Academic Classes	6	\$18,205.07
Twin Districts	Mississippi Gulf Coast Community College	Business Occupations	8	\$16,495.25

Local Area	Provider Name	Course major	# of participants	Total Amount
Twin Districts	Mississippi Gulf Coast Community College	Health Related Occupations	78	\$102,233.12
Twin Districts	Mississippi Gulf Coast Community College	Maintenance Occupations	1	\$2,513.90
Twin Districts	Mississippi Gulf Coast Community College	Production Machine Occ.	1	\$1,310.00
Twin Districts	Mississippi Gulf Coast Community College	Service Occupations	8	\$16,728.27
Twin Districts	Mississippi Gulf Coast Community College	Welding Occupations	1	\$1,730.00
Twin Districts	Northwest Mississippi Community College	Health Related Occupations	1	\$3,342.64
Twin Districts	Pearl River Community College	Academic Classes	2	\$3,868.00
Twin Districts	Pearl River Community College	Building & Construction Trades	1	\$300.00
Twin Districts	Pearl River Community College	Business Occupations	2	\$3,456.00
Twin Districts	Pearl River Community College	Electrical Occupations	5	\$9,475.00
Twin Districts	Pearl River Community College	Health Related Occupations	84	\$157,391.68
Twin Districts	Pearl River Community College	Maintenance Occupations	3	\$7,566.00
Twin Districts	Pearl River Community College	Truck Driving	4	\$7,370.00
Twin Districts	Pearl River Community College	Welding Occupations	6	\$3,975.00
Twin Districts	SouthEastern Career Training Centers, Inc.	Truck Driving	11	\$38,500.00
Twin Districts	Southwest Mississippi Community College	Health Related Occupations	1	\$2,477.00
Twin Districts	Systems IT, Inc.	Computer Occupations	1	\$2,500.00
Twin Districts	Truck Driver Institute, Inc.	Truck Driving	30	\$105,000.00
Twin Districts	University of Mississippi	Academic Classes	2	\$2,360.00
Twin Districts	University of Southern Mississippi	Health Related Occupations	1	\$3,000.00
Twin Districts	University of Southern Mississippi	Service Occupations	5	\$20,354.64
	TOTAL			

DELTA INDIVIDUAL TRAINING ACCOUNTS

Provider Name	Course/Major Description	Total Participants Trained	Total Budgeted Amount	Total Amount Per Provider	Cost per Participants
Ace Training Center, Inc.	Truck Driving	8	\$24,000.00	\$24,000.00	\$3,000.00
Coahoma Community College	Health Related Occupations	13	\$17,685.06	\$17,685.06	\$1,360.39
Compusystems, Incorporated	Health Related Occupations	5	\$5,000.00	\$5,000.00	\$1,000.00
CRW Truck Driving Training School	Truck Driving	1	\$3,000.00	\$3,000.00	\$3,000.00
	Academic Classes	22	\$47,634.45		
Delta State University	Computer Occupations	3	\$5,563.25	\$60,671.70	\$2,092.13
	Health Related Occupations	4	\$7,474.00		
Llinda Caranavrita Callana	Health Related Occupations	2	\$4,089.00	\$5,219.00	\$1,739.67
Hinds Community College	Welding Occupations	1	\$1,130.00		
	Electrical Occupations	3	\$3,000.00	\$27,277.59	\$1,604.56
Holmes Community College	Health Related Occupations	13	\$23,062.59		
	Maintenance Occupations	1	\$1,215.00		
Missississis Polto Community College	Health Related Occupations	57	\$127,531.26	¢100 600 01	40.400.00
Mississippi Delta Community College	Truck Driving	2	\$2,071.95	\$129,603.21	\$2,196.66
Mississippi Valley State University	Academic Classes	4	\$8,000.00	\$8,000.00	\$2,000.00
Northwest Mississippi Community College	Health Related Occupations	17	\$23,787.78	\$23,787.78	\$1,399.28
Phillips Community College UA-Helena Campus	Health Related Occupations	1	\$1,395.10	\$1,395.10	\$1,395.10
SouthEastern Career Training Centers, Inc.	Truck Driving	24	\$69,075.00	\$69,075.00	\$2,878.13
University of Mississippi	Academic Classes	2	\$4,000.00	\$4,000.00	\$2,000.00
TOTAL		183	\$378,714.44	\$378,714.44	\$2,069.48

MISSISSIPPI PARTNERSHIP INDIVIDUAL TRAINING ACCOUNTS

Provider Name	Course/Major Description	Total Participants Trained	Total Budgeted Amount	Total Amount Per Provider	Cost per Participants
Ace Training Center, Inc.	Truck Driving	4	\$10,000.00	\$10,000.00	\$2,500.00
Bevill State Community College	Health Related Occupations	5	\$5,863.45	\$5,863.45	\$1,172.69
Coahoma Community College	Academic Classes	1	\$1,100.00	\$1,100.00	\$1,100.00
Corinth Academy of Cosmetology	Cosmetology/Barbering	1	\$706.00	\$706.00	\$706.00
Delta State University	Academic Classes	2	\$2,800.00	\$2,800.00	\$1,400.00
East Central Community College	Health Related Occupations	3	\$2,298.00	\$2,298.00	\$766.00
	Academic Classes	5	\$3,903.10		
	Building & Construction Trades	1	\$240.00	\$27,437.72	\$885.09
East Mississippi Community College	Health Related Occupations	17	\$16,373.22		
	Manufacturing	4	\$480.00		
	Truck Driving	4	\$6,441.40		
	Business Occupations	1	\$1,000.00		\$1,245.56
Holmes Community College	Electrical Occupations	1	\$500.00	\$11,210.00	
	Health Related Occupations	7	\$9,710.00		
	Health Related Occupations	123	\$70,120.60		
" 0 "	Production Machine Occ.	1	\$1,000.00	#05.400.00	4077.00
Itawamba Community College	Truck Driving	16	\$24,000.00	\$95,489.60	\$677.23
	Welding Occupations	1	\$369.00		
Meridian Community College	Health Related Occupations	5	\$7,768.25	\$7,768.25	\$1,553.65
Midwest Technical Institute dba Delta Technical College	Truck Driving	3	\$7,500.00	\$7,500.00	\$2,500.00
Mississippi Community College Foundation	Academic Classes	2	\$3,000.00	\$3,000.00	\$1,500.00

MISSISSIPPI PARTNERSHIP INDIVIDUAL TRAINING ACCOUNTS

Provider Name	Course/Major Description	Total Participants Trained	Total Budgeted Amount	Total Amount Per Provider	Cost per Participants
Mississippi Delta Community College	Health Related Occupations	1	\$1,500.00	\$1,500.00	\$1,500.00
NAIs ais ais aid their country for the same	Academic Classes	3	\$6,000.00	ф10,000,00	ФО 400 OO
Mississippi University for Women	Health Related Occupations	2	\$6,000.00	\$12,000.00	\$2,400.00
	Academic Classes	2	\$1,180.00		
North and Minding in it Company with Callege	Computer Occupations	1	\$1,500.00	ФО7 405 5 1	¢1 004 07
Northeast Mississippi Community College	Health Related Occupations	85	\$93,495.51	\$97,425.51	\$1,094.67
	Maintenance Occupations	1	\$1,250.00		
	Electrical Occupations	1	\$777.00		\$1,156.58
	Health Related Occupations	41	\$49,969.11	\$62,455.11	
Northwest Missississis Community Calle	Maintenance Occupations	1	\$1,625.00		
Northwest Mississippi Community College	Production Machine Occ.	4	\$2,925.00		
	Truck Driving	6	\$6,764.00		
	Welding Occupations	1	\$395.00		
SouthEastern Career Training Centers, Inc.	Truck Driving	6	\$13,000.00	\$13,000.00	\$2,166.67
Stepping Stones Career and Community Center	Health Related Occupations	14	\$13,490.00	\$13,490.00	\$963.57
Truck Driver Institute, Inc.	Truck Driving	3	\$7,500.00	\$7,500.00	\$2,500.00
University of Mississippi	Academic Classes	7	\$7,580.00	\$7,580.00	\$1,082.86
University of Mississippi Medical Center-Student Affairs	Health Related Occupations	2	\$4,500.00	\$4,500.00	\$2,250.00
Waldrip Center for Therapeutic Massage, Inc.	Massage Therapy	1	\$500.00	\$500.00	\$500.00
TOTAL		389	\$395,123.64	\$395,123.64	\$1,015.74

SOUTHCENTRAL INDIVIDUAL TRAINING ACCOUNTS

Provider Name	Course/Major Description	Total Participants Trained	Total Budgeted Amount	Total Amount Per Provider	Cost per Participants
Access Training Incorporated	Health Related Occupations	5	\$11,900.00	\$11,900.00	\$2,380.00
Ace Training Center, Inc.	Truck Driving	71	\$249,550.00	\$249,550.00	\$3,514.79
Alcorn State University School of Nursing	Health Related Occupations	16	\$42,000.00	\$42,000.00	\$2,625.00
Central Louisiana Technical Community College - Ferriday Campus	Health Related Occupations	7	\$16,156.40	\$16,156.40	\$2,308.06
CNA Training Center, Inc.	Health Related Occupations	58	\$145,000.00	\$145,000.00	\$2,500.00
	Health Related Occupations	60	\$79,911.01		
Copiah-Lincoln Community College	Truck Driving	11	\$35,216.00	\$118,697.01	\$1,541.52
	Welding Occupations	6	\$3,570.00		
CRW Truck Driving Training School	Truck Driving	9	\$32,400.00	\$32,400.00	\$3,600.00
Delta State University	Academic Classes	1	\$3,000.00	\$3,000.00	\$3,000.00
	Business Occupations	2	\$5,349.70		\$1,760.00
	Computer Occupations	1	\$1,184.00		
Hinds Community College	Electrical Occupations	1	\$1,338.70	\$68,640.14	
	Health Related Occupations	33	\$57,840.39		
	Service Occupations	2	\$2,927.35		
Holmes Community College	Health Related Occupations	4	\$8,965.85	\$8,965.85	\$2,241.46
Louisiana Delta Community College	Health Related Occupations	1	\$2,421.34	\$2,421.34	\$2,421.34
Meridian Community College	Health Related Occupations	1	\$2,250.00	\$2,250.00	\$2,250.00
Mississippi College	Health Related Occupations	1	\$999.00	\$999.00	\$999.00
Mississippi Community College Foundation	Academic Classes	2	\$4,000.00	\$4,000.00	\$2,000.00
Northwest Mississippi Community College	Health Related Occupations	1	\$32.00	\$32.00	\$32.00

SOUTHCENTRAL INDIVIDUAL TRAINING ACCOUNTS

Provider Name	Course/Major Description	Total Participants Trained	Total Budgeted Amount	Total Amount Per Provider	Cost per Participants
Pearl River Community College	Health Related Occupations	1	\$2,500.00	\$2,500.00	\$2,500.00
SouthEastern Career Training Centers, Inc.	Truck Driving	15	\$54,000.00	\$54,000.00	\$3,600.00
	Health Related Occupations	20	\$45,329.43		
Southwest Mississippi Community College	Service Occupations	1	\$1,713.00	\$58,763.43	\$2,350.54
	Truck Driving	4	\$11,721.00		
Systems IT, Inc.	Computer Occupations	2	\$5,000.00	\$5,000.00	\$2,500.00
University of Mississippi	Academic Classes	3	\$4,325.00	\$4,325.00	\$1,441.67
University of Mississippi Medical Center-Student Affairs	Health Related Occupations	3	\$10,500.00	\$10,500.00	\$3,500.00
University of Southern Mississippi	Health Related Occupations	1	\$2,500.00	\$2,500.00	\$2,500.00
TOTAL		343	\$843,600.17	\$843,600.17	\$2,459.48

TWIN DISTRICTS INDIVIDUAL TRAINING ACCOUNTS

Provider Name	Course/Major Description	Total Participants Trained	Total Budgeted Amount	Total Amount Per Provider	Cost per Participants
Ace Training Center, Inc.	Truck Driving	18	\$60,300.00	\$60,300.00	\$3,350.00
CRW Truck Driving Training School	Truck Driving	3	\$10,500.00	\$10,500.00	\$3,500.00
East Central Community College	Automotive Occupations	3	\$4,826.01		\$2,358.92
	Health Related Occupations	8	\$19,893.00	\$44.040.40	
	Service Occupations	1	\$2,600.45	\$44,819.46	
	Truck Driving	7	\$17,500.00		

TWIN DISTRICTS INDIVIDUAL TRAINING ACCOUNTS

Provider Name	Course/Major Description	Total Participants Trained	Total Budgeted Amount	Total Amount Per Provider	Cost per Participants
Healing Touch Career College	Health Related Occupations	1	\$6,000.00	\$6,000.00	\$6,000.00
Holmes Community College	Health Related Occupations	1	\$1,882.28	\$1,882.28	\$1,882.28
	Building & Construction Trades	4	\$2,856.00		
Jones County Junior College	Health Related Occupations	28	\$55,838.74	\$62,758.74	\$1,845.85
	Truck Driving	2	\$4,064.00		
	Academic Classes	1	\$323.00		
	Health Related Occupations	48	\$103,792.13		\$2,055.58
Maridian Carananity Callaga	Production Machine Occ.	1	\$1,238.00	\$117,168.33	
Meridian Community College	Service Occupations	1	\$2,819.95		
	Truck Driving	3	\$6,833.25		
	Welding Occupations	3	\$2,162.00		
Mississippi Construction Education Foundation	Building & Construction Trades	1	\$875.00	\$875.00	\$875.00
	Academic Classes	6	\$18,205.07		
	Business Occupations	8	\$16,495.25		
	Health Related Occupations	78	\$102,233.12		
Mississippi Gulf Coast Community College	Maintenance Occupations	1	\$2,513.90	\$159,215.61	\$1,545.78
	Production Machine Occ.	1	\$1,310.00		
	Service Occupations	8	\$16,728.27		
	Welding Occupations	1	\$1,730.00		
Northwest Mississippi Community College	Health Related Occupations	1	\$3,342.64	\$3,342.64	\$3,342.64

TWIN DISTRICTS INDIVIDUAL TRAINING ACCOUNTS

Provider Name	Course/Major Description	Total Participants Trained	Total Budgeted Amount	Total Amount Per Provider	Cost per Participants	
	Academic Classes	2	\$3,868.00			
	Building & Construction Trades	1	\$300.00		\$1,807.49	
	Business Occupations	2	\$3,456.00			
Doord Divor Community College	Electrical Occupations	5	\$9,475.00	Ф100 401 C0		
Pearl River Community College	Health Related Occupations	84	\$157,391.68	\$193,401.68		
	Maintenance Occupations	3	\$7,566.00			
	Truck Driving	4	\$7,370.00			
	Welding Occupations	6	\$3,975.00			
SouthEastern Career Training Centers, Inc.	Truck Driving	11	\$38,500.00	\$38,500.00	\$3,500.00	
Southwest Mississippi Community College	Health Related Occupations	1	\$2,477.00	\$2,477.00	\$2,477.00	
Systems IT, Inc.	Computer Occupations	1	\$2,500.00	\$2,500.00	\$2,500.00	
Truck Driver Institute, Inc.	Truck Driving	30	\$105,000.00	\$105,000.00	\$3,500.00	
University of Mississippi	Academic Classes	2	\$2,360.00	\$2,360.00	\$1,180.00	
	Health Related Occupations	1	\$3,000.00	\$00.054.04	ФО 000 44	
University of Southern Mississippi	Service Occupations	5	\$20,354.64	\$23,354.64	\$3,892.44	
TOTAL		396	\$834,455.38	\$834,455.38	\$2,107.21	

Individual Training Account Counts, Types and Participants

ITA COUNTS BY FUND SOURCE

Fund Source Type	Funding Source Description	Number of Participants
А	Adult	930
D	Dislocated Worker	293
I	In School Youth	9
0	Out of School Youth	21
Р	NEG - Dislocated Worker Training	51
Т	Special Adult	7
Т	Special Adult	5
TOTAL		1311

MDES Narative Report by Fund Source Category				
Α	Adult	937		
D	Dislocated Worker	293		
Υ	Youth	30		
N	NEG	51		
TOTAL		1311		

Local Workforce Investment Area	Number of Students Trained	Total Amount Spent
1. Delta	183	\$378,714.44
2. MS Partnership	389	\$395,123.64
3. Southcentral	343	\$843,600.17
4. Twin Districts	396	\$834,455.38
TOTAL	1311	\$2,451,893.63

ITA TRAINING TYPES AND PARTICIPANTS

Occupation Training Types Summary	Total Number of Participants Who Received Training	Total Expenditure Amount
Academic Classes	67	\$121,278.62
Automotive Occupations	3	\$4,826.01
Building & Construction Trades	7	\$4,271.00
Business Occupations	13	\$26,300.95
Computer Occupations	8	\$15,747.25
Cosmetology/Barbering	1	\$706.00
Electrical Occupations	11	\$15,090.70
Health Related Occupations	880	\$1,375,268.94
Maintenance Occupations	7	\$14,169.90
Manufacturing	4	\$480.00
Massage Therapy	1	\$500.00
Production Machine Occ.	7	\$6,473.00
Service Occupations	18	\$47,143.66
Truck Driving	265	\$806,306.60
Welding Occupations	19	\$13,331.00
Truck Driving	275	\$814,254.80
Welding Occupations	15	\$28,122.00
TOTAL	1311	\$2,451,893.63

PY2014 Individual Training Account Course Listing

ACADEMIC CLASSES

ALTERNATE ROUTE TO TEACHER'S LICENSE

BACHELOR IN GENERAL STUDIES

BACHELOR OF ARTS IN EDUCATION - ELEMENTARY ED

BACHELOR OF BUSINESS ADMINISTRATION - GENERAL

BACHELOR OF SCIENCE IN AUDIOLOGY & SPEECH PATHOLOGY

BACHELOR OF SCIENCE IN BIOLOGY

BACHELOR OF SCIENCE IN SOCIAL WORK

BACHELOR OF SCIENCE INTERDISCIPLINARY STUDIES(K-8)

BACHELOR'S OF SCIENCE IN MATHEMATICS

BACHELOR'S OF SCIENCE IN NUTRITION AND DIETETICS

BACHELOR'S OF SCIENCE IN POLITICAL SCIENCE

BASIC LAW ENFORCEMENT

EMERGENCY MEDICAL TECH - BASIC

INSTRUMENTATION TECHNOLOGY

INTERGRATED MASTER'S OF BUSINESS ADMINISTRATION

LIBERAL ARTS

MASTER OF SCIENCE IN CRIMINAL JUSTICE

AUTOMOTIVE OCCUPATIONS

AUTO MECHANIC - ASSOCIATE

BUILDING & CONSTRUCTION TRADES

ELECTRICAL NCCER APPRENTICESHIP LEVELS 1 - 4
HEATING & AIR CONDITIONING - EVENING PROGRAM
HEAVY EQUIPMENT & MAINTENANCE OPERATIONS COMBO
PIPEFITTING NCCER APPRENTICESHIP LEVELS 1 - 2

BUSINESS OCCUPATIONS

ACCOUNTING TECH

COURT REPORTER

LOGISTICS & MATERIALS MANAGEMENT

MARKETING MANAGEMENT

OFFICE SYSTEM TECH - ASSOCIATE

PARALEGAL

PROCESS OPERATIONS - 2 YEAR

COMPUTER OCCUPATIONS

A+ CERTIFICATION

BACHELOR OF BUSINESS ADMINISTRATION -

COMPUTER INFORMATION SYSTEMS

COMPUTER SERVICING TECH - ASSOCIATE DEGREE

MICROCOMPUTER TECH

MICROSOFT CERTIFIED PROFESSIONAL /NETWORK+

COSMETOLOGY/BARBERING

COSMETOLOGY

ELECTRICAL OCCUPATIONS

ELECTRICAL LINEMAN

ELECTRICAL LINEMAN - ASSOCIATES DEGREE

ELECTRICAL TECH - ASSOCIATE

ELECTRONIC TECH - CERTIFICATE

ELECTRONICS TECHNOLOGY -ASSOCIATE DEGREE

HEALTH RELATED OCCUPATIONS

CARDIOVASCULAR TECH

DENTAL ASSISTING TECHNOLOGY - CERTIFICATE

DENTAL HYGIENE

EMERGENCY MED TECHNOLOGY / PARAMEDIC

HEALTH CARE ASSISTANT

HEALTH INFORMATION TECH

HUMAN SERVICE PROVIDER

MEDICAL ASSISTANT - ASSOCIATE DEGREE

MEDICAL ASSISTANT - CERTIFICATE

MEDICAL CLERICAL/BILLING CLERK

MEDICAL INSURANCE CLERK / CODING

MEDICAL LAB

MEDICAL OFFICE TECHNOLOGY - HEALTH CARE DATA

NURSING - ACCELERATED TRACK LPN TO RN

NURSING - ASSOCIATE DEGREE (RN)

NURSING - BACHELOR OF SCIENCE (BSN)

NURSING - CERTIFIED NURSING ASSISTANT (CNA)

NURSING - LICENSED PRACTICAL NURSE (LPN)

OCCUPATIONAL THERAPY

PHARMACY TECH

PHLEBOTOMY (CLINICAL)

PHYSICAL THERAPIST ASSIST TECH

RADIOGRAPHY TECH - ASSOCIATE DEGREE

RESPIRATORY CARE

SONOGRAHY / ULTRASOUND TECHNOLOGY - ASSOCIATE DEGREE

SURGICAL TECH - 1 YEAR CERTIFICATE

SURGICAL TECH - ASSOCIATE DEGREE

MAINTENANCE OCCUPATIONS

HEATING & AIR CONDITIONING - ASSOCIATE
HEATING & AIR CONDITIONING - CERTIFICATE

MANUFACTURING

MANUFACTURING - BASIC SKILLS

MASSAGE THERAPY

MASSAGE THERAPIST

PRODUCTION MACHINE OCCUPATIONS

MACHINE TOOL OPERATOR - 1 YR CERTIFICATE
MACHINE TOOL OPERATOR - 2 YR CERTIFICATE
PRECISION MANUFACTURING & MACHINE TECHNOLOGY

SERVICE OCCUPATIONS

BASIC LAW ENFORCEMENT TRAINING
CHILD CARE WORKER/CHILD DEV TECH
CULINARY ARTS (CHEF & RELATED
OCCUPATIONS) -ASSOCIATE DEGREE
HOSPITALITY & TOURISM MGMT - ASSOCIATE -TRAVEL & TOURISM
INTERPRETER TRAINING

TRUCK DRIVING

TOOL & DIE

CDL TRAINING
TRUCK DRIVER
TRUCK DRIVER - EVENING PROGRAM
TRUCK DRIVER D.O.T. REFRESHER

WELDING OCCUPATIONS

SHORT TERM WELDING TRAINING
WELDER - ASSOCIATES DEGREE
WELDER (GENERAL) EVENING
WELDING - SHORT TERM - CERTIFICATE
WELDING & CUTTING
WELDING/PIPEFITTING

Core and Intensive Services – In WIN Job Centers

DELTA WORKFORCE INVESTMENT AREA

Service Center	Core	Intensive
Batesville	435	238
Bolivar County CCA	1	591
Central Mississippi Inc	0	544
Clarksdale	1430	247
Cleveland	652	264
Coahoma Community College	0	439
Greenville	1088	309
Greenwood	858	206
Holmes Community College for Delta	0	191
Indianola	257	83
Lexington	99	89
Mid State Opportunity Inc	0	401
South Panola School District	0	134
Sunflower Humphreys County Progress	0	752
WWISCCA	0	803
DELTA TOTAL	4820	5291

SOUTHCENTRAL MISSISSIPPI WORKS

Service Center	Core	Intensive
Brookhaven	201	542
Central MS PDD	95	0
DREAM Inc	0	32
Jackson WIN Job Center	214	502
Madison Co Canton	7	73
McComb	97	175
Natchez	32	301
One Hundred Black Men of Jackson	0	101
Pearl	102	312
Vicksburg	112	284
Vicksburg/Warren Central	0	1
WWISCCA	0	35
Yazoo City	0	1
SOUTH CENTRAL MS WORKS TOTAL	927	2474

THE MISSISSIPPI PARTNERSHIP

Service Center	Core	Intensive
Amory	401	170
Corinth	551	386
DeSoto Co WIN JC	803	307
East Mississippi Community College	0	547
Educational and Training Institute - (MP)	0	325
Golden Triangle Planning and Development District	0	833
Golden Triangle Region Columbus	956	640
Grenada	1016	93
Houston	89	67
Itawamba Community College	0	945
luka	287	271
Louisville	107	52
New Albany	66	101
North Central Planning and Development District	0	740
Northeast Mississippi Community College	0	997
Northwest Mississippi Community College	0	584
Oxford	346	367
Pontotoc	537	253
Senatobia	278	54
Tupelo	1103	642
THE MISSISSIPPI PARTNERSHIP TOTAL	6540	8374

TWIN DISTRICTS WORKFORCE INVESTMENT AREA

Service Center	Core	Intensive
Biloxi	245	66
CARES of Mississippi	0	366
Carthage	191	6
Columbia WIN Job Center	453	217
Educational and Training Institute - (TD)	0	1233
Forest	599	289
Gulf Coast Community Action Agency	0	518
Gulfport	915	625
Hattiesburg	580	625
Kemper County	155	0
Laurel	281	394
Meridian	639	584
Meridian Public School District	0	567
Newton	102	4
Pascagoula	996	458
Philadelphia	163	0
Picayune	1187	772
Southern MS PDD	0	352
TWIN DISTRICTS TOTAL	11713	7301

NATIONAL EMERGENCY GRANT

Service Center	Core	Intensive
Corinth	0	1
Golden Triangle Region Columbus	0	9
Louisville	69	71
Oxford	1	2
Pontotoc	0	1
Tupelo	0	73
Batesville	27	46
Clarksdale	10	10
Cleveland	33	59
Greenville	5	14
Greenwood	29	37
Indianola	4	16
Lexington	22	11
Brookhaven	20	21

Service Center	Core	Intensive
Jackson WIN Job Center	36	63
Madison Co Canton	0	2
Natchez	3	9
Pearl	8	20
Carthage	2	0
Columbia WIN Job Center	3	9
Forest	10	73
Gulfport	2	0
Hattiesburg	15	52
Kemper County	1	0
Pascagoula	44	91
Philadelphia	7	0
Picayune	1	0
MDES State Office	9	14
NATIONAL EMERGENCY GRANT TOTAL	361	704

CORE AND INTENSIVE SERVICES

Adult College Completion

Adult Education (basic skills

and/or literacy skills)

Adult Mentoring

Alternative Secondary School Services

Assessment of the Participant's Skills

Basic Skills Assessment - Youth

Basic Skills Youth Goal

Call for Information

Career Guidance

Case Management Contact

Case Manager Assigned & Received Services

Citizenship and Leadership Services

Classroom Training - Youth

Counseling - Group

Counseling - Individual

Customized Training

Drop-Out Prevention Strategies

Educational Achievement - Youth

Employability Development Plan

Employment Services - Youth

Enter Subsidized Employment

Entrepreneurial Training

Equal Opportunity Notification

Follow-up (Youth)

Follow-up Case

Management Services

Individual Service Strategy Development - Youth

Initial Assessment

Instructional Skills Training - Youth

Internships and Work experience

Job Development Contacts

Job Fair Participant

Job Search Applicant Initiated

Job Search Job Finding Club

Job Search Out of Area or Relocation Assistance

Job Search Planning

Job Search Resource Center (WINGS or Job Central)

Job Search Resume Preparation Assistance

Job Search Skills Training

Job Search Specific Labor Market Assistance

Job Search Specific Labor Market Assistance (Does Not Reset Participation Period)

Job Search Staff Initiated

Job Shadowing

MDA Program OJT for Metso

MDA Program OJT for Schulz

Microsoft Software/Computer Skills Training/Local Office

Needs Based Supportive Service

Occupational Skills Training - Adult or Dislocated Worker

Occupational Skills Training - Youth

Occupational Skills Youth Goal

On-the-Job Training

Orientation

Other Assessments - Youth

Other Basic Skills Training (TAA & WIA Youth Programs Only)

Other Occupational Skills Training

Other Placement Services - Youth

PC Keyboard Test

Pre-employment Service(s)

REA EUC Job Search Activity Review

Referral to Local Training

Referral to Supportive Service

Referral to Supportive Service (Educational)

Referral to Supportive Service (Federal Agency)

Referral to Supportive Service (Local Agency)

Referral to Supportive Service (State Agency)

Referral to Supportive Service (WIA Instit)

Referral to Supportive Service Education

Referral to WIA On-the-Job Training

Referral to WIA Training

Referred to GED

Reportable Service (Prior

to Placement)

Schulz (Delta LWIA) Intensive Service

Skill Upgrading and Retraining

Specialized Assessment

Study Skills Training

Summer Employment

Supportive Service

TABE Post-Test

TABE Pre-Test

Transportation

Tutoring

Vocational Guidance

WIA ITA Orientation

WIA OJT Readiness

Work Ethics Training - Youth

Work Experience - Paid

Work Experience - Unpaid

Work Experience - Youth

Work Readiness

Work Readiness Assessment - Youth

Worked Readiness Skills Youth Goal

WorkKeys Post-Test
WorkKeys Pre-Test

Youth (Follow-up) - Adult Mentoring

Youth (follow-up) - Basic

Skills Assessment

Youth - (follow-up) Career Guidance

Youth - (follow-up) Counseling - Group

Youth GED



MISSISSIPPI DEPARTMENT of EMPLOYMENT SECURITY

Helping Mississippians Get Jobs

888-844-3577 | mdes.ms.gov

An equal opportunity employer and program, MDES has auxiliary aids and services available upon request to those with disabilities. Those needing TTY assistance may call 800-582-2233.

Funded by the U.S. Department of Labor through the Mississippi Department of Employment Security.