

2015 Annual Report

STATE FISCAL YEAR 2015 JULY 1, 2014 THROUGH JUNE 30, 2015

Transition from WIA to WIOA

Core and Intensive Services

Workforce Investment Act

Individual Training Accounts

Youth

Workforce Enhancement Training Fund

Mississippi State Career Fair

Local Workforce Investment Areas

WIN Job Centers

Funding and Expenditures

Wagner-Peyser

Job Connections

Helping

Governor's Job Fair Network

Work Opportunity Tax Credit

UI Consortium

Fraud Prevention

MDES / MDOC Employment Connections

Technology Support

MS Works Mobile Application Enhancements

Enhancements for Veterans

Unemployment Insurance

Reemployment Assistance

Keep Mississippi Working

Mississippi Works



MISSISSIPPI DEPARTMENT of EMPLOYMENT SECURITY

Office of the Governor

I am pleased to submit the 2015 annual report for Mississippi Department of Employment Security (MDES). This year's report outlines the initiatives that support our goals, the programs that administer them, and the innovations that advance us to strategically build our economy as we bring more jobs to Mississippi.

The concept is simple: to ensure prosperous futures for the citizens of Mississippi and beyond. From the android to the iPhone, from simple to complex, from jobless to gainfully employed, and from one employer to the entire state, MDES is not merely making changes in services but in the delivery of services in a concerted effort to helping Mississippians get jobs.

MDES stands customer-driven and technology-ready to help employers fill open positions with qualified people through job training, education, and grants that enable us to produce a competitive workforce in our state. As we embrace the reality that change is not an option but a way of life, I am honored to present this year's annual report as a showcase to how this agency has innovatively fulfilled its obligations to and for the people of Mississippi.

These relationships are at the forefront in bridging the gap between businesses with job openings, individuals seeking employment, and in building mutually beneficial and sustainable career paths. We have accomplished this by maximizing our benefits and minimizing costs for the greatest value.

This report tells the story about individuals, businesses, and programs that benefit from MDES workforce services provided through the public, private, governmental, and educational partnerships we have formed throughout the years. With the help of all the workforce participants mentioned in this report, we are committed to innovative solutions that foster job creation and economic growth.

In this report, we highlight the challenges with UI fraud, that we have met by creating a system to halt identity theft. With the use of technology, we've met job candidates where they reside — the internet and mobile devices. We made it convenient for job candidates to reach us either from the office or from home with innovations through technology support. We continued to *Keep Mississippi Working*, the initiative of Governor Bryant and MDES, by improving our approaches to reconnect UI beneficiaries with work as quickly as possible. In doing all this, we are not changing merely for the sake of change; instead, we are innovating by helping to keep Mississippi moving in ways that have never been done before — for our employers and for our job candidates.

Last year employers sent us 34,098 job openings. We placed 31,484 people in jobs, and over 208,500 people were served.

Finally, we moved from the Workforce Investment Act to The Workforce Innovation and Opportunity Act (WIOA), which was signed into law July 22, 2014. WIOA helps job candidates obtain the employment, education, training, and support services they need to succeed in the labor market, and it matches employers with the skilled workers they need to compete in the global economy.

With our innovative use of technology, MDES is helping to create smarter, faster, and more personalized communities in Mississippi. With this technology and because of our dedicated employees, MDES continues to improve lives and make Mississippi a better place to live by "Helping Mississippians get Jobs".

Mark Henry

Executive Director

MISSISSIPPI DEPARTMENT of EMPLOYMENT SECURITY

2015 Annual Report

STATE FISCAL YEAR 2015

JULY 1, 2014 THROUGH JUNE 30, 2015

©2015 Mississippi Department of Employment Security

To download a PDF of this report, *click here* or go to: http://mdes.ms.gov/media/60684/mdesannualreport2015.pdf

From the Executive Director ii
YEAR IN REVIEW
Executive Summary
2015 Highlights of Activities
Mississippi Works3
Enhancements for Veterans
Governor's Job Fair Network Online Registration 4
MDES / MDOC Employment Connections
MS Works Mobile Application Enhancements
Mississippi Gradjobs
UI Consortium
Keep Mississippi Working
Mississippi State Career Fair
Office of Reemployment Assistance
The Workforce Enhancement Training Fund9
Technology Support
Transition from WIA to WIOA

WIN JOB CENTERS

Local Workforce Investment Areas and WIN Job Centers 11	ı
ACCOUNTABILITY	
Funding and Expenditures	3
Performance Measures14	ŀ
Wagner-Peyser Common Measures	ļ
Workforce Investment Act (WIA) Quarterly Reports	5
Overall State at a Glance	5
Youth	5
WIA Common Measures Definitions	3
Unemployment Insurance	7
Core Measures	7
Fraud Prevention	7
Unemployment Insurance Activities	3
UI Performs Core Measures	3
Work Opportunity Tax Credit)
Individual Training Accounts Summary21	ı
Local Workforce Investment Areas Individual Training	
Accounts)
Local Workforce Investment Areas Individual Training	
Accounts	
Delta Individual Training Accounts	
Mississippi Partnership Individual Training Accounts 34	
Southcentral Mississippi Individual Training Accounts 36	
Twin Districts Individual Training Accounts	
Individual Training Account Types and Participants40	
Individual Training Account Course Listing	
Core and Intensive Services by Service Provider 43	3

Executive Summary

The Mississippi Department of Employment Security understands that to make progress, changes must occur. Our primary responsibility of helping Mississippians get jobs has not changed but it has transformed and enhancements were created along the way. Changes call for innovation, and innovation leads to progress. At MDES, we are not only connecting workers with employers who have jobs, as we have in years past; we have escalated our commitment by connecting employers to Mississippians who are looking for jobs as well.

MDES accomplishes this task through a comprehensive network of WIN Job Centers throughout the state, a team of highly qualified and selected business service people, combined with the most advanced workforce technology in the country and it is only getting stronger. Our numbers speak for themselves, more than 31,484 people have received iobs within the past year.

The second major role of MDES is to administer the **Unemployment Insurance program** by making payments to thousands of Mississippians each year. This helps to bridge the financial gap between jobs. Here, we have also made significant advancements. Let's take a look back on the accomplishments of our recent past.

As an agency we were vigilant in the protection encompassing the funds to pay unemployment benefits to our customers. Last year fraudulent unemployment claims were being filed mostly as a result of identity theft. MDES quickly responded and made transformations by organizing the **Unemployment Insurance Integrity Taskforce** to review processes and procedures reducing claims by drastic measures.

MDES continues to grow its state of the art unemployment insurance technology to produce more efficient services for our customers at a lower cost of administration. Mississippi's consortium with Rhode Island and Maine is now being considered by Connecticut, who expects to become the next partner. The MS Works Mobile Application was significantly enhanced in 2014 for in-app registration log-in and profile performance. The Governor's Job Fair registrants can now pre-register online through their Mississippi Works accounts allowing them priority entrance into the Governor's job fairs. Over the previous year, MDES, along with Mississippi State University's National Strategic Planning and Research Center (NSPARC), designed and deployed various new features for the online Mississippi Works Labor Exchange which allowed our Mississippi Works system to reach a new digital altitude. An additional job candidate document upload with complete support for military records was yet, another major development and accomplishment, and of transformation and enhancement.

MSGradjobs.com website brought together Mississippi employers with job candidates. Nominated and selected as a finalist for a University Economic Development Association (UEDA) Award of Excellence, it proved to be a leading edge initiative aimed at designing the next generation of tools for economic development.

Transformation and enhancements for MDES have extended even further into colleges, universities and community colleges. From this partnership, MDES created an opportunity with Mississippi State University and their students to help students find jobs through a Career Fair and help employers. We provided information on 447 job vacancies during the job fair by using the MDES Mobile App. This was one

AT A GLANCE

Total work search registrations	208,596
Number of employers placing job orders	19155
Total number of customers placed in jobs	31,484
YEAR IN REVIEWWIN JOB CENTERSACCOUNTABILITY	8

more way MDES technology provided a convenient way to search, apply and obtain jobs.

We have created efficiency for both the customer and the agency by providing a choice of office service or self-service for their unemployment insurance needs. Due to this system, it has allowed MDES the leverage to assist other states, thereby creating a proposal by MDES to the United States, the Department of Labor and others for funding. Encouraging partnerships and creating productive relationships between and among other states is why MDES has acclaimed nobility as a state-of-the-art technology system leader known as the UI Consortium.

The Workforce Enhancement Training (WET)

Fund was established in 2005 as a means to ensure that Mississippi has funding for workforce training to improve our ability to compete with other states in the global economy. Governor Bryant signed Senate Bill (SB) 2958 in the 2014 legislative session, authorizing additional funding to train Mississippi residents for higher paying jobs.

In closing out this year's annual report, we do so with our obligation of responsibility inside our Accountability section. This segment identifies the performance measures on which the agency is judged by the United States Department of Labor and it identifies how MDES allocated these funds it received. In 2015, MDES received \$97,954,021,00 in federal funding across all fund sources.

2015 Highlights of Activities

The Mississippi Department of Employment Security has implemented a progression of technology upgrades and efficiencies that have saved the agency, the state, and therefore taxpayers millions of dollars. The development of various data analysis projects include: federal reporting, strategic planning, and business intelligence implementation.



Mississippi Works

Over the previous year, MDES in conjunction with Mississippi State University's National Strategic Planning and Research Center (NSPARC). designed and deployed several new features for the online Mississippi Works, including the addition of candidate document uploads, and complete support for military records.

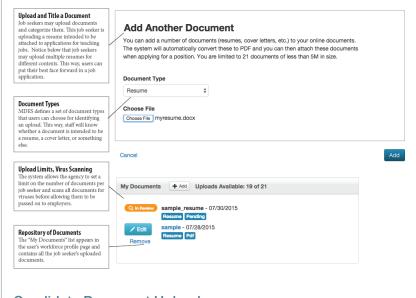
These features allow candidates to upload resumes and other application materials that can be electronically transmitted to employers when applying for positions. Features for Veterans allow candidates with military experience, the opportunity to include this experience on resumes and perform a match from military experience to related civilian occupations.

Two new initiatives aimed to bring the benefits of the Mississippi Works system to new elevations are Mississippians looking for jobs who attend the Governor's Job Fair with the Mississippi Governor's Job Fair Network and pre-registration for the prior released offenders in cooperation with the Mississippi Department of Corrections.

The MS Works Mobile app for Android and iOS received major updates in 2015.

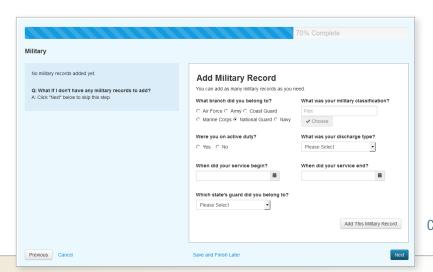


For a brief video on MDES and Mississippi Works services for employers go to mdes.ms.gov/ employers/post-job-openings/



Candidate Document Uploads

New for 2015, candidates can upload documents (resumes, military discharge papers, licenses, training credentials, etc.) to the Mississippi Works Labor Exchange and attach these documents to job applications.



Enhancements for Veterans

In order to better connect military veterans with a great career in Mississippi, the Mississippi Works Online Labor Exchange was modified to allow candidates to add multiple military service records to their workforce profiles. These experiences appear on the veteran's resume and each one is coded according to a branch-specific military occupation code. Service members are able to take advantage of an advanced job-match crosswalk relating military occupations to civilian occupations.

Candidate Registration Wizard

Governor's Job Fair Network Online Registration

In cooperation with the **Governor's Job Fair Network**, MDES created a system to allow job candidates to pre-register for job fairs. They simply click the "register" button at the Job Fair Network site (www.jobfairs.ms.gov) and print out a **VIP Job Fair Ticket** that enables job fair staff to better coordinate applicants and participating employers and also allows early access for those willing to pre-register.

MDES / MDOC Employment Connections

In partnership with the **Mississippi Department of Corrections (MDOC)**, MDES developed the MDES / MDOC Employment Connections system. This system will allow offenders in MDOC facilities to pre-register with the MDES employment system, enabling then to be officially registered upon release. This will be one more way of helping to connect ex-offenders to the MDES employment system.



Detail of Candidate Job Matching Settings Page



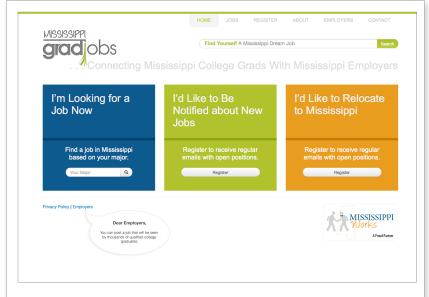


MS Works Mobile Application Enhancements

MDES' widely acclaimed native mobile app, MS Works, is available for both Android and iOS smart phones. Mississippi candidates now have a sleek, efficient mobile application that now allows full registration, job search, and application functionality.

The mobile application allows candidates to register, log in, create a workforce profile, apply for jobs, and view job match details all within the application. In this speedy world of technology, this agency resides at the forefront of delivery and is just one more way that MDES is helping Mississippians get jobs.





MSGradjobs.com

The MS Grad Jobs web site and services bring together Mississippi employers with candidates who want to make a great life for themselves in Mississippi.

Mississippi Gradjobs

MSGradJobs.com was nominated and selected as a finalist for a University Economic Development Association (UEDA) Award of Excellence as a leading edge initiative aimed at designing the next generation of tools for economic development. MSGradJobs.com is a research-driven technology that aligns the high-skill workforce produced by universities with the economic development and workforce needs of the state. In 2015, the system experienced an increase in the number of colleges and universities directly participating, and the system added its first community college partner - Mississippi Gulf Coast Community College. Since the inception of the site in 2013, students from almost every institution of higher learning in Mississippi participate in the system.

Today, students from seven institutions are automatically presented with the opportunity to opt-in to weekly emails after visiting their campus career centers. (See schools below)

- Mississippi State University
- University of Mississippi
- University of Southern Mississippi
- Jackson State University
- Mississippi College
- Mississippi Gulf Coast Community College, and
- Alcorn State University

MSGradJobs.com has sent over 600,000 emails, served over 18,000 students, and students from over 150 United States and International institutions have registered. Of these who applied for jobs; 83% ended up employed in Mississippi which proved to be another way of helping students in Mississippi get jobs.

UI Consortium

Through the MDES Office of Technology Development and Innovation, the MDES team has created a state of the art technology system to provide our customers the choice of either working with our staff or self-serving for the unemployment insurance services available through this agency. The effort required ten years and resulted in a product that creates efficiencies for both the customers and the agency. As a result of the agency's success, other states have become interested in partnering with Mississippi to leverage the system for their use. MDES is interested in partnering to allow others to help pay for the cost of system operation.

The demand for MDES assistance to help other states led to a proposal by MDES to the US Department of Labor (USDOL) for funding to re-factor the MDES system allowing other states to operate their unemployment insurance program using the Mississippi system. In 2012 the USDOL granted Mississippi, Rhode Island and Maine adequate federal funds to create the first multi-tenant, rules engine operated, cloud based unemployment insurance system in the United States.

Leveraging the partnership with Mississippi's development contract and the National Association of State Workforce Agency's (NASWA) Information Technology Support Center (ITSC), MDES, Rhode Island Department of Labor and Training and the Maine Department of Labor created a consortium to develop this cutting edge technology. Over a period of a little over two years from the start of development, MDES launched the first component of the multi-tenant system on May 30, 2015. The system is performing well and work is underway to begin testing the 2nd component of the system in early 2016 with deployment expected by the summer of 2016.

Full deployment, consortium-wide will be completed during 2018 resulting in the goal for all three states of more efficiency in serving our customers at a cost less than we currently pay to support these services. Mississippi's cost reduction is expected to average one third of current cost. This system is being built with an eye toward bringing in additional states for greater reduction in cost of operation. MDES is currently working with Connecticut Department of Labor to explore and prepare for development, with the possibility of that state becoming a member of this consortium.

With two of the three high level system development goals, a multi-tenant and rules engine driven system, already well underway to completion, the third development goal, cloud hosting, is now in progress. This has required a great deal of research and effort, considering the fact that cloud hosting is not widely used in government at this point and complicated by the efforts to achieve the requirements of three jurisdictions, the Internal Revenue Service and the Social Security Administration. The Internal Revenue Service is a partner in collecting fraudulently received unemployment benefits and therefore has certain data protection and source masking requirements. Good progress is being made with the expectation of being ready to migrate to the cloud hosted environment in 2016.



MDES, Rhode Island Department of Labor and Training and the Maine Department of Labor created a consortium to develop this cutting edge technology. Connecticut may become a member of this consortium.

SYSTEM DEVELOPMENT GOALS

Multi-Tenant

Rules Engine Driven System

Cloud Hosting

Keep Mississippi Working

Keep Mississippi Working is an initiative of Governor Phil Bryant and MDES to continue and improve statewide early intervention to reconnect Unemployment Insurance (UI) beneficiaries with work as quickly as possible. MDES currently operates a program that serves those most likely to exhaust their UI benefits. *Keep Mississippi Working* targets UI customers who are less likely to exhaust their benefits. The program offers one-on-one job coaching and soft skills training to address skills needed to re-enter the workforce. The goal of the program is to increase customer engagement and preparedness, decreasing the average weeks of duration by helping those who are likely to return to work, do so more quickly.





Davidah Jackson filed for unemployment benefits after being laid off from a seasonal assignment with a staffing agency at an assembly plant. Ms. Jackson reported to the Corinth WIN Job Center for her first Keep Mississippi Working (KMW) appointment in September, 2015. Upon meeting Ms. Jackson, a KMW Case Manager helped her establish a career goal and determine a plan of action to attain her goal of full-time employment with benefits. Having worked previously in manufacturing on numerous assembly lines, Ms. Jackson desired a career change. She wanted to work in the retail field. KMW staff began helping Ms. Jackson achieve her goal.

KMW staff assisted Ms. Jackson with applying online for multiple retail positions within the local area. On her next appointment at the WIN Job Center, Ms. Jackson was instructed to bring her resume for review. KMW staff worked with Ms. Jackson to update her resume and find an acceptable format that would highlight her skills and abilities. KMW staff also worked with Ms. Jackson to prepare her for upcoming interviews. As a result of Ms. Jackson's job search and numerous online applications, she was fortunate to be granted an interview. Nervous, but excited, Ms. Jackson was encouraged by the role play and mock interviews facilitated by her KMW case manager. As a result of the KMW preparation appointments, Ms. Jackson was prepared and had the confidence she needed to do well on her interview.

Following her interview, Ms. Jackson called the WIN Job Center to inform staff that she was the successful candidate selected by the employer. She expressed her thankfulness for all of the assistance she received at the WIN Job Center. She is excelling with her new job opportunity and in her own words states," I feel blessed that I was chosen to be a part of such a great program."

With the assistance of the KMW staff, Ms. Jackson returned to work in less than six weeks.

Mississippi State Career Fair

In preparation for a career fair on August 31, 2015 at Mississippi State University, Mississippi Department of Employment Security and Mississippi State University created a partnership to provide students with a greater opportunity to find employment. Prior to the career fair, a team of MDES Representatives visited employers in the Starkville, Columbus and Louisville areas. The focus of the visits was to help employers with job vacancies find qualified and dedicated students to fill the vacant positions within their businesses. As a result of the visits, the MDES team was able to provide information on 447 job vacancies in the local areas to students at the career fair. At the career fair, students were able to utilize MS Works, the MDES mobile app, and view and apply for the job vacancies on their mobile device. This intuitive, native app provides a convenient way to search for and apply for jobs, register with MDES, build an employment profile, and even see job match information.

Office of Reemployment Assistance

Mississippi is constantly vigilant in the protection of the funds to pay unemployment benefits to customers who have lost their jobs due to no fault of their own. The agency was alerted by the United States Department of Labor in July 2014 that fraudulent unemployment claims were being filed in other states, primarily as a result of identity theft. MDES organized the Unemployment Insurance Integrity Taskforce to review the Agency programs, processes, and procedures to prevent and detect the new type of fraud that was being experienced within the unemployment system globally. Partnerships with the United States Department of Labor, Office of Inspector General, United States Department of Homeland Security and the Mississippi Attorney General's Office were strengthened to bolster efforts to reduce fraud.

Over the next twelve months, MDES identified 2,300 fraudulent claims filed due to identity theft (most being filed during the first few months of the agency's efforts to develop methods and tools to detect and deter the fraudulent activity) and since then, the agency has blocked over 6.7 million additional attempts to file fraudulent claims. This has been accomplished through use of data mining, data analytics and other proactive steps. Among the steps taken, the agency verifies customers' identity by personally speaking to all customers filing claims. Through the partnership with the federal and state investigative and prosecuting agencies, arrests have been made and individuals have been prosecuted for identity theft and other fraudulent activity arising out of the efforts to locate the criminals involved in stealing unemployment benefits. MDES has been able to reduce the number of fraudulent claims and has prevented improper payments, resulting in saving an estimated \$2,143,687 to the State Trust Fund over the 12 month period ending June 2015.





The Workforce Enhancement Training Fund

The Workforce Enhancement Training Fund, established in 2005, ensures that Mississippi's workforce has funding for training and is equipped to meet the demands of the global economy. In further support of workforce training, Governor Bryant signed Senate Bill (SB) 2958 (2014 session) which authorized additional funding to train Mississippi residents for higher paying jobs. This legislation also required the development of performance measures to measure the effectiveness of training fund dollars.

To review the bill, go to https://legiscan.com/ MS/text/SB2958/2014

Technology Support

MDES Office of Technology Support (OTS) is responsible for managing the technology infrastructure that allows applications and services to be provided. OTS strives to implement and maintain our technology so MDES systems experience limited interruptions. Technology procurement decisions are carefully planned to maximize the value of our available funding.

In the previous year, OTS has stretched the bounds of traditional storage by leaning to more advanced management capabilities within the confines of a modernized network and infrastructure. With new desktop infrastructure, our agency sees better management and analytics, as well as compliance assurance from this technology. Our most accomplished enhancements are presented below:



Created greater efficiency in scaling and managing our technology systems.

Deployed VDI (Virtual Desktop Infrastructure)

Reduced procurement expenses has off-set staff time that previously existed with deployments of computers for labs which include resource centers and staff.

Completed its first implementation of technology that will also lead to a reduction in support calls by MDES staff.

Reduced controllable technology costs by \$350,000 last year

Reductions were made in expenditures such as support / maintenance contracts, telecommunication circuits.









Transition from WIA to WIOA

PURPOSE AND BACKGROUND

On July 22, 2014, President Barack Obama signed the Workforce Innovation and Opportunity Act (WIOA), comprehensive legislation that reforms and modernizes the public workforce system. It reaffirms the role of the public workforce system, and brings together and enhances several key employment, education, and training programs.

WIOA provides resources, services, and leadership tools for the workforce system to improve employer prospects for success in the global marketplace by helping individuals find good jobs, stay employed and advance their skills.

The goal of the legislation is to see that the workforce system operates as a comprehensive, integrated, and streamlined system to provide pathways to **prosperity** for those it serves and continuously improve the quality and performance of its services.

The partners will establish a collaborative framework encouraging cooperation. collaboration, communication, policy and technical guidance. and programmatic governance to assist the efficient and effective participation in the implementation of WIOA in Mississippi.

The required partners will co-locate at each of the four comprehensive one-stop training facilities identified and operated in the four local workforce development areas.

PLANNING PROCESS

A robust planning process was developed to engage stakeholders in the creation of Mississippi's Combined Workforce Plan. MDES participated in workgroups such as Planning and Communication, Aligned and Integrated Technology, Sector Strategies, One-Stop Operations, Career Pathways and Assessment, Performance and Accountability, and Employer Engagement.

Additional guidance for planning and implementing the strategies and goals of the State's plan was obtained from subject matter experts.

MDES subject matter experts represented Adult, Dislocated Worker, and Youth programs, and the Wagner-Peyser Act.

The Compliance and Process group worked directly with the technical team to provide forms, processed and other source documents, to be used in the delivery of services. MDES staff were members of the Compliance and Process group representing Trade Adjustment Assistance, Services to Veterans, programs authorized under state unemployment compensation laws. and the Senior Community Service Employment Program.

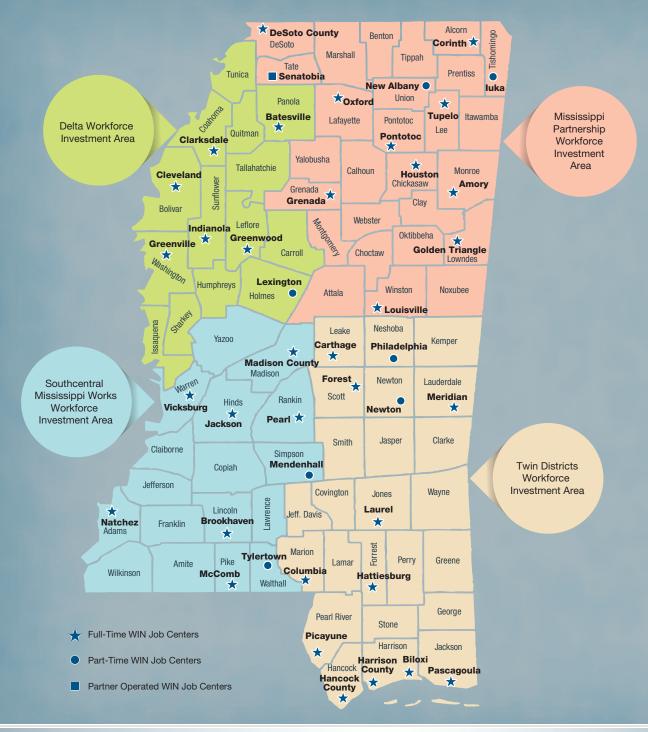
MDES submitted Mississippi's Combined Workforce Plan on Friday, October 30, 2015. Mississippi is the first state in the nation to submit a WIOA State Plan.

Local Workforce Investment Areas and WIN Job Centers

WIN Job Centers provide easy access to a variety of services — employment, education, training, human resource services and assistance to community leaders working on economic development projects.

The WIN Job Centers provide far reaching and comprehensive services. As the state's workforce broker, WIN Job Centers connect people with jobs.





Amory

662-256-2618 1619 Highland Drive P.O. Box 415 Amory, MS 38821-0415

Batesville

662-563-7318 103-16 Woodland Road P.O. Box 1511 Batesville, MS 38606-1511

Biloxi

228-388-7997 2306 Pass Road P.O. Box 4647 Biloxi, MS 39535-4647

Brookhaven

601-833-3511 545 Brookway Blvd. P.O. Box 790 Brookhaven, MS 39602-0790

Carthage

601-267-9282 202 C.O. Brooks St. Carthage, MS 39051-4262

Clarksdale

662-624-9001 236 Sharkey Ave., 3rd floor Federal Building P.O. Box 640 Clarksdale, MS 38614-0640

Cleveland

662-843-2704 119 N. Commerce Ave. P.O. Box 1750 Cleveland, MS 38732-1750

Columbia

601-736-2628 1111 Highway 98 Columbia, MS 39429-3701 Columbus (Golden Triangle)

662-328-6876 5000 N. Frontage Road Columbus, MS 39701-9412

Corinth

662-696-2336 2759 S. Harper Road Corinth, MS 38834-2050

DeSoto County

662-342-4002 7320 Highway 51 N P.O. Box 186 Southaven, MS 38671

Forest

601-469-2851 536 Deer Field Drive Forest, MS 39074-6005

Greenville

662-332-8101 Delta Plaza Shopping Center 800 Martin Luther King Blvd., Suite C54 P.O. Box 5279 Greenville, MS 38704-5279

Greenwood

662-459-4600 812 W. Park Ave. P.O. Box 554 Greenwood, MS 38935-0554

Grenada

662-226-2911 1229-A Sunset Drive Grenada, MS 38901

Hancock County

228-466-5425 856 Hwy 90 Suite D Bay St Louis, MS 39520 **Harrison County**

228-897-6900 10162 Southpark Drive P.O. Box 2849 Gulfport, MS 39505-2849

Hattiesburg

601-584-1202 1911 Arcadia Street Hattiesburg, MS 39401-5428

Houston

662-456-1561 210 S. Monroe St. Houston, MS 38851

Indianola

662-887-2502 226 N. Martin Luther King Drive P.O. Box 963 Indianola, MS 38751-0963

luka

662-423-9231 1107 Maria Lane luka, MS 38852-1120

Jackson

601-321-7931 5959 I-55 N. Frontage Road. Suite C Jackson, MS 39213

Laurel

601-399-4000 2139 Highway 15 N, Suite D Laurel, MS 39440

Lexington

662-834-2426 303 Yazoo Street Lexington, MS 39095

Louisville

662-773-5051 600 N. Court Ave., Suite B Louisville, MS 39339-2023 **Madison County**

601-859-7609 152 Watford Parkway Drive P.O. Box 450 Canton, MS 39046-0450

McComb

601-684-4421 416 Marion Ave. P.O. Box 1306 McComb. MS 39649-1306

Mendenhall

601-847-1322 150 W. Court Ave. Mendenhall, MS 39114-3550

Meridian

601-553-9511 2000 Highway 19 N Meridian, MS 39307-4906

Natchez

601-442-0243 107 Colonel John Pitchford Parkway P.O. Box 810 Natchez, MS 39121-0810

New Albany

662-692-1502 301 North St. New Albany, MS 38652

Newton

601-683-2021 107 Adams St. Newton, MS 39345-2642

Oxford

662-234-3231 204 Colonnade Cove, Suite 1 Oxford, MS 38655-5407

Pascagoula

228-762-4713 1604 Denny Ave. P.O. Box 1058 Pascagoula, MS 39568-1058

Pearl

601-321-5441 212 Saint Paul St. Pearl, MS 39208-5134

Philadelphia

601-389-3431 1016 Saxon Airport Road Philadelphia, MS 39350

Picayune

601-798-3472 2005 Wildwood Road Picayune, MS 39466

Pontotoc

662-489-3956 182 Highway 15 N Pontotoc, MS 38863-2923

Senatobia

662-562-3351 **NW Community College** 4975 Highway 51 N Senatobia, MS 38668

Tupelo

662-842-4371 3200 Adams Farm Road, Suite 4 Belden, MS 38826

Tvlertown

601-222-2161 200 Ball Ave., Courthouse Tylertown, MS 39667-2170

Vicksburg

601-638-1452 1625 Monroe Street Vicksburg, MS 39180

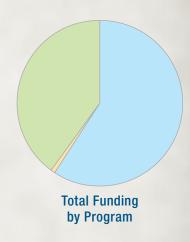
Funding and Expenditures

TOTAL EXPENDITURES BY PROGRAM


Program	Personal Service	Travel	Contractual Service	Commodities	Capital Outlay other than equipment	Capital Outlay Equipment	Subsidies, Loans, and Grants	Total Expenditure
Employment Service	\$10,277,163.00	\$222,799.00	\$6,077,676.00	\$190,994.00	\$0.00	\$(50,000.00)	\$41,466,910.00	\$58,185,542.00
Labor Market Information	\$626,707.00	\$7,056.00	\$91,929.00	\$15,528.00	\$0.00	\$0.00	\$1,947.00	\$743,167.00
Unemployment Insurance	\$15,011,540.00	\$186,626.00	\$22,500,692.00	\$1,029,247.00	\$0.00	\$118,473.00	\$178,734.00	\$39,025,312.00
TOTAL	\$25,915,410.00	\$416,481.00	\$28,670,297.00	\$1,235,769.00	\$0.00	\$68,473.00	\$41,647,591.00	\$97,954,021.00

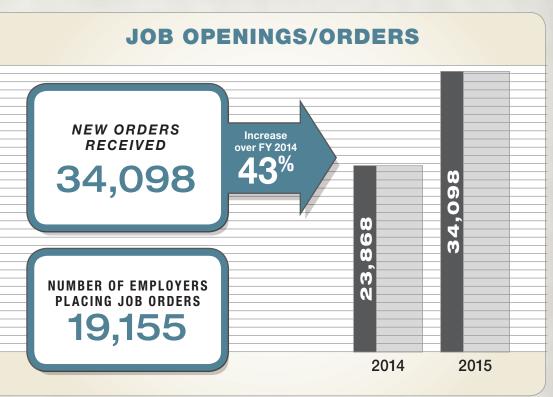
SOURCE OF FUNDING BY PROGRAM

Program	Federal	State	Other	Total
Employment Service	\$58,185,542.00	\$0.00	\$0.00	\$58,185,542.00
Labor Market Information	\$743,167.00	\$0.00	\$0.00	\$743,167.00
Unemployment Insurance	\$36,466,005.00	\$0.00	\$2,559,307.00	\$39,025,312.00
TOTAL	\$95,394,714.00	\$0.00	\$2,559,307.00	\$97,954,021.00



Performance Measures





Wagner-Peyser Common Measures

			July 1, 2014 - June 30, 2015				
Wagner-Peyser	Approved Levels	80% Negotiated	1st Qtr.	2nd Qtr.	3rd Qtr.	4th Qtr.	
Entered Employment Rate	57.5	46	60	61	62	62	
Employment Retention Rate	84	67.2	84	84	84	84	
Average Earnings (Six-Month)	10,250	8,200	10,143	10,095	9,998	10,004	

Workforce Investment Act (WIA) Quarterly Reports Overall State at a Glance

ADULT

WIA Common Measures	Negotiated	80%	1st Qtr.	2nd Qtr.	3rd Qtr.	4th Qtr.	Cumulative 4-Qtr.
Entered Employment	75.0%	60.0%	73.3%	79.0%	77.7%	80.6%	78.2%
Employment Retention Rate	86.0%	68.8%	91.8%	94.3%	90.8%	89.7%	92.0%
Average Earnings (Six-Month)	\$12,372.00	\$9,897.0	\$13,519.2	\$12,483.5	\$11,866.9	\$11,673.8	\$12,636.6

DISLOCATED WORKER

WIA Common Measures	Negotiated	80%	1st Qtr.	2nd Qtr.	3rd Qtr.	4th Qtr.	Cumulative 4-Qtr.
Entered Employment	64.8%	51.8%	63.5%	74.7%	63.6%	65.9%	68.0%
Employment Retention Rate	83.5%	66.8%	86.3%	92.1%	85.9%	84.9%	88.6%
Average Earnings (Six-Month)	\$13,310	\$10,648.0	\$13,176.0	\$11,305.8	\$11,383.1	\$13,455.9	\$12,459

YOUTH

WIA Common Measures	Negotiated	80%	1st Qtr.	2nd Qtr.	3rd Qtr.	4th Qtr.	Cumulative 4-Qtr.
Placement in Employment or Education	78.1%	62.4%	70.4%	78.2%	81.7%	74.5%	79.2%
Attainment of Degree or Certification	94.7%	75.7%	89.5%	95.5%	97.4%	94.9%	96.2%
Literacy or Numeracy Gains	80.0%	64.0%	87.9%	81.9%	84.0%	74.5%	85.1%

KEY FOR THE TABLE ABOVE

Green indicates within 80% of negotiated Gold indicates less than 80% of negotiated Blue indicates at or above negotiated

WIA Common Measures Definitions

ADULT - ENTERED EMPLOYMENT RATE

Of those who are not employed at the date of participation: # of adult participants who are employed in the first quarter after the exit quarter / # of adult participants who exit during the quarter

ADULT - EMPLOYMENT RETENTION RATE

Of those who are employed in the first guarter after the exit quarter: # of adult participants who are employed in both the second and third guarters after the exit quarter / # of adult participants who exit during the quarter

ADULT - AVERAGE EARNINGS (SIX-MONTH)

Of those adult participants who are employed in the first, second, and third quarters after the exit quarter: Total earnings in the second plus the total earnings in the third quarters after the exit quarter / # of adult participants who exit during the quarter

DISLOCATED WORKER - ENTERED EMPLOYMENT RATE

Of those who are not employed at the date of participation: # of dislocated worker participants who are employed in the first guarter after the exit guarter / # of dislocated worker participants who exit during the quarter

DISLOCATED WORKER - EMPLOYMENT RETENTION RATE

Of those who are employed in the first quarter after the exit quarter: # of dislocated worker participants who are employed in both the second and third guarters after the exit guarter / # of dislocated worker participants who exit during the quarter

DISLOCATED WORKER – AVERAGE EARNINGS (SIX-MONTH)

Of those dislocated worker participants who are employed in the first, second, and third guarters after the exit quarter: Total earnings in the second plus the total earnings in the third quarters after the exit quarter / # of dislocated worker participants who exit during the quarter

YOUTH PLACED IN EMPLOYMENT OR EDUCATION

Of those who are not in post-secondary education or employment (including the military) at the date of participation: # of youth participants who are in employment (including the military) or enrolled in post-secondary education and/or advanced training/ occupational skills training in the first guarter after the exit quarter / # of youth participants who exit during the quarter

YOUTH WHO ATTAINED A DEGREE OR CERTIFICATE

Of those enrolled in education (at the date of participation or at any point during the program): # of youth participants who attain a diploma, GED, or certificate by the end of the third guarter after the exit guarter / # of youth participants who exit during the quarter

YOUTH WITH LITERACY AND NUMERACY GAINS

Of those out-of-school youth who are basic skills deficient: # of youth participants who increase one or more educational functioning levels / # of youth participants who have completed a year in the program (i.e., one year from the date of first youth program service) plus the # of youth participants who exit before completing a year in the youth program

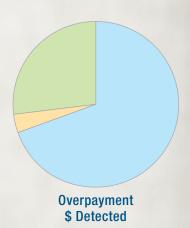
Unemployment Insurance

CORE MEASURES

Unemployment Insurance Core Measures	DOL Acceptable Level of Performance	MDES Performance Qtr ending 9/2014	MDES Performance Qtr ending 12/2014	MDES Performance Qtr ending 3/2015	MDES Performance Qtr ending 6/2015
First Payment Promptness	87%	84.4%	86.5%	76.2%	75.5%
Nonmonetary Determinations Time Lapse	80%	72.3%	87.3%	59.7%	56.4%
Nonmonetary Separation Quality	75%	80%	76.7%	89.3%	76.7%
Nonmonetary Nonseparation Quality	75%	80%	89.7%	86.2%	80.8%
New Employer Status Determination Time Lapse	70%	87.5%	86.6%	85%	90.7%
Lower Authority Appeals Quality	80%	70%	89.5%	82%	75%
Average Age of Pending Lower Authority Appeals	<30 days	6.4	8	10.7	11.1
Average Age of Pending Higher Authority Appeals	<40 days	17.4	11	11.1	12.2

FRAUD PREVENTION

Methods of Detection	#Cases Detected	Overpayment \$ Detected
Wage Crossmatch	6,198	\$4,031,432.00
Interstate Benefits Crossmatch	252	\$ 208,473.00
National & State Directory of New Hire	4,517	\$1,548.341.00
TOTAL	10,967	\$5,788,246.00



UNEMPLOYMENT INSURANCE ACTIVITIES

# Employers Paying UI Tax	53,449.00
UI Tax Collected	\$140,348,131.86
Trust Fund Balance	\$ 585,810,593.11
Transfer to WET Fund	\$20,852,722.67
Regular Claims	108,675.00
Regular Benefits Paid	\$119,822,057.00

UNEMPLOYMENT INSURANCE PERFORMS CORE MEASURES

BENEFITS MEASURES ACCEPTABLE LEVELS OF PERFORMANCE

First Payment Promptness: % of all 1st payments made within 14/21 days after the week ending date of the first compensable week in the benefit year (excludes Workshare, episodic claims such as DUA, and retroactive payments for a compensable waiting period).	>87%
Nonmonetary Determination Time Lapse: % of Nonmonetary Determinations (Separations and Nonseparations) made within 21 days of the date of detection of any nonmonetary issue that had the potential to affect the claimant's benefit rights.	>80%
Nonmonetary Determination Quality - Nonseparations: % of Nonseparation Determinations with Quality Scores equal to or greater than 95 points, based on the evaluation results of quarterly samples selected from the universe of nonseparation determinations.	>75%
Nonmonetary Determination Quality - Separations: % of Separation Determinations with Quality Scores equal to or greater than 95 points, based on the evaluation results of quarterly samples selected from the universe of separation determinations.	>75%

OVERPAYMENT MEASURE	Acceptable Levels of Performance
Detection of Overpayments: % of detectable, recoverable overpayments estimated by the Benefit Accuracy Measurement survey that were established for recovery.	≥50% and <95% of detectable/ recoverable overpayments are established for recovery
APPEALS MEASURES	Acceptable Levels of Performance
Average Age of Pending Lower Authority Appeals:	
The sum of the ages, in days from filing, of all pending Lower Authority Appeals divided by the number of Lower Authority Appeals.	<30 Days
Average Age of Pending Higher Authority Appeals:	
The sum of the ages, in days from filing, of all pending Higher Authority Appeals divided by the number of Higher Authority Appeals.	<40 Days
Lower Authority Appeals Quality:	
% of Lower Authority Appeals with Quality Scores equal to or greater than 85% of potential points, based on the evaluation results of quarterly samples selected from the universe of lower authority benefit appeal hearings.	>80%
TAX MEASURES	Acceptable Levels of Performance
New Employer Status Determinations Time Lapse:	
% of New Employer Status Determinations made within 90 days of the last day in the quarter in which the business became liable.	>70%
Tax Quality:	No more than 3 tax functions failing TPS in any year

REEMPLOYMENT MEASURE

Acceptable Levels of Performance

No single tax function failing

for 3 consecutive years

Facilitate Reemployment:	>57.94%
% of UI claimants who are reemployed within the quarter following the quarter in which they received their first UI payment.	201.0470

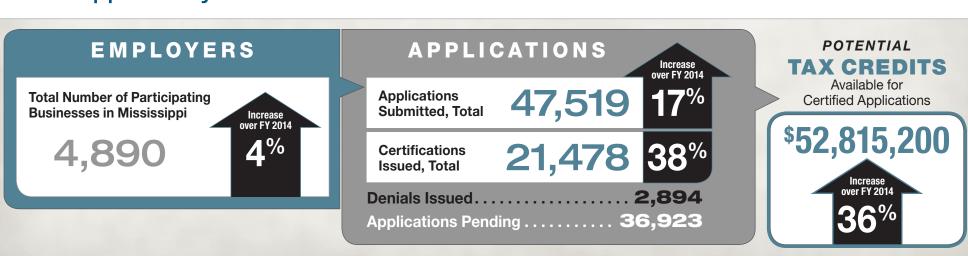
^{*} Mississippi's Acceptable Level of Performance >57.94% for Calendar Year 2014. Note: This is based on the percentage of UI claimants who received a first payment in a calendar quarter who are reemployed in the subsequent quarter.

Tax Performance System (TPS) assessment of the accuracy and completeness of the tax

program determined by scoring, on a pass/fail basis, samples of the 13 tax functions.

SECRETARY STANDARDS IN REGULATION	Performance Criteria
First Payment Promptness: % of Intrastate UI 1st Payments (full weeks only) made within 14/21 days after the week ending date of the first compensable week in the benefit year.	>87%
First Payment Promptness: % of Intrastate UI 1st Payments (full weeks only) made within 35 days after the week ending date of the first compensable week in the benefit year.	>93%
First Payment Promptness: % of Interstate UI 1st Payments (full weeks only) made within 14/21 days after the week ending date of the first compensable week in the benefit year.	>70%
First Payment Promptness: % of Interstate UI 1st Payments (full weeks only) made within 35 days after the week ending date of the first compensable week in the benefit year.	>78%
Lower Authority Appeals: % of Lower Authority Appeals decided within 30 days of filing.	>60%
% of Lower Authority Appeals decided within 45 days of filing.	>80%

Work Opportunity Tax Credit FY 2015 Statistical Report for July 1, 2014 - June 30, 2015



Individual Training Accounts Summary

Provider Name	Course/Major Description	Total Participants Trained	Total Budgeted Amount	Total Amount per Provider	Cost per Participant
Access Training Incorporated	Health Related Occupations	4	\$7,755.00	\$7,755.00	\$1,938.75
Ace Training Center, Inc.	Truck Driving	192	\$681,900.00	\$681,900.00	\$3,551.56
Alcorn State University School of Nursing	Health Related Occupations	12	\$47,500.00	\$47,500.00	\$3,958.33
Bevill State Community College	Health Related Occupations	3	\$4,500.00	\$4,500.00	\$1,500.00
Central Louisiana Technical Community College - Ferriday Campus	Health Related Occupations	4	\$14,341.01	\$14,341.01	\$3,585.25
CNA Training Center, Inc.	Health Related Occupations	18	\$45,000.00	\$45,000.00	\$2,500.00
	Academic Classes	1	\$1,000.00	\$30,599.95	\$1,700.00
Coahoma Community College	Business Occupations	1	\$737.16		
	Health Related Occupations	16	\$28,862.79		
Compulsivatores Incorporated	Computer Occupations	1	\$1,000.00	\$4,000.00	\$1,000.00
Compusystems, Incorporated	Health Related Occupations	3	\$3,000.00	\$4,000.00	
Concorde Career College	Health Related Occupations	1	\$1,500.00	\$1,500.00	\$1,500.00
	Automotive Occupations	1	\$2,647.50		
	Computer Occupations	2	\$2,978.50		
Copiah-Lincoln Community College	Health Related Occupations	58	\$80,484.38	\$188,950.93	\$1,947.95
	Truck Driving	28	\$92,002.80		
	Welding Occupations	8	\$10,837.75		
Corinth Academy of Cosmetology	Cosmetology/Barbering	1	\$1,500.00	\$1,500.00	\$1,500.00
Creative Cosmetology University of America	Cosmetology/Barbering	2	\$1,900.00	\$1,900.00	\$950.00
CRW Truck Driving Training School	Truck Driving	68	\$233,150.00	\$233,150.00	\$3,428.68

Provider Name	Course/Major Description	Total Participants Trained	Total Budgeted Amount	Total Amount per Provider	Cost per Participant
	Academic Classes	104	\$180,816.96		44 000 70
	Business Occupations	13	\$23,137.25		
Delta Ctata I laivavaitu	Computer Occupations	9	\$17,997.50	¢242.714.40	
Delta State University	Health Related Occupations	51	\$103,295.54	\$342,714.40	\$1,832.70
	Miscellaneous Occupations	5	\$9,143.45		
	Service Occupations	5	\$8,323.70		
	Health Related Occupations	10	\$16,420.00		
East Central Community College	Manufacturing	4	\$480.00	\$46,900.00	\$1,803.85
	Truck Driving	12	\$30,000.00		
	Health Related Occupations	18	\$18,871.00		
East Mississippi Community College	Manufacturing	17	\$8,760.00	\$29,560.20	\$798.92
	Truck Driving	2	\$1,929.20		
	Business Occupations	1	\$1,394.00		
	Electrical Occupations	3	\$3,222.65		
Hinds Community College	Health Related Occupations	29	\$73,132.50	\$80,278.15	\$2,293.66
	Service Occupations	1	\$1,419.00		
	Welding Occupations	1	\$1,110.00		
	Business Occupations	1	\$3,952.21		
	Electrical Occupations	6	\$7,800.00		
Halman Cammunity Callana	Funeral Services	2	\$3,190.69	\$88,606.87	\$0.045.17
Holmes Community College	Health Related Occupations	29	\$69,338.97		\$2,215.17
	Truck Driving	1	\$1,810.00		
	Welding Occupations	1	\$2,515.00		

Provider Name	Course/Major Description	Total Participants Trained	Total Budgeted Amount	Total Amount per Provider	Cost per Participant
	Academic Classes	1	\$973.00		
	Automotive Occupations	2	\$2,000.00		
	Business Occupations	1	\$2,000.00		
Itawamba Community College	Health Related Occupations	106	\$77,640.00	\$125,851.00	\$892.56
nawamba Community College	Maintenance Occupations	1	\$1,000.00	\$125,651.00	\$692.50
	Production Machine Occ.	1	\$1,000.00		
	Truck Driving	27	\$40,500.00		
	Welding Occupations	2	\$738.00		
	Building & Construction Trades	3	\$2,142.00	\$64,458.72	\$1,790.52
	Health Related Occupations	24	\$48,461.22		
Jones County Junior College	Maintenance Occupations	1	\$1,571.00		
	Truck Driving	7	\$11,984.50		
	Welding Occupations	1	\$300.00		
Louisiana Delta Community College	Health Related Occupations	2	\$3,415.00	\$3,415.00	\$1,707.50
	Health Related Occupations	60	\$117,788.27		
Meridian Community College	Service Occupations	1	\$1,000.00	\$175,637.77	\$2,042.30
	Truck Driving	25	\$56,849.50		
Midwest Technical Institute dba	Health Related Occupations	2	\$3,000.00	\$13,500.00	\$1,928.57
Delta Technical College	Truck Driving	5	\$10,500.00	φ13,300.00	Φ1,920.37
Mississippi College	Health Related Occupations	1	\$999.00	\$999.00	\$999.00
Mississippi Community College Foundation	Academic Classes	2	\$2,050.00	\$2,050.00	\$1,025.00
Mississippi Delta Community College	Health Related Occupations	57	\$143,563.93	\$143,563.93	\$2,518.67

Provider Name	Course/Major Description	Total Participants Trained	Total Budgeted Amount	Total Amount per Provider	Cost per Participant
	Academic Classes	6	\$27,600.00		
	Automotive Occupations	1	\$1,210.00		
	Building & Construction Trades	1	\$2,876.00		
Mississippi Gulf Coast Community College	Business Occupations	12	\$24,243.45	\$237,857.46	\$1,788.40
wississippi duli Coast Community College	Computer Occupations	1	\$2,221.40	φ231,031.40	φ1,700.40
	Health Related Occupations	108	\$170,846.46		
	Production Machine Occ.	2	\$5,524.00		
	Service Occupations	2	\$3,336.15		
	Academic Classes	16	\$37,058.00	\$47,058.00	\$2,240.86
Mississippi Valley State University	Business Occupations	4	\$8,000.00		
	Computer Occupations	1	\$2,000.00		
Northeast Mississippi Community College	Academic Classes	1	\$610.00	\$88,786.22	\$1,325.17
Northeast Mississippi Community College	Health Related Occupations	66	\$88,176.22	\$00,700.22	φ1,323.17
	Academic Classes	1	\$1,020.00		
	Business Occupations	6	\$16,996.24		
	Electrical Occupations	3	\$4,870.00		
Northwest Mississippi Community College	Health Related Occupations	55	\$82,075.04	\$113,809.18	\$1,580.68
	Service Occupations	1	\$1,799.62		
	Truck Driving	5	\$5,515.00		
	Welding Occupations	1	\$1,533.28		

Provider Name	Course/Major Description	Total Participants Trained	Total Budgeted Amount	Total Amount per Provider	Cost per Participant
	Academic Classes	1	\$1,547.00		
	Building & Construction Trades	2	\$600.00		
	Electrical Occupations	5	\$13,713.00		
Pearl River Community College	Health Related Occupations	98	\$287,172.35	\$324,792.35	\$2,498.40
	Maintenance Occupations	1	\$3,390.00		
	Truck Driving	8	\$14,570.00		
	Welding Occupations	15	\$3,800.00		
Phillips Community College UA-Helena Campus	Health Related Occupations	8	\$12,609.23	\$12,609.23	\$1,576.15
Southeastern Career Training Centers, Inc.	Truck Driving	26	\$89,600.00	\$89,600.00	\$3,446.15
	Academic Classes	1	\$510.00	\$78,724.60	\$2,186.79
	Business Occupations	2	\$4,727.50		
Southwest Mississippi Community College	Health Related Occupations	30	\$66,144.35		
	Truck Driving	2	\$6,479.00		
	Welding Occupations	1	\$863.75		
Stepping Stones Career and Community Center	Health Related Occupations	11	\$11,440.00	\$11,440.00	\$1,040.00
Three Rivers College	Service Occupations	1	\$4,000.00	\$4,000.00	\$4,000.00
Truck Driver Institute, Inc.	Truck Driving	63	\$221,200.00	\$221,200.00	\$3,511.11
	Academic Classes	14	\$25,055.43		
University of Mississippi	Business Occupations	1	\$2,000.00	\$30,055.43	\$1,878.46
	Computer Occupations	1	\$3,000.00		
University of Mississippi Medical Center-Student Affairs	Health Related Occupations	1	\$3,284.77	\$3,284.77	\$3,284.77
Linite and the of Oceaharm Minerical and	Health Related Occupations	1	\$6,000.00	\$62,718.18	0.1101.01
University of Southern Mississippi	Service Occupations	14	\$56,718.18	φυ∠,1 10.10	\$4,181.21
Vaughn's Beauty College	Cosmetology/Barbering	1	\$2,000.00	\$2,000.00	\$2,000.00
TOTAL		1,682	\$3,708,067.35	\$3,708,067.35	\$2,204.56

Local Workforce Investment Areas Individual Training Accounts

Local Area	Provider Name	Course Major	# of Participants	Total Amount
Delta	Ace Training Center, Inc.	Truck Driving	76	\$273,000.00
Delta	Coahoma Community College	Academic Classes	1	\$1,000.00
Delta	Coahoma Community College	Business Occupations	1	\$737.16
Delta	Coahoma Community College	Health Related Occupations	16	\$28,862.79
Delta	Compusystems, Incorporated	Computer Occupations	1	\$1,000.00
Delta	Compusystems, Incorporated	Health Related Occupations	3	\$3,000.00
Delta	CRW Truck Driving Training School	Truck Driving	35	\$119,950.00
Delta	Delta State University	Academic Classes	99	\$173,761.89
Delta	Delta State University	Business Occupations	13	\$23,137.25
Delta	Delta State University	Computer Occupations	9	\$17,997.50
Delta	Delta State University	Health Related Occupations	49	\$100,295.54
Delta	Delta State University	Miscellaneous Occupations	5	\$9,143.45
Delta	Delta State University	Service Occupations	5	\$8,323.70
Delta	Hinds Community College	Health Related Occupations	1	\$2,017.50
Delta	Hinds Community College	Welding Occupations	1	\$1,110.00
Delta	Holmes Community College	Electrical Occupations	3	\$3,500.00
Delta	Holmes Community College	Health Related Occupations	15	\$42,673.85
Delta	Holmes Community College	Welding Occupations	1	\$2,515.00
Delta	Itawamba Community College	Health Related Occupations	1	\$3,206.00
Delta	Midwest Technical Institute dba Delta Technical College	Truck Driving	1	\$3,500.00
Delta	Mississippi Delta Community College	Health Related Occupations	56	\$142,063.93
Delta	Mississippi Valley State University	Academic Classes	16	\$37,058.00
Delta	Mississippi Valley State University	Business Occupations	4	\$8,000.00

Local Area	Provider Name	Course Major	# of Participants	Total Amount
Delta	Mississippi Valley State University	Computer Occupations	1	\$2,000.00
Delta	Northwest Mississippi Community College	Business Occupations	5	\$12,996.24
Delta	Northwest Mississippi Community College	Electrical Occupations	1	\$1,925.00
Delta	Northwest Mississippi Community College	Health Related Occupations	15	\$29,857.97
Delta	Northwest Mississippi Community College	Service Occupations	1	\$1,799.62
Delta	Northwest Mississippi Community College	Truck Driving	1	\$1,060.00
Delta	Northwest Mississippi Community College	Welding Occupations	1	\$1,533.28
Delta	Phillips Community College UA-Helena Campus	Health Related Occupations	7	\$11,609.23
Delta	Three Rivers College	Service Occupations	1	\$4,000.00
Delta	Truck Driver Institute, Inc.	Truck Driving	17	\$61,200.00
Delta	University of Mississippi	Academic Classes	2	\$9,740.43
Delta	University of Mississippi	Business Occupations	1	\$2,000.00
Mississippi Partnership	Access Training Incorporated	Health Related Occupations	2	\$3,000.00
Mississippi Partnership	Ace Training Center, Inc.	Truck Driving	1	\$2,500.00
Mississippi Partnership	Bevill State Community College	Health Related Occupations	3	\$4,500.00
Mississippi Partnership	Concorde Career College	Health Related Occupations	1	\$1,500.00
Mississippi Partnership	Corinth Academy of Cosmetology	Cosmetology/Barbering	1	\$1,500.00
Mississippi Partnership	Creative Cosmetology University of America	Cosmetology/Barbering	2	\$1,900.00
Mississippi Partnership	CRW Truck Driving Training School	Truck Driving	2	\$5,000.00
Mississippi Partnership	Delta State University	Academic Classes	4	\$5,555.07
Mississippi Partnership	Delta State University	Health Related Occupations	2	\$3,000.00
Mississippi Partnership	East Central Community College	Health Related Occupations	6	\$8,950.00
Mississippi Partnership	East Central Community College	Manufacturing	4	\$480.00
Mississippi Partnership	East Mississippi Community College	Health Related Occupations	18	\$18,871.00
Mississippi Partnership	East Mississippi Community College	Manufacturing	17	\$8,760.00
Mississippi Partnership	East Mississippi Community College	Truck Driving	2	\$1,929.20

Local Area	Provider Name	Course Major	# of Participants	Total Amount
Mississippi Partnership	Holmes Community College	Electrical Occupations	2	\$3,000.00
Mississippi Partnership	Holmes Community College	Health Related Occupations	8	\$14,909.00
Mississippi Partnership	Holmes Community College	Truck Driving	1	\$1,810.00
Mississippi Partnership	Itawamba Community College	Academic Classes	1	\$973.00
Mississippi Partnership	Itawamba Community College	Automotive Occupations	2	\$2,000.00
Mississippi Partnership	Itawamba Community College	Business Occupations	1	\$2,000.00
Mississippi Partnership	Itawamba Community College	Health Related Occupations	105	\$74,434.00
Mississippi Partnership	Itawamba Community College	Maintenance Occupations	1	\$1,000.00
Mississippi Partnership	Itawamba Community College	Production Machine Occ.	1	\$1,000.00
Mississippi Partnership	Itawamba Community College	Truck Driving	27	\$40,500.00
Mississippi Partnership	Itawamba Community College	Welding Occupations	2	\$738.00
Mississippi Partnership	Meridian Community College	Health Related Occupations	5	\$7,901.00
Mississippi Partnership	Midwest Technical Institute dba Delta Technical College	Health Related Occupations	2	\$3,000.00
Mississippi Partnership	Midwest Technical Institute dba Delta Technical College	Truck Driving	4	\$7,000.00
Mississippi Partnership	Mississippi Community College Foundation	Academic Classes	2	\$2,050.00
Mississippi Partnership	Mississippi Delta Community College	Health Related Occupations	1	\$1,500.00
Mississippi Partnership	Northeast Mississippi Community College	Academic Classes	1	\$610.00
Mississippi Partnership	Northeast Mississippi Community College	Health Related Occupations	66	\$88,176.22
Mississippi Partnership	Northwest Mississippi Community College	Academic Classes	1	\$1,020.00
Mississippi Partnership	Northwest Mississippi Community College	Business Occupations	1	\$4,000.00
Mississippi Partnership	Northwest Mississippi Community College	Electrical Occupations	2	\$2,945.00
Mississippi Partnership	Northwest Mississippi Community College	Health Related Occupations	39	\$51,493.15
Mississippi Partnership	Northwest Mississippi Community College	Truck Driving	4	\$4,455.00
Mississippi Partnership	Phillips Community College UA-Helena Campus	Health Related Occupations	1	\$1,000.00
Mississippi Partnership	Stepping Stones Career and Community Center	Health Related Occupations	11	\$11,440.00

Local Area	Provider Name	Course Major	# of Participants	Total Amount
Mississippi Partnership	Truck Driver Institute, Inc.	Truck Driving	1	\$2,500.00
Mississippi Partnership	University of Mississippi	Academic Classes 9		\$10,505.00
Mississippi Partnership	University of Mississippi	Computer Occupations	1	\$3,000.00
Mississippi Partnership	Vaughn's Beauty College	Cosmetology/Barbering	1	\$2,000.00
Southcentral Miss. Works	Access Training Incorporated	Health Related Occupations	2	\$4,755.00
Southcentral Miss. Works	Ace Training Center, Inc.	Truck Driving	78	\$277,900.00
Southcentral Miss. Works	Alcorn State University School of Nursing	Health Related Occupations	12	\$47,500.00
Southcentral Miss. Works	Central Louisiana Technical Community College - Ferriday Campus	Health Related Occupations	4	\$14,341.01
Southcentral Miss. Works	CNA Training Center, Inc.	Health Related Occupations	18	\$45,000.00
Southcentral Miss. Works	Copiah-Lincoln Community College	Automotive Occupations	1	\$2,647.50
Southcentral Miss. Works	Copiah-Lincoln Community College	Computer Occupations 2		\$2,978.50
Southcentral Miss. Works	Copiah-Lincoln Community College	Health Related Occupations	56	\$78,174.38
Southcentral Miss. Works	Copiah-Lincoln Community College	Truck Driving 28		\$92,002.80
Southcentral Miss. Works	Copiah-Lincoln Community College	Welding Occupations 8		\$10,837.75
Southcentral Miss. Works	CRW Truck Driving Training School	Truck Driving	22	\$79,200.00
Southcentral Miss. Works	Delta State University	Academic Classes	1	\$1,500.00
Southcentral Miss. Works	East Central Community College	Health Related Occupations	1	\$1,707.00
Southcentral Miss. Works	Hinds Community College	Business Occupations	1	\$1,394.00
Southcentral Miss. Works	Hinds Community College	Electrical Occupations	3	\$3,222.65
Southcentral Miss. Works	Hinds Community College	Health Related Occupations	28	\$71,115.00
Southcentral Miss. Works	Hinds Community College	Service Occupations 1		\$1,419.00
Southcentral Miss. Works	Holmes Community College	Business Occupations 1		\$3,952.21
Southcentral Miss. Works	Holmes Community College	Electrical Occupations 1		\$1,300.00
Southcentral Miss. Works	Holmes Community College	Funeral Services	2	\$3,190.69
Southcentral Miss. Works	Holmes Community College	Health Related Occupations	6	\$11,756.12

Local Area	Provider Name	Course Major	# of Participants	Total Amount
Southcentral Miss. Works	Jones County Junior College	Health Related Occupations	1	\$1,718.00
Southcentral Miss. Works	Louisiana Delta Community College	Health Related Occupations 2		\$3,415.00
Southcentral Miss. Works	Meridian Community College	Health Related Occupations	1	\$3,639.60
Southcentral Miss. Works	Mississippi College	Health Related Occupations	1	\$999.00
Southcentral Miss. Works	Pearl River Community College	Health Related Occupations	2	\$8,282.66
Southcentral Miss. Works	SouthEastern Career Training Centers, Inc.	Truck Driving	17	\$61,100.00
Southcentral Miss. Works	Southwest Mississippi Community College	Business Occupations	2	\$4,727.50
Southcentral Miss. Works	Southwest Mississippi Community College	Health Related Occupations	29	\$63,649.85
Southcentral Miss. Works	Southwest Mississippi Community College	Truck Driving	2	\$6,479.00
Southcentral Miss. Works	Southwest Mississippi Community College	Welding Occupations	1	\$863.75
Southcentral Miss. Works	University of Mississippi	Academic Classes	2	\$3,895.00
Southcentral Miss. Works	University of Mississippi Medical Center-Student Affairs	Health Related Occupations	1	\$3,284.77
Southcentral Miss. Works	University of Southern Mississippi	Service Occupations	2	\$7,000.00
Twin Districts	Ace Training Center, Inc.	Truck Driving	37	\$128,500.00
Twin Districts	Copiah-Lincoln Community College	Health Related Occupations	2	\$2,310.00
Twin Districts	CRW Truck Driving Training School	Truck Driving	9	\$29,000.00
Twin Districts	East Central Community College	Health Related Occupations	3	\$5,763.00
Twin Districts	East Central Community College	Truck Driving	12	\$30,000.00
Twin Districts	Jones County Junior College	Building & Construction Trades	3	\$2,142.00
Twin Districts	Jones County Junior College	Health Related Occupations	23	\$46,743.22
Twin Districts	Jones County Junior College	Maintenance Occupations 1		\$1,571.00
Twin Districts	Jones County Junior College	Truck Driving 7		\$11,984.50
Twin Districts	Jones County Junior College	Welding Occupations 1		\$300.00
Twin Districts	Meridian Community College	Health Related Occupations	54	\$106,247.67
Twin Districts	Meridian Community College	Service Occupations	1	\$1,000.00

Local Area	Provider Name	Course Major	# of Participants	Total Amount
Twin Districts	Meridian Community College	Truck Driving	25	\$56,849.50
Twin Districts	Mississippi Gulf Coast Community College	Academic Classes	6	\$27,600.00
Twin Districts	Mississippi Gulf Coast Community College	Automotive Occupations	1	\$1,210.00
Twin Districts	Mississippi Gulf Coast Community College	Building & Construction Trades	1	\$2,876.00
Twin Districts	Mississippi Gulf Coast Community College	Business Occupations	12	\$24,243.45
Twin Districts	Mississippi Gulf Coast Community College	Computer Occupations	1	\$2,221.40
Twin Districts	Mississippi Gulf Coast Community College	Health Related Occupations	108	\$170,846.46
Twin Districts	Mississippi Gulf Coast Community College	Production Machine Occ.	2	\$5,524.00
Twin Districts	Mississippi Gulf Coast Community College	Service Occupations	2	\$3,336.15
Twin Districts	Northwest Mississippi Community College	Health Related Occupations	1	\$723.92
Twin Districts	Pearl River Community College	Academic Classes	1	\$1,547.00
Twin Districts	Pearl River Community College	Building & Construction Trades	2	\$600.00
Twin Districts	Pearl River Community College	Electrical Occupations	5	\$13,713.00
Twin Districts	Pearl River Community College	Health Related Occupations	96	\$278,889.69
Twin Districts	Pearl River Community College	Maintenance Occupations	1	\$3,390.00
Twin Districts	Pearl River Community College	Truck Driving	8	\$14,570.00
Twin Districts	Pearl River Community College	Welding Occupations	15	\$3,800.00
Twin Districts	SouthEastern Career Training Centers, Inc.	Truck Driving	9	\$28,500.00
Twin Districts	Southwest Mississippi Community College	Academic Classes	1	\$510.00
Twin Districts	Southwest Mississippi Community College	Health Related Occupations	1	\$2,494.50
Twin Districts	Truck Driver Institute, Inc.	Truck Driving 45		\$157,500.00
Twin Districts	University of Mississippi	Academic Classes	Classes 1	
Twin Districts	University of Southern Mississippi	Health Related Occupations	Health Related Occupations 1	
Twin Districts	University of Southern Mississippi	Service Occupations	12	\$49,718.18
TOTAL			1,682	\$3,708,067.35

Local Workforce Investment Areas Individual Training Accounts

DELTA INDIVIDUAL TRAINING ACCOUNTS

Provider Name	Course/Major Description	Total Participants Trained	Total Budgeted Amount	Total Amount per Provider	Cost per Participant
Ace Training Center, Inc.	Truck Driving	76	\$273,000.00	\$273,000.00	\$3,592.11
	Academic Classes	1	\$1,000.00	\$30,599.95	\$1,700.00
Coahoma Community College	Business Occupations	1	\$737.16		
	Health Related Occupations	16	\$28,862.79		
Communications Incommunicated	Computer Occupations	1	\$1,000.00	4000	\$1,000.00
Compusystems, Incorporated	Health Related Occupations	3	\$3,000.00	4000	
CRW Truck Driving Training School	Truck Driving	35	\$119,950.00	\$119,950.00	\$3,427.14
	Academic Classes	99	\$173,761.89	\$332,659.33	\$1,848.11
	Business Occupations	13	\$23,137.25		
Dolto Ctata I Inivavaity	Computer Occupations	9	\$17,997.50		
Delta State University	Health Related Occupations	49	\$100,295.54		
	Miscellaneous Occupations	5	\$9,143.45		
	Service Occupations	5	\$8,323.70		
Llinda Cammunitu Callaga	Health Related Occupations	1	\$2,017.50	\$3,127.50	\$1,563.75
Hinds Community College	Welding Occupations	1	\$1,110.00		
	Electrical Occupations	3	\$3,500.00	\$48,688.85	
Holmes Community College	Health Related Occupations	15	\$42,673.85		\$2,562.57
	Welding Occupations	1	\$2,515.00		
Itawamba Community College	Health Related Occupations	1	\$3,206.00	\$3,206.00	\$3,206.00

DELTA INDIVIDUAL TRAINING ACCOUNTS

Provider Name	Course/Major Description	Total Participants Trained	Total Budgeted Amount	Total Amount per Provider	Cost per Participant
Midwest Technical Institute dba Delta Technical College	Truck Driving	1	\$3,500.00	\$3,500.00	\$3,500.00
Mississippi Delta Community College	Health Related Occupations	56	\$142,063.93	\$142,063.93	\$2,536.86
	Academic Classes	16	\$37,058.00		
Mississippi Valley State University	Business Occupations	4	\$8,000.00	\$47,058.00	\$2,240.86
	Computer Occupations	1	\$2,000.00		
	Business Occupations	5	\$12,996.24	\$49,172.11	\$2,048.84
	Electrical Occupations	1	\$1,925.00		
Nawhawat Missississis Carana mitu Callana	Health Related Occupations	15	\$29,857.97		
Northwest Mississippi Community College	Service Occupations	1	\$1,799.62		
	Truck Driving	1	\$1,060.00		
	Welding Occupations	1	\$1,533.28		
Phillips Community College UA-Helena Campus	Health Related Occupations	7	\$11,609.23	\$11,609.23	\$1,658.46
Three Rivers College	Service Occupations	1	\$4,000.00	\$4,000.00	\$4,000.00
Truck Driver Institute, Inc.	Truck Driving	17	\$61,200.00	\$61,200.00	\$3,600.00
Linivagaity of Minningian	Academic Classes	2	\$9,740.43	\$11,740.43	\$3,913.48
University of Mississippi	Business Occupations	1	\$2,000.00		
TOTAL		465	\$1,145,575.33	\$1,145,575.33	\$2,463.60

MISSISSIPPI PARTNERSHIP INDIVIDUAL TRAINING ACCOUNTS

Provider Name	Course/Major Description	Total Participants Trained	Total Budgeted Amount	Total Amount per Provider	Cost per Participant
Access Training Incorporated	Health Related Occupations	2	\$3,000.00	\$3,000.00	\$1,500.00
Ace Training Center, Inc.	Truck Driving	1	\$2,500.00	\$2,500.00	\$2,500.00
Bevill State Community College	Health Related Occupations	3	\$4,500.00	\$4,500.00	\$1,500.00
Concorde Career College	Health Related Occupations	1	\$1,500.00	\$1,500.00	\$1,500.00
Corinth Academy of Cosmetology	Cosmetology/Barbering	1	\$1,500.00	\$1,500.00	\$1,500.00
Creative Cosmetology University of America	Cosmetology/Barbering	2	\$1,900.00	\$1,900.00	\$950.00
CRW Truck Driving Training School	Truck Driving	2	\$5,000.00	\$5,000.00	\$2,500.00
Dalta Chata I laivavaite.	Academic Classes	4	\$5,555.07	\$0.555.07	\$1,425.85
Delta State University	Health Related Occupations	2	\$3,000.00	\$8,555.07	
Fact Control Consequents Callege	Health Related Occupations	6	\$8,950.00	\$9,430.00	\$943.00
East Central Community College	Manufacturing	4	\$480.00		
	Health Related Occupations	18	\$18,871.00	\$29,560.20	\$798.92
East Mississippi Community College	Manufacturing	17	\$8,760.00		
	Truck Driving	2	\$1,929.20		
	Electrical Occupations	2	\$3,000.00		
Holmes Community College	Health Related Occupations	8	\$14,909.00	\$19,719.00	\$1,792.64
	Truck Driving	1	\$1,810.00		
	Academic Classes	1	\$973.00	\$122,645.00	\$876.04
	Automotive Occupations	2	\$2,000.00		
	Business Occupations	1	\$2,000.00		
Have a back of Compression in the Callege	Health Related Occupations	105	\$74,434.00		
Itawamba Community College	Maintenance Occupations	1	\$1,000.00		
	Production Machine Occ.	1	\$1,000.00		
	Truck Driving	27	\$40,500.00		
	Welding Occupations	2	\$738.00		

MISSISSIPPI PARTNERSHIP INDIVIDUAL TRAINING ACCOUNTS

Provider Name	Course/Major Description	Total Participants Trained	Total Budgeted Amount	Total Amount per Provider	Cost per Participant
Meridian Community College	Health Related Occupations	5	\$7,901.00	\$7,901.00	\$1,580.20
Midwest Technical Institute dba	Health Related Occupations	2	\$3,000.00	\$10,000.00	\$1,666.67
Delta Technical College	Truck Driving	4	\$7,000.00	\$10,000.00	Φ1,000.07
Mississippi Community College Foundation	Academic Classes	2	\$2,050.00	\$2,050.00	\$1,025.00
Mississippi Delta Community College	Health Related Occupations	1	\$1,500.00	\$1,500.00	\$1,500.00
Northeast Mississippi Community College	Academic Classes	1	\$610.00	\$88,786.22	A 4 005 47
Northeast Mississippi Community College	Health Related Occupations	66	\$88,176.22	\$00,700.22	\$1,325.17
	Academic Classes	1	\$1,020.00		\$1,359.85
	Business Occupations	1	\$4,000.00		
Northwest Mississippi Community College	Electrical Occupations	2	\$2,945.00	\$63,913.15	
	Health Related Occupations	39	\$51,493.15		
	Truck Driving	4	\$4,455.00		
Phillips Community College UA-Helena Campus	Health Related Occupations	1	\$1,000.00	\$1,000.00	\$1,000.00
Stepping Stones Career and Community Center	Health Related Occupations	11	\$11,440.00	\$11,440.00	\$1,040.00
Truck Driver Institute, Inc.	Truck Driving	1	\$2,500.00	\$2,500.00	\$2,500.00
I had a second to a f NA's a decision of	Academic Classes	9	\$10,505.00	\$10.505.00	#1 050 50
University of Mississippi	Computer Occupations	1	\$3,000.00	\$13,505.00	\$1,350.50
Vaughn's Beauty College	Cosmetology/Barbering	1	\$2,000.00	\$2,000.00	\$2,000.00
TOTAL		368	\$414,404.64	\$414,404.64	\$1,126.10

SOUTHCENTRAL MISSISSIPPI INDIVIDUAL TRAINING ACCOUNTS

Provider Name	Course/Major Description	Total Participants Trained	Total Budgeted Amount	Total Amount per Provider	Cost per Participants
Access Training Incorporated	Health Related Occupations	2	\$4,755.00	\$4,755.00	\$2,377.50
Ace Training Center, Inc.	Truck Driving	78	\$277,900.00	\$277,900.00	\$3,562.82
Alcorn State University School of Nursing	Health Related Occupations	12	\$47,500.00	\$47,500.00	\$3,958.33
Central Louisiana Technical Community College - Ferriday Campus	Health Related Occupations	4	\$14,341.01	\$14,341.01	\$3,585.25
CNA Training Center, Inc.	Health Related Occupations	18	\$45,000.00	\$45,000.00	\$2,500.00
	Automotive Occupations	1	\$2,647.50		
	Computer Occupations	2	\$2,978.50		\$1,964.64
Copiah-Lincoln Community College	Health Related Occupations	56	\$78,174.38	\$186,640.93	
	Truck Driving	28	\$92,002.80		
	Welding Occupations	8	\$10,837.75		
CRW Truck Driving Training School	Truck Driving	22	\$79,200.00	\$79,200.00	\$3,600.00
Delta State University	Academic Classes	1	\$1,500.00	\$1,500.00	\$1,500.00
East Central Community College	Health Related Occupations	1	\$1,707.00	\$1,707.00	\$1,707.00
	Business Occupations	1	\$1,394.00		Ф0.007.00
Hinda Cammunity Callaga	Electrical Occupations	3	\$3,222.65	\$77,150.65	
Hinds Community College	Health Related Occupations	28	\$71,115.00	\$77,150.65	\$2,337.90
	Service Occupations	1	\$1,419.00		
	Business Occupations	1	\$3,952.21		
	Electrical Occupations	1	\$1,300.00	\$20.100.00	\$0.040.00
Holmes Community College	Funeral Services	2	\$3,190.69	\$20,199.02	\$2,019.90
	Health Related Occupations	6	\$11,756.12		

SOUTHCENTRAL MISSISSIPPI INDIVIDUAL TRAINING ACCOUNTS

Provider Name	Course/Major Description	Total Participants Trained	Total Budgeted Amount	Total Amount per Provider	Cost per Participants
Jones County Junior College	Health Related Occupations	1	\$1,718.00	\$1,718.00	\$1,718.00
Louisiana Delta Community College	Health Related Occupations	2	\$3,415.00	\$3,415.00	\$1,707.50
Meridian Community College	Health Related Occupations	1	\$3,639.60	\$3,639.60	\$3,639.60
Mississippi College	Health Related Occupations	1	\$999.00	\$999.00	\$999.00
Pearl River Community College	Health Related Occupations	2	\$8,282.66	\$8,282.66	\$4,141.33
Southeastern Career Training Centers, Inc.	Truck Driving	17	\$61,100.00	\$61,100.00	\$3,594.12
	Business Occupations	2	\$4,727.50		\$2,227.06
	Health Related Occupations	29	\$63,649.85	Ф75 700 10	
Southwest Mississippi Community College	Truck Driving	2	\$6,479.00	\$75,720.10	
	Welding Occupations	1	\$863.75		
University of Mississippi	Academic Classes	2	\$3,895.00	\$3,895.00	\$1,947.50
University of Mississippi Medical Center-Student Affairs	Health Related Occupations	1	\$3,284.77	\$3,284.77	\$3,284.77
University of Southern Mississippi	Service Occupations	2	\$7,000.00	\$7,000.00	\$3,500.00
TOTAL		339	\$924,947.74	\$924,947.74	\$2,728.46

TWIN DISTRICTS INDIVIDUAL TRAINING ACCOUNTS

Provider Name	Course/Major Description	Total Participants Trained	Total Budgeted Amount	Total Amount per Provider	Cost per Participants
Ace Training Center, Inc.	Truck Driving	37	\$128,500.00	\$128,500.00	\$3,472.97
Copiah-Lincoln Community College	Health Related Occupations	2	\$2,310.00	\$2,310.00	\$1,155.00
CRW Truck Driving Training School	Truck Driving	9	\$29,000.00	\$29,000.00	\$3,222.22
Fact Control Community College	Health Related Occupations	3	\$5,763.00	\$35,763.00	\$2,384.20
East Central Community College	Truck Driving	12	\$30,000.00	\$35,763.00	Φ2,304.2U
	Building & Construction Trades	3	\$2,142.00		
	Health Related Occupations	23	\$46,743.22		\$1,792.59
Jones County Junior College	Maintenance Occupations	1	\$1,571.00	\$62,740.72	
	Truck Driving	7	\$11,984.50		
	Welding Occupations	1	\$300.00		
	Health Related Occupations	54	\$106,247.67	\$164,097.17	\$2,051.21
Meridian Community College	Service Occupations	1	\$1,000.00		
	Truck Driving	25	\$56,849.50		
	Academic Classes	6	\$27,600.00		
	Automotive Occupations	1	\$1,210.00		
	Building & Construction Trades	1	\$2,876.00		
Mississippi Cult Coast Community Callege	Business Occupations	12	\$24,243.45	\$007.057.46	\$1,788.40
Mississippi Gulf Coast Community College	Computer Occupations	1	\$2,221.40	\$237,857.46	Φ1,700.40
	Health Related Occupations	108	\$170,846.46		
	Production Machine Occ.	2	\$5,524.00		
	Service Occupations	2	\$3,336.15		
Northwest Mississippi Community College	Health Related Occupations	1	\$723.92	\$723.92	\$723.92

TWIN DISTRICTS INDIVIDUAL TRAINING ACCOUNTS

Provider Name	Course/Major Description	Total Participants Trained	Total Budgeted Amount	Total Amount per Provider	Cost per Participants
	Academic Classes	1	\$1,547.00		
	Building & Construction Trades	2	\$600.00		
	Electrical Occupations	5	\$13,713.00		\$2,472.73
Pearl River Community College	Health Related Occupations	96	\$278,889.69	\$316,509.69	
	Maintenance Occupations	1	\$3,390.00		
	Truck Driving	8	\$14,570.00		
	Welding Occupations	15	\$3,800.00		
Southeastern Career Training Centers, Inc.	Truck Driving	9	\$28,500.00	\$28,500.00	\$3,166.67
O and have at Miles in size in Community Cally	Academic Classes	1	\$510.00	\$0.004.50	\$1,502.25
Southwest Mississippi Community College	Health Related Occupations	1	\$2,494.50	\$3,004.50	
Truck Driver Institute, Inc.	Truck Driving	45	\$157,500.00	\$157,500.00	\$3,500.00
University of Mississippi	Academic Classes	1	\$915.00	\$915.00	\$915.00
University of Southern Mississippi	Health Related Occupations	1	\$6,000.00	Ф.Г. 740.40	\$4,000,04
	Service Occupations	12	\$49,718.18	\$55,718.18	\$4,286.01
TOTAL		510	\$1,223,139.64	\$1,223,139.64	\$2,398.31

Individual Training Account Types and Participants

ITA BY FUND SOURCE

Funding Source Description	Number of Participants
Adult	1,197
Harrah's Dislocated Worker NEG	21
Dislocated Worker	420
In School Youth	10
National Emergency Grant	1
Out of School Youth	17
NEG - Dislocated Worker Training	16
TOTAL	1,682

MDES Narative Report by Fund Source Category	Number of Participants
Adult	1,197
Dislocated Worker	420
Youth	27
NEG	38
TOTAL	1,682

Local Workforce Investment Area	Number of Students Trained	Total Amount Spent
1. Delta	465	\$1,145,575.33
2. MS Partnership	368	\$414,404.64
3. Southcentral	339	\$924,947.74
4. Twin Districts	510	\$1,223,139.64
TOTAL	1,682	\$3,708,067.35

ITA TRAINING TYPES AND PARTICIPANTS

Occupation Training Types Summary	Number of Participants	Total Expenditure Amount
Academic Classes	148	\$278,240.39
Automotive Occupations	4	\$5,857.50
Building & Construction Trades	6	\$5,618.00
Business Occupations	42	\$87,187.81
Computer Occupations	15	\$29,197.40
Cosmetology/Barbering	4	\$5,400.00
Electrical Occupations	17	\$29,605.65
Funeral Services	2	\$3,190.69
Health Related Occupations	886	\$1,636,617.03
Maintenance Occupations	3	\$5,961.00
Manufacturing	21	\$9,240.00
Miscellaneous Occupations	5	\$9,143.45
Production Machine Occupations	3	\$6,524.00
Service Occupations	25	\$76,596.65
Truck Driving	471	\$1,497,990.00
Welding Occupations	30	\$21,697.78
TOTAL	1,682	\$3,708,067.35

Individual Training Account Course Listing

ACADEMIC CLASSES

ALTERNATE ROUTE TO TEACHER'S LICENSE

BACHELOR IN GENERAL STUDIES

BACHELOR OF ARTS - ENGLISH

BACHELOR OF ARTS IN EDUC - SECONDARY ED - ENGLISH

BACHELOR OF ARTS TEACHER LICENSURE

BACHELOR OF BUSINESS ADMINISTRATION - GENERAL

BACHELOR OF SCIENCE - CHILD DEVELOPMENT

BACHELOR OF SCIENCE IN AUDIOLOGY & SPEECH PATHOLOGY

BACHELOR OF SCIENCE IN BIOLOGY

BACHELOR OF SCIENCE IN CRIMINAL JUSTICE

BACHELOR OF SCIENCE IN EDUCATION - ELEMENTARY ED

BACHELOR OF SCIENCE IN PUBLIC ADMINISTRATION

BACHELOR OF SCIENCE IN SOCIAL WORK

BACHELOR OF SCIENCE INTERDISCIPLINARY STUDIES(K-8)

BACHELOR OF SCIENCE SECONDARY EDUCATION - BIOLOGY

BACHELOR OF SCIENCE SOCIAL SCIENCE EDU SECONDARY

BACHELOR'S OF SCIENCE - HEALTH, PHYS EDU, & REC

BACHELOR'S OF SCIENCE IN APPLIED TECHNOLOGY

BACHELOR'S OF SCIENCE IN MATHEMATICS

BACHELOR'S OF SCIENCE IN NUTRITION AND DIETETICS

BACHELOR'S OF SCIENCE IN SOCIAL SCIENCE

BASIC LAW ENFORCEMENT

EMERGENCY MEDICAL TECH - BASIC

INSTRUMENTATION TECHNOLOGY

INTERGRATED MASTER'S OF BUSINESS ADMINISTRATION

AUTOMOTIVE OCCUPATIONS

AUTOMOTIVE SERVICE TECH. - CERTIFICATE **DIESEL EQUIPMENT TECH - CERTIFICATION INDUSTRIAL MAINTENANCE - ASSOCIATE DEGREE**

BUILDING & CONSTRUCTION TRADES

DRAFTING AND DESIGN - ASSOCIATE DEGREE **HEAVY EQUIPMENT & MAINTENANCE OPERATIONS COMBO** PIPEFITTING NCCER APPRENTICESHIP LEVELS 1 - 2

BUSINESS OCCUPATIONS

ACCOUNTING TECH

BACHELOR OF BUSINESS ADMIN - ACCOUNTING

BACHELOR OF BUSINESS ADMINISTRATION - MANAGEMENT

BACHELOR OF BUSINESS ADMINISTRATION - MARKETING

BACHELOR OF SCIENCE - INTERDISCIPLINARY STUDIES

BACHELOR OF SCIENCE IN COMMERCIAL AVIATION

BUSINESS ADMINISTRATION

BUSINESS OFFICE TECHNOLOGY - ASSOCIATE DEGREE

COURT REPORTER

MARKETING MANAGEMENT

OFFICE SYSTEM TECH - ASSOCIATE

PARALEGAL

PROCESS OPERATIONS - 2 YEAR

COMPUTER OCCUPATIONS

BACHELOR OF BUS ADMIN - MANAGEMENT INFO SYSTEMS

BACHELOR OF BUSINESS ADMINISTRATION -

COMPUTER INFORMATION SYSTEMS

COMPUTER INFORMATION SYSTEMS TECH (LAN)

COMPUTER TECHNOLOGY - CERTIFICATE

INFORMATION SYSTEMS TECHNOLOGY - ASSOCIATES DEGREE

COSMETOLOGY/BARBERING

BARBER

COSMETOLOGY

COSMETOLOGY INSTRUCTOR

ELECTRICAL OCCUPATIONS

ELECTRICAL LINEMAN

ELECTRICAL LINEMAN - ASSOCIATES DEGREE

ELECTRICAL TECH - ASSOCIATE

ELECTRONIC TECH - CERTIFICATE

ELECTRONICS TECHNOLOGY -ASSOCIATE DEGREE

INDUSTRIAL ELECTRONICS ENGINEERING TECHNOLOGY

FUNERAL SERVICES

FUNERAL SERVICES

HEALTH RELATED OCCUPATIONS

CARDIOVASCULAR TECH

DENTAL ASSISTING TECHNOLOGY - CERTIFICATE

DENTAL HYGIENE

EMERGENCY MED TECHNOLOGY / PARAMEDIC

HEALTH CARE ASSISTANT

HEALTH INFORMATION TECH

MEDICAL ASSISTANT - CERTIFICATE

MEDICAL CLERICAL/BILLING CLERK

MEDICAL INSURANCE CLERK / CODING

MEDICAL LAB

MEDICAL OFFICE TECHNOLOGY - HEALTH CARE DATA

NURSING - ACCELERATED TRACK LPN TO RN

NURSING - ASSOCIATE DEGREE (RN)

NURSING - BACHELOR OF SCIENCE (BSN)

NURSING - CERTIFIED NURSING ASSISTANT (CNA)

NURSING - LICENSED PRACTICAL NURSE (LPN)

OCCUPATIONAL SAFETY AND HEALTH - A.S.

OCCUPATIONAL THERAPY

PHARMACY TECH

PHLEBOTOMY (CLINICAL)

PHYSICAL THERAPIST ASSIST TECH

RADIOGRAPHY TECH - ASSOCIATE DEGREE

RESPIRATORY CARE

SURGICAL TECH - ASSOCIATE DEGREE

MAINTENANCE OCCUPATIONS

HEATING & AIR CONDITIONING - ASSOCIATE

MANUFACTURING

MANUFACTURING - BASIC SKILLS

MISCELL ANFOUS OCCUPATIONS

BUSINESS ADMINISTRATION IN FINANCE - BACHELOR'S **ENTERTAINMENT INDUSTRY - BACHELOR OF SCIENCE**

PRODUCTION MACHINE OCCUPATIONS

MACHINE TOOL OPERATOR - 1 YR CERTIFICATE PRECISION MANUFACTURING & MACHINE TECHNOLOGY

SERVICE OCCUPATIONS

BACHELOR OF SCIENCE IN ATHLETIC TRAINING

BASIC LAW ENFORCEMENT TRAINING

CRIMINAL JUSTICE-LAW ENFORCEMENT

CULINARY ARTS (CHEF & RELATED OCCUPATIONS)

-ASSOCIATE DEGREE

HOSPITALITY & TOURISM - HOTEL & REST MGMT - ASSOCIATE

HOSPITALITY & TOURISM MGMT - ASSOCIATE -TRAVEL & TOURISM

TRUCK DRIVING

CDL TRAINING

TRUCK DRIVER

TRUCK DRIVER - EVENING PROGRAM

TRUCK DRIVER D.O.T. REFRESHER

WEI DING OCCUPATIONS

SHORT TERM WELDING TRAINING

WELDER (GENERAL) EVENING

WELDING - SHORT TERM - CERTIFICATE

WELDING & CUTTING

WELDING, BRAZING, AND SOLDERING

Core and Intensive Services by Service Provider

DELTA WIA

Service Center	Core	Intensive
Batesville WIN Job Center	336	299
Bolivar County CCA	0	637
Central Mississippi, Inc	0	561
Clarksdale WIN Job Center	1,093	328
Cleveland WIN Job Center	706	1,550
Coahoma Community College	0	443
Greenville WIN Job Center	1,149	914
Greenwood WIN Job Center	801	421
Indianola WIN Job Center	56	205
Lexington WIN Job Center	231	178
Mid State Opportunity Inc	1	420
South Delta PDD	0	2
South Panola School District	0	128
Sunflower Humphreys County Progress	0	840
WWISCCA	0	695
DELTA TOTAL	4,373	7,621

SOUTHCENTRAL MISSISSIPPI WORKS WIA

Service Center	Core	Intensive
Brookhaven WIN Job Center	160	496
Central MS PDD	105	1
DREAM Inc	0	20
Jackson WIN Job Center	216	361
Madison County WIN Job Center	2	73
McComb WIN Job Center	122	237
Natchez WIN Job Center	25	317
One Hundred Black Men of Jackson	0	74
Pearl WIN Job Center	68	250
Vicksburg WIN Job Center	111	192
WWISCCA	0	23
SOUTH CENTRAL MS WORKS TOTAL	809	2,044

MISSISSIPPI PARTNERSHIP WIA

Service Center	Core	Intensive
Amory WIN Job Center	356	403
Corinth WIN Job Center	596	551
DeSoto County WIN Job Center	369	229
East Mississippi Community College	0	598
Educational and Training Institute - (MP)	0	231
Golden Triangle Planning and Development District	0	805
Golden Triangle WIN Job Center	694	600
Grenada WIN Job Center	865	117
Houston WIN Job Center	86	48
Itawamba Community College	1	772
luka WIN Job Center	119	133
Louisville WIN Job Center	55	59
New Albany WIN Job Center	27	41
North Central Planning and Development District	0	576
Northeast Mississippi Community College	0	908
Northwest Mississippi Community College	0	597
Oxford WIN Job Center	352	494
Pontotoc WIN Job Center	198	232
Senatobia WIN Job Center	263	81
Tupelo WIN Job Center	623	619
MISSISSIPPI PARTNERSHIP TOTAL	4,604	8,094

TWIN DISTRICTS WIA

Service Center	Core	Intensive
Biloxi WIN Job Center	66	154
CARES of Mississippi	0	245
Carthage WIN Job Center	68	59
Climb CDC	0	163
Columbia WIN Job Center	139	183
Educational and Training Institute - (TD)	0	1,187
Forest WIN Job Center	57	382
Gulf Coast Community Action Agency	0	327
Gulfport WIN Job Center	261	561
Hattiesburg WIN Job Center	350	577
Laurel WIN Job Center	28	375
Meridian WIN Job Center	271	710
Meridian Public School District	0	275
Pascagoula WIN Job Center	262	545
Philadelphia WIN Job Center	1	0
Picayune WIN Job Center	331	458
Southern MS PDD	0	323
TWIN DISTRICTS TOTAL	1,834	6,524

NATIONAL EMERGENCY GRANT

Service Center	Core	Intensive
Amory WIN Job Center	0	1
Corinth WIN Job Center	1	4
DeSoto County WIN Job Center	15	8
Golden Triangle WIN Job Center	0	10
Louisville WIN Job Center	6	51
Oxford WIN Job Center	0	12
Pontotoc WIN Job Center	7	19
Senatobia WIN Job Center	128	116
Tupelo WIN Job Center	1	24
Batesville WIN Job Center	7	4
Clarksdale WIN Job Center	1,583	1,207
Cleveland WIN Job Center	3	9
Greenville WIN Job Center	8	8
Greenwood WIN Job Center	0	8
Indianola WIN Job Center	0	1
Lexington WIN Job Center	4	3

Natchez WIN Job Center	0	3
Vicksburg WIN Job Center	0	1
Forest WIN Job Center	0	27
Gulfport WIN Job Center	13	12
Meridian WIN Job Center	1	1
Pascagoula WIN Job Center	37	76
Picayune WIN Job Center	1	0
NATIONAL EMERGENCY GRANT TOTAL	1,815	1,605

MDES STATE OFFICE

Service Center	Core	Intensive
Jobs for MS Graduates	0	532
MDES State Office	0	6
MDES STATE OFFICE TOTAL	0	538

CORE AND INTENSIVE SERVICES

Adult College Completion

Adult Mentoring

Alternative Secondary

School Services

Assessment of the Participant's Skills

Basic Skills Assessment - Youth

Basic Skills Youth Goal

Bonding Assistance Information

Call for Information

Career Guidance

Career Planning

Case Management Contact

Citizenship and Leadership Services

Classroom Training - Youth

Counseling - Group

Counseling - Individual

Customized Training

Delta WIA Nursing Externship

Program(ONW)

Drop-Out Prevention Strategies

Educational Achievement - Youth

Employment Services - Youth

Enter Subsidized Employment

Entrepreneurial Training

Equal Opportunity Notification

Follow-up (Youth)

Follow-up Case

Management Services

Incentive

Individual Service Strategy Development - Youth

Initial Assessment

Instructional Skills Training - Youth

Incumbent Workers (Skill Upgrading/Retraining)

Internships and Work experience

Job Development Contacts

Job Fair Participant

Job Search Applicant Initiated

Job Search Job Finding Club

Job Search Out of Area or Relocation Assistance

Job Search Planning

Job Search Resource Center (WINGS or Job Central)

Job Search Resume Preparation Assistance

Job Search Skills Training

Job Search Specific Labor Market Assistance

Job Search Staff Initiated

Job Shadowing

MDA Program OJT for Feuer

Microsoft Software/Computer Skills Training/Local Office

Needs Based Supportive Service

Occupational Skills Training -Adult or Dislocated Worker

Occupational Skills Youth Goal

On-the-Job Training

Orientation

Other Assessments - Youth

Other Basic Skills Training (TAA & WIA Youth Programs Only)

Other Occupational Skills Training

Other Placement Services - Youth

PC Keyboard Test

Pearl River Community College

Basic Manufacturing

Pre-employment Service(s)

Referral to Local Training

Referral to Supportive Service

Referral to Supportive Service (Educational)

Referral to Supportive Service (Federal Agency)

Referral to Supportive Service (WIA Instit)

Referral to Supportive Service Education

Referral to WIA On-the-job Training

Referral to WIA Training

Referred to GED

Referred to Pre-Employment Training

Reportable Service (Prior to Placement)

Skill Upgrading and Retraining

Specialized Assessment

Study Skills Training

Summer Employment

Supportive Service

TABE Post-Test

TABE Pre-Test

Transportation

Tutoring

Vocational Guidance

WIA ITA Orientation

WIA OJT Readiness

Work Ethics Training - Youth

Work Experience - Paid

Work Experience - Youth

Work Readiness

Work Readiness Assessment - Youth

Work Readiness Skills Youth Goal

WorkKeys Post-Test

WorkKeys Pre-Test

Youth (Follow-up) - Adult Mentoring

Youth - (follow-up) Career Guidance

Youth - (follow-up) Career/ Job Development

Youth - (follow-up) Work **Ethics Training**

Youth - (follow-up) Individual Service Strategy Development

Youth GED



MISSISSIPPI DEPARTMENT of EMPLOYMENT SECURITY

Helping Mississippians Get Jobs

888-844-3577 | mdes.ms.gov

An equal opportunity employer and program, MDES has auxiliary aids and services available upon request to those with disabilities.

Those needing TTY assistance may call 800-582-2233.

Funded by the U.S. Department of Labor through the Mississippi Department of Employment Security.